

Please write clearly in	block capitals.		
Centre number		Candidate number	
Surname			
Forename(s)			
Candidate signature			

A-level PHYSICS

Paper 2

Friday 8 June 2018

Morning

Time allowed: 2 hours

Materials

For this paper you must have:

- a pencil and a ruler
- · a scientific calculator
- a Data and Formulae Booklet.

Instructions

- Use black ink or black ball-point pen.
- Fill in the boxes at the top of this page.
- Answer all questions.
- You must answer the questions in the spaces provided. Do not write outside the box around each page or on blank pages.
- Do all rough work in this book. Cross through any work you do not want to be marked.
- Show all your working.

Information

- The marks for questions are shown in brackets.
- The maximum mark for this paper is 85.
- You are expected to use a scientific calculator where appropriate.
- A Data and Formulae Booklet is provided as a loose insert.

For Examiner's Use		
Question	Mark	
1		
2		
3		
4		
5		
6		
7		
8–32		
TOTAL		

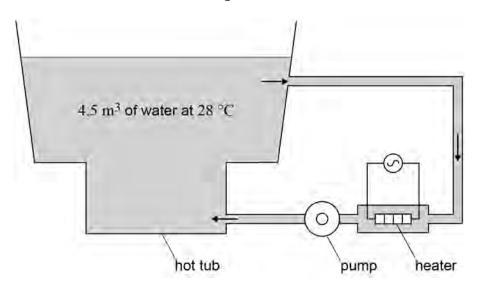
Section A

Answer all questions in this section.

0 1.1	Explain what is meant by specific latent heat of fusion.	[2 marks]

0 1 Figure 1 shows how the temperature of the water is maintained in a hot tub.

Figure 1



The hot tub system has a volume of $4.5~\mathrm{m^3}$ and is filled with water at a temperature of $28~^\circ\mathrm{C}$

The heater transfers thermal energy to the water at a rate of $2.7~\mathrm{kW}$ while a pump circulates the water.

Assume that no heat is transferred to the surroundings.

Do not write
outside the
box

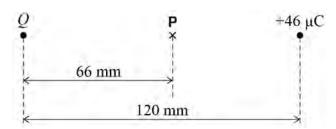
	Calculate the rise in water temperature that the heater could produce in 1.0	hour.	b
	density of water = 1000 kg m^{-3} specific heat capacity of water = $4200 \text{ J kg}^{-1} \text{ K}^{-1}$	[3 marks]	
	temperature rise =	K	
0 1.3	The pump can circulate the water at different speeds. When working at higher speeds the rise in temperature is greater.		
	Explain why. Again assume that no heat is transferred to the surroundings.	[2 marks]	
			7
	Turn over for the next question		



0 2.1	Define the electric field strength at a point in an electric field.	[2 marks]

0 2 • **2** Figure 2 shows a point charge of $+46~\mu C$ placed 120~mm from a point charge Q.

Figure 2



Position ${\bf P}$ is on the line joining the charges at a distance 66 mm from charge Q. The resultant electric field strength at position ${\bf P}$ is zero.

Calculate the charge Q.

[3 marks]

Q = C



	5	
0 2.3	Explain, without calculation, whether net work must be done in moving a proinfinity to position P in Figure 2 .	oton from [2 marks]
	Question 2 continues on the next page	

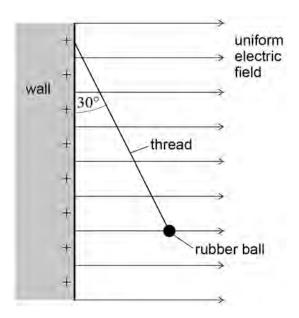


0 2 . 4

A small rubber ball coated with a conducting paint carries a positive charge. The ball is suspended in equilibrium from a vertical wall by an uncharged non-conducting thread of negligible mass. The wall is positively charged and produces a horizontal uniform electric field perpendicular to the wall along the whole of its length.

Figure 3 shows that the thread makes an angle of 30° to the wall.

Figure 3



The thread breaks.

Explain the motion of the ball.	[2 marks]

9

Do not write
outside the
box

0 3.1	State what is meant by a capacitance of $370~\mu F$
	[2 marks]
0 3.2	The charging of a $370~\mu F$ capacitor is investigated using the circuit shown in Figure 4 . Both meters in the circuit are ideal.
	Figure 4
	R switch
ý	9.8 V 370 μF
	(A)
	The power supply of emf $9.8\mathrm{V}$ has a negligible internal resistance. The capacitor is initially uncharged. When the switch is closed at time $t=0$ charge begins to flow through resistor R. The time constant of the charging circuit is $1.0\mathrm{s}$
	Calculate the resistance of R.

[1 mark]

resistance of $R = \Omega$

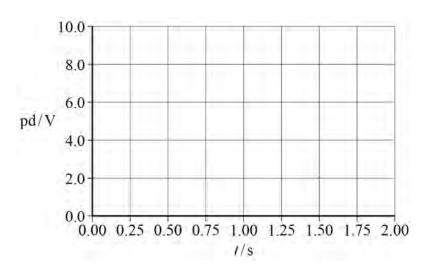
Question 3 continues on the next page



0 3 - **3** Identify, with the symbol X on **Figure 5**, the potential difference (pd) across the capacitor when the switch has been closed for 2.0 s Sketch the graph that shows how the pd varies from t = 0 to t = 2.0 s

[2 marks]

Figure 5



0 3 . 4 Calculate the time taken for the charging current to fall to half its initial value.

[1 mark]

time =

outs	oot write iide the box
time =s	<u> </u>
Turn over for the next question	
Turn over for the next question	



Do not write outside the box

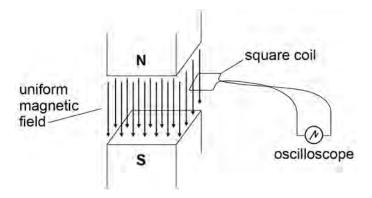
0 4.1	State Lenz's law. [1 mark]
0 4.2	Lenz's law can be demonstrated using a bar magnet and a coil of wire connected to a sensitive ammeter as shown in Figure 6 . Figure 6
	The bar magnet is moved towards the coil and is then brought to a halt. State how the reading on the ammeter changes during this process. [1 mark]
0 4.3	During the demonstration an induced current is detected by the ammeter. The induced current is in the direction E to F . Explain how this demonstrates Lenz's law. [2 marks]



0 4 . 4

Figure 7 shows an arrangement for investigating induced emf.

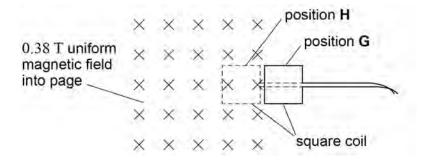
Figure 7



As shown, the uniform vertical magnetic field is confined to the gap between the poles of the magnet. The plane of the square coil is horizontal and is made of conducting wire. The coil consists of a single turn and is attached by flexible wire to an oscilloscope.

The oscilloscope gives a reading of $2.9 \times 10^{-4}~V$ when the coil is moved at uniform speed from position **G** outside the field to position **H** inside the field, as shown in **Figure 8**.

Figure 8



Length of side of square coil = 32 mm

Magnetic flux density of uniform magnetic field = 0.38 T

Calculate the time taken to move the coil from position **G** to position **H**.

[2 marks]

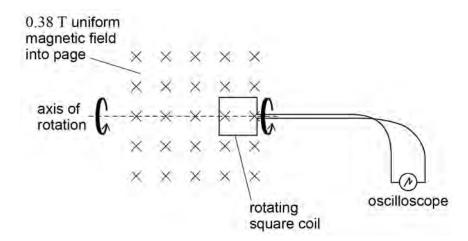
Question 4 continues on the next page



0 4 . 5

The square coil is rotated through 360° at a constant angular speed about the horizontal axis shown in **Figure 9**.

Figure 9



Calculate the angular speed of the coil when the maximum reading on the oscilloscope is $5.1\ mV$

[2 marks]

angular speed =	rad s ⁻¹
-----------------	---------------------

8

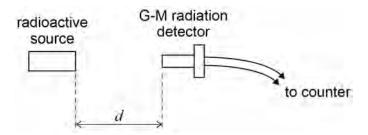
0 5 . 1	Suggest, with a reason, which type of radiation is likely to be the most appropriate for the sterilisation of metallic surgical instruments. [1 mark]	Do not w outside t box
0 5.2	Explain why the public need not worry that irradiated surgical instruments become radioactive once sterilised. [1 mark]	
	Question 5 continues on the next page	



0 5 . 3

A student detects the counts from a radioactive source using a G-M radiation detector as shown in **Figure 10**.

Figure 10



The student measures the count rate for three different distances d. **Table 1** shows the count rate, in counts per minute, corrected for background for each of these distances.

Table 1

d/m	Corrected count rate / counts per minute		
0.20	9013		
0.50	1395		
1.00	242		

Explain, with the aid of suitable calculations, why the data in **Table 1** are **not** consistent with an inverse-square law. You may use the blank columns for your working.

[2 marks]



0 5.4	State two possible reasons why the results do not follow the expected inverse-square law.	Do not wri outside th box
	[2 marks]	
	Reason 1	
	Reason 2	<u></u>

Turn over for the next question

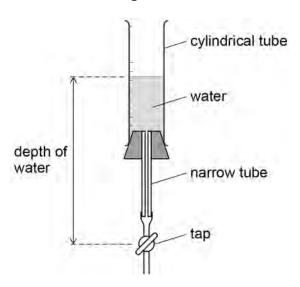


Do not write outside the box

0 6

Figure 11 shows how radioactive decay of one nuclide can be modelled by draining water through a tap from a cylindrical tube.

Figure 11

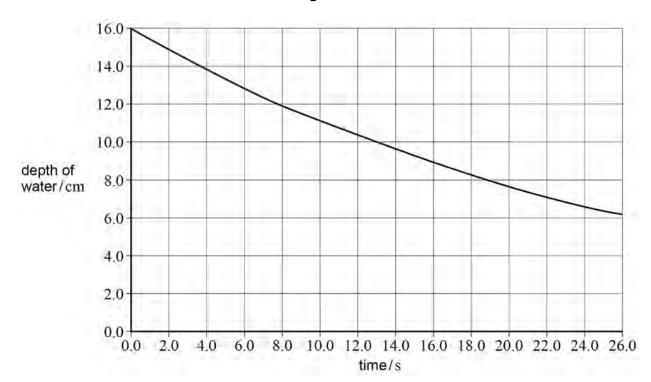


The water flow-rate is proportional to the pressure of the water. The pressure of the water is proportional to the depth of the water. Therefore the rate at which the depth decreases is proportional to the depth of the water.

Before the tap is opened the depth is 16.0 cm

The tap is opened and the depth is measured at regular intervals. These data are plotted on the graph in **Figure 12**.

Figure 12





0 6.1	Determine the predicted depth of water when the time is 57 s [1 mark]
0 6 . 2	depth = cm Suggest how the apparatus in Figure 11 may be changed to represent a radioactive
0 0 . 2	sample of the same nuclide with a greater number of nuclei. [1 mark]
0 6.3	Suggest how the apparatus in Figure 11 may be changed to represent a radioactive sample of a nuclide with a smaller decay constant. [1 mark]
0 6.4	The age of the Moon has been estimated from rock samples containing rubidium (Rb) and strontium (Sr), brought back from Moon landings. $^{87}_{37} Rb \text{ decays to } ^{87}_{38} Sr \text{ with a radioactive decay constant of } 1.42 \times 10^{-11} \text{ year}^{-1}$ Calculate, in years, the half-life of $^{87}_{37} Rb$. [1 mark]
	half-life = years
	Question 6 continues on the next page



	18		
0 6.5	A sample of Moon rock contains $1.23~\mathrm{mg}$ of $^{87}_{37}\mathrm{Rb}$.		Do not write outside the box
	Calculate the mass, in $g,$ of $^{87}_{37}Rb$ that the rock sample contained when formed 4.47×10^9 years ago.	it was	
	Give your answer to an appropriate number of significant figures.	[3 marks]	
	mass =	g	
0 6.6	Calculate the activity of a sample of $^{87}_{37}\mathrm{Rb}$ of mass 1.23 mg		
	Give an appropriate unit for your answer.	[3 marks]	
	activity = u	nit	10



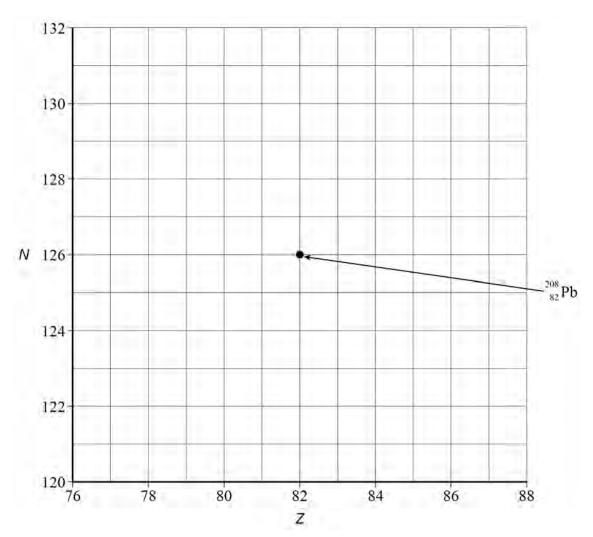
0 7

A nucleus of polonium Po may decay to the stable isotope of lead $^{208}_{82}Pb$ through a chain of emissions following the sequence α $\beta^ \beta^ \alpha.$

Do not write outside the box

Figure 13 shows the position of the isotope $^{208}_{82}$ Pb on a grid of neutron number *N* against proton number *Z*.

Figure 13



0 7 . 1 Draw **four** arrows on **Figure 13** to show the sequence of changes to N and Z that occur as the polonium nucleus is transformed into $^{208}_{82}$ Pb.

[2 marks]

Question 7 continues on the next page



0 7 . 2 A nucleus of the stable isotope $^{208}_{82}$ Pb has more neutrons than protons.	
	Explain why there is this imbalance between proton and neutron numbers by referring to the forces that operate within the nucleus. Your explanation should include the range of the forces and which particles are affected by the forces. [4 marks]
	[4 marks]
	205
0 7 3	Many, but not all, isotopes of lead are stable. For example, $^{205}_{82}$ Pb decays by electron capture to become an isotope of thallium, Tl.
	Write the equation to represent this decay, including the isotope of thallium produced. [1 mark]



0 7.4	The thallium nucleus is formed in an excited state. Electromagnetic radiation is emitted from the thallium atom following its formation.	Do not write outside the box
	Explain the origin and location of two sources of this radiation. [2 marks]	
	Source 1	
	Source 2	
0 7.5	Other nuclides also emit electromagnetic radiation.	
	Explain why the metastable form of the isotope of technetium $^{99}_{43}{\rm Tc}$ is a radioactive source suitable for use in medical diagnosis. [2 marks]	
		11

END OF SECTION A



Section B

Each of Questions 08 to 32 is followed by four responses, A, B, C and D.

For each question select the best response.

Only **one** answer per question is allowed.

For each answer completely fill in the circle alongside the appropriate answer.

CORRECT METHOD



WRONG METHODS



If you want to change your answer you must cross out your original answer as shown.



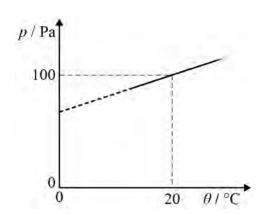
If you wish to return to an answer previously crossed out, ring the answer you now wish to select as shown.

You may do your working in the blank space around each question but this will not be marked. Do not use additional sheets for this working.

0 8 The graph shows the variation of pressure p with temperature θ for a fixed mass of an ideal gas at constant volume.

What is the gradient of the graph?

[1 mark]



Α 0.341

0.395 В

2.93 C

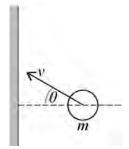
D 5.00



0 9	Two flasks ${\bf X}$ and ${\bf Y}$ are filled with an ideal gas and are connected by a tube of negligible volume compared to that of the flasks. The volume of ${\bf X}$ is twice the volume of ${\bf Y}$. ${\bf X}$ is held at a temperature of $150~{\rm K}$ and ${\bf Y}$ is held at a temperature of $300~{\rm K}$			
	Wha	t is the ratio mass of gas in X mass of gas in Y	[1 m	nark]
	Α	0.125	0	
	В	0.25	0	
	С	4	0	
	D	8	0	
1 0		average mass of an air molecule is $4.8 \times 10^{-26}~kg$ t is the mean square speed of an air molecule at $750~K$?	[1 m	nark]
	Α	$3.3 \times 10^5 \text{ m}^2 \text{ s}^{-2}$	0	
	В	$4.3 \times 10^5 \text{ m}^2 \text{ s}^{-2}$		
	С	$6.5 \times 10^5 \text{ m}^2 \text{ s}^{-2}$	0	
	D	$8.7 \times 10^5 \text{ m}^2 \text{ s}^{-2}$	0	
1 1		nsparent illuminated box contains small smoke particles and air. smoke particles are observed to move randomly when viewed thro	ugh a microsco	pe.
	Wha	t is the cause of this observation of Brownian motion?	[1 m	nark]
	Α	Smoke particles gaining kinetic energy by the absorption of light	0	
	В	Collisions between smoke particles and air molecules	0	
	С	Smoke particles moving in convection currents caused by the air being heated by the light	0	
	D	The smoke particles moving randomly due to their temperature	0	

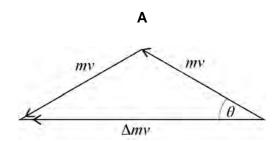


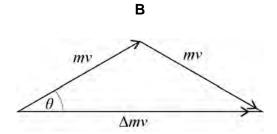
1 2 The diagram shows a gas particle about to collide elastically with a wall.



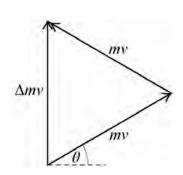
Which diagram shows the correct change in momentum Δmv that occurs during the collision?

[1 mark]





 Δmv



D

- A
- В
- C
- **D**

box

1 3 The distance between the Sun and the Earth is 1.5×10^{11} m

What is the gravitational force exerted on the Sun by the Earth?

[1 mark]

A $3.5 \times 10^{22} \text{ N}$

0

B $1.7 \times 10^{26} \text{ N}$

0

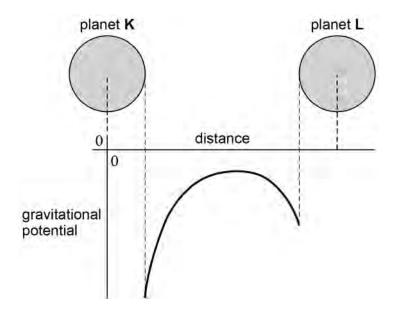
C $5.3 \times 10^{33} \text{ N}$

0

D $8.9 \times 10^{50} \text{ N}$

0

The graph shows how the gravitational potential varies with distance between two planets, **K** and **L**, that have the same radius.



Which statement is correct?

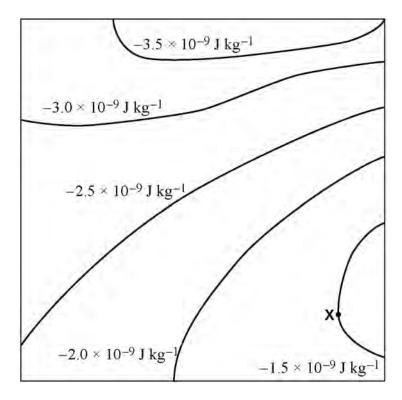
[1 mark]

A The mass of L is greater than the mass of K.

- 0
- **B** The gravitational field strength at the surface of **L** is greater than that at the surface of **K**.
- 0
- C The escape velocity from planet **L** is greater than that from planet **K**.
- 0
- **D** More work must be done to move a mass of 1 kg from the surface of **K** to a distant point, than 1 kg from the surface of **L**.
- 0



1 5 The diagram shows equipotential lines near a group of asteroids.



Which arrow shows the direction of the gravitational field at X?

[1 mark]

A ↑

0

в ↓

0

c ←

0

 $D \rightarrow$

0

Do not write
outside the
box

1	6	Planet N has a gravitational potential $-V$ at its surface. Planet M has double the density
		and double the radius of planet N. Both planets are spherical and have uniform density

What is the gravitational potential at the surface of planet \mathbf{M} ?

[1 mark]

A
$$-16V$$

0

0

$$\mathsf{C}$$
 $-4V$

0

D
$$-0.2V$$



What is the total change in gravitational potential energy of the spacecraft?

[1 mark]

A
$$-6.76 \times 10^{14} \text{ J}$$

0

B
$$-3.38 \times 10^{14} \text{ J}$$

C
$$3.38 \times 10^{14} \text{ J}$$

D
$$6.76 \times 10^{14} \text{ J}$$

0

Turn over for the next question

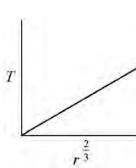




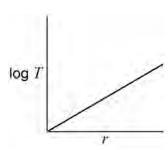
1 8 Which graph shows the relationship between the time period T and the orbital radius r of a planet in orbit around the Sun?

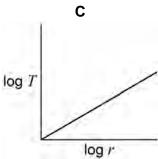
[1 mark]

Α

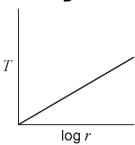


В





D



- Α 0
- В
- C 0
- D 0

What is the mean density of the Earth?

[1 mark]

 $\mathbf{A} \qquad \frac{3g}{4\pi RG}$

0

 $\mathbf{B} \qquad \frac{3RG}{4\pi g}$

0

 $\mathbf{C} \qquad \frac{3G}{4\pi Rg}$

0

 $D \qquad \frac{3Rg}{4\pi G}$

0

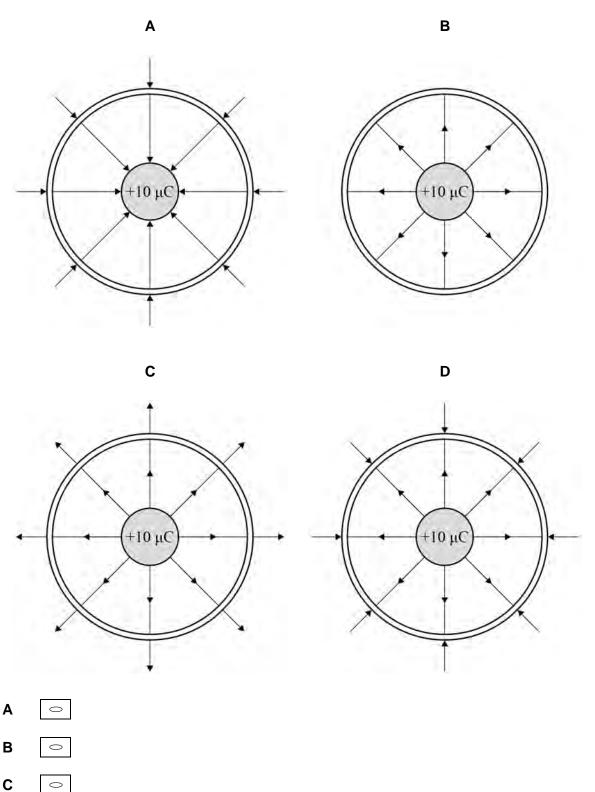
Turn over for the next question



2 0 A conducting sphere holding a charge of $+10~\mu C$ is placed centrally inside a second uncharged conducting sphere.

Which diagram shows the electric field lines for the system?

[1 mark]



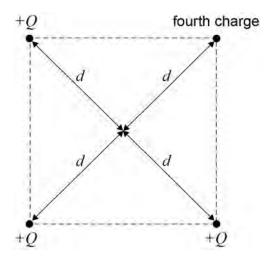
D

0

		31					
2 1	A charged spherical conductor has a radius r . An electric field of strength E exists at the surface due to the charge.						
	Wha	t is the potential of the spherical conductor?	[1 mark]				
	Α	r^2E	0				
	В	$r E^2$	0				
	С	$\frac{E}{r}$	0				
	D	rE	0				
Turn over for the next question							



2 2 Four positive charges are fixed at the corners of a square as shown.



The total potential at the centre of the square, a distance d from each charge, is $\frac{5Q}{4\pi\varepsilon_{\rm o}d}$

What is the magnitude of the fourth charge?

[1 mark]

$$\mathbf{A} \qquad -\frac{7Q}{4}$$

0

$$\mathbf{B}$$
 Q

0

c
$$\sqrt{2}Q$$

0

D
$$2Q$$

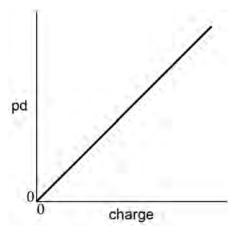
0

2 3	An air-filled parallel-plate capacitor is charged from a source of emf. The electric field has a strength $\it E$ between the plates. The capacitor is disconnected from the source of emf and the separation between the isolated plates is doubled.					
	Wha	t is the final electric field between the plates?	[1 mark]			
	Α	2E	0			
	\mathbf{B} E					
	С	$\frac{E}{2}$	0			
	D	$\frac{E}{4}$	0			
2 4	A parallel-plate capacitor has square plates of length l separated by distance d and is filled with a dielectric.					
	A second capacitor has square plates of length $2l$ separated by distance $2d$ and has air as its dielectric.					
	Both	capacitors have the same capacitance.				
	Wha	it is the relative permittivity of the dielectric in the first capacitor?	[1 mark]			
	Α	$\frac{1}{2}$	0			
	В	1	0			
	С	2	0			
	D	8	0			
		Turn over for the next question				



2 5

The graph shows the variation of potential difference (pd) with charge for a capacitor while it is charging.



Which statement can be deduced from the graph?

[1 mark]

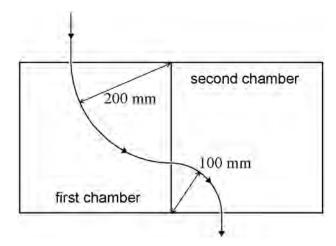
A The charging current is constant.

- _____
- B The energy stored in the capacitor increases uniformly with time.
 - ____

C The capacitance of the capacitor is constant.

- 0
- **D** The power supply used to charge the capacitor had a constant terminal pd.
- 0

Different magnetic fields are present in the two chambers shown. A particle enters the first chamber at a velocity of $80~\mathrm{m~s}^{-1}$ and is deflected into a circular path of radius $200~\mathrm{mm}$ In the second chamber it follows a circular path of radius $100~\mathrm{mm}$



The particle leaves the second chamber at a speed of

[1 mark]

A 20 m s^{-1}

0

B 40 m s^{-1}

 ${
m C} = 80 \; {
m m \; s}^{-1}$

|--|

D 160 m s^{-1}

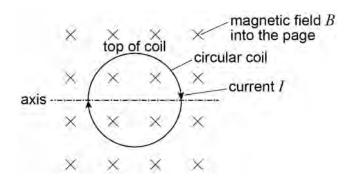


Turn over for the next question



Do not v	vrite				
outside the					
box					

2 7 The diagram shows a clockwise current *I* in a circular coil placed in a uniform magnetic field *B* with the plane of the coil perpendicular to the magnetic field.



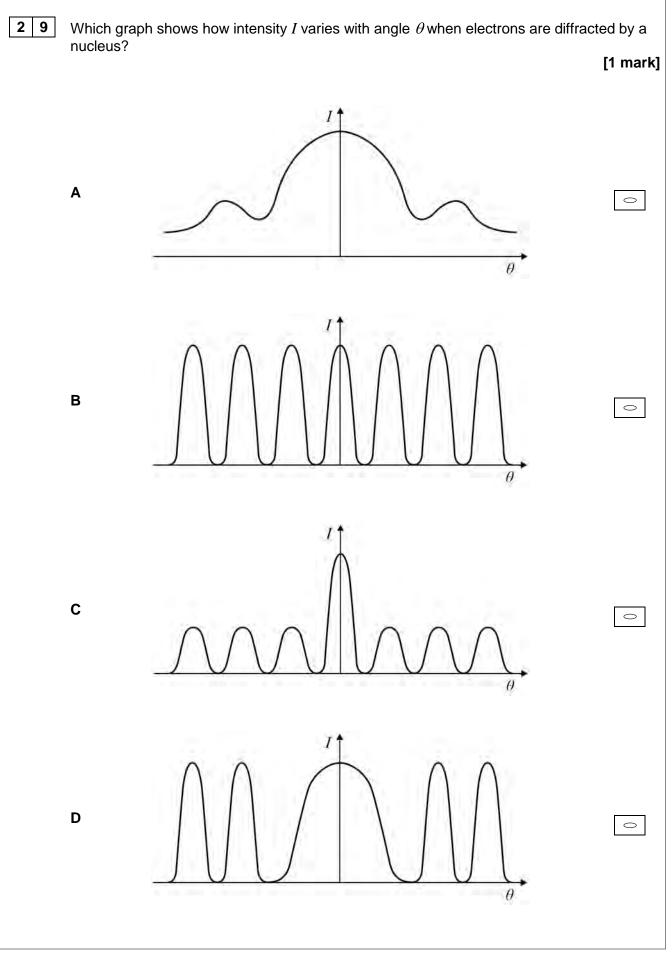
What is the effect on the coil of the interaction between the current and the magnetic field? [1 mark]

- A It rotates about the axis with the top moving out of the page.
- **B** It rotates about the axis with the top moving into the page.
- C It causes an increase in the diameter of the coil.
- **D** It causes a decrease in the diameter of the coil.
- A transformer has an efficiency of 80%It has 7000 turns on its primary coil and 175 turns on its secondary coil. When the primary of the transformer is connected to a 240 V ac supply, the secondary current is 8.0 A

What are the primary current and secondary voltage?

[1 mark]

	Primary current / mA	Secondary voltage / V	
Α	250	6.0	0
В	160	6.0	0
С	250	9600	0
D	160	9600	0




Turn over ▶



What is the radius of a ${}^{12}_{6}$ C nucleus? A 1.10×10^{-18} m B 3.91×10^{-16} m C 2.86×10^{-15} m D 3.12×10^{-15} m D During a single fission event of uranium-235 in a nuclear reactor the total mas 0.23 u. The reactor is 25% efficient.	[1 mark]			
B 3.91×10^{-16} m				
C 2.86×10^{-15} m				
D 3.12×10^{-15} m During a single fission event of uranium-235 in a nuclear reactor the total mas				
3 1 During a single fission event of uranium-235 in a nuclear reactor the total mas				
2 aming a single healest event of aramam 255 in a nacioal reactor the total mac				
0.23 u. The reactor is 25% efficient.				
How many events per second are required to generate 900 MW of power?	[1 mark]			
A 1.1×10^{14}				
B 6.6×10^{18}				
C 1.1×10^{20}				
D 4.4×10^{20}				
3 2 Which of the following substances can be used as a moderator in a nuclear re	actor? [1 mark]			
A Boron				
B Concrete				
C Uranium-238				
D Water				

END OF QUESTIONS







box

There are no questions printed on this page DO NOT WRITE ON THIS PAGE ANSWER IN THE SPACES PROVIDED Copyright information For confidentiality purposes, from the November 2015 examination series, acknowledgements of third party copyright material will be published in a

separate booklet rather than including them on the examination paper or support materials. This booklet is published after each examination series and is available for free download from www.aqa.org.uk after the live examination series.

Permission to reproduce all copyright material has been applied for. In some cases, efforts to contact copyright-holders may have been unsuccessful and AQA will be happy to rectify any omissions of acknowledgements. If you have any queries please contact the Copyright Team, AQA, Stag Hill House, Guildford, GU2 7XJ.

Copyright © 2018 AQA and its licensors. All rights reserved.

