

Surname	
Other Names	
Centre Number	
Candidate Number	
Candidate Signature	

# AS CHEMISTRY

**Paper 2: Organic and Physical Chemistry** 

7404/2

Friday 9 June 2017 Afternoon

Time allowed: 1 hour 30 minutes

## For this paper you must have:

- the Periodic Table/Data Sheet, provided as an insert (enclosed)
- a ruler with millimetre measurements
- a calculator, which you are expected to use where appropriate.

At the top of the page, write your surname and other names, your centre number, your candidate number and add your signature.



# **BLANK PAGE**



#### **INSTRUCTIONS**

- Use black ink or black ball-point pen.
- Answer ALL questions.
- You must answer the questions in the spaces provided. Do not write on blank pages.
- All working must be shown.
- Do all rough work in this book. Cross through any work you do not want to be marked.

#### **INFORMATION**

- The marks for questions are shown in brackets.
- The maximum mark for this paper is 80.

## **ADVICE**

 You are advised to spend about 65 minutes on Section A and 25 minutes on Section B.

## DO NOT TURN OVER UNTIL TOLD TO DO SO

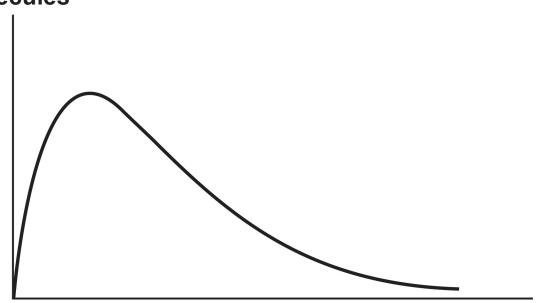


### **SECTION A**

Answer ALL questions in this section.

FIGURE 1 shows the Maxwell-Boltzmann distribution of molecular energies in a sample of gas at a fixed temperature.

FIGURE 1 Number of molecules



- 0 1 . 1 Label the horizontal axis in FIGURE 1. [1 mark]
- 0 1.2 On FIGURE 1, sketch a distribution of molecular energies for this sample of gas at a higher temperature. [2 marks]



0 1.3	This gas decomposes on heating.	
	Explain why an increase in temperature increases the rate at which this gas decomposes. [2 marks]	
		5



0 2

An experiment was carried out to determine the relative molecular mass ( $M_r$ ) of a volatile hydrocarbon X that is a liquid at room temperature.

A known mass of X was vaporised at a known temperature and pressure and the volume of the gas produced was measured in a gas syringe.

Data from this experiment are shown in TABLE 1.

TABLE 1

Mass of X	194 mg
Temperature	373 K
Pressure	102 kPa
Volume	72 cm <sup>3</sup>



Λ	2	4	Calcul	ata tha	rolativo	molecular	macc	of V
U	2	. 1	Calcul	ate tne	e relative	moiecular	mass	OT X.

Show your working.

Give your answer to the appropriate number of significant figures.

The gas constant,  $R = 8.31 \text{ J K}^{-1} \text{ mol}^{-1}$  [5 marks]

Relative molecular mass \_\_\_\_\_



02.2	Analysis of a different hydrocarbon Y shows that it contains 83.7% by mass of carbon.	
	Calculate the empirical formula of Y.	
	Use this empirical formula and the relative molecular mass of Y ( $M_r$ = 86.0) to calculate the molecular formula of Y. [4 marks]	
	Empirical formula	
	Molecular formula	9



**BLANK PAGE** 



0 3 . 1	Compounds A, B and C all have the molecular formula $\mathrm{C}_5\mathrm{H}_{10}$
	A and B decolourise bromine water but C does not.
	B exists as two stereoisomers but A does NOT show stereoisomerism.
	Use this information to deduce a possible structure for each of compounds A, B and C and explain your deductions.
	State the meaning of the term stereoisomers and explain how they arise in compound B. [6 marks]



_
_
_
-
_
_
 _
_
_
_
_
_
-
_
<b>-</b>
6



0 4	When alkanes are burned in an excess of oxygen they produce carbon dioxide and water.
04.1	Write an equation for the complete combustion of propane in oxygen. [1 mark]



0 4. 2 An expression can be derived using bond enthalpy data to estimate the enthalpy of combustion ( $\Delta_c H$ ) of an alkane.

For an alkane with n carbon atoms:  $\Delta_{c}H = -(496n + 202) \text{ kJ mol}^{-1}$ 

The enthalpy of combustion of an alkane was calculated to be -6650 kJ mol<sup>-1</sup> using this expression.

Deduce the molecular formula of this alkane. Show your working. [2 marks]

Molecular formula of alkane



# **BLANK PAGE**



0 4 . 3	Suggest ONE reason, other than the use of mean bond enthalpies, why a value for the enthalpy of combustion of a liquid alkane is different from the value obtained using the expression in Question 4.2 [1 mark]



0 4 4 4 Values of the enthalpy change for combustion of 1 g of some alkanes are shown in TABLE 2.

**TABLE 2** 

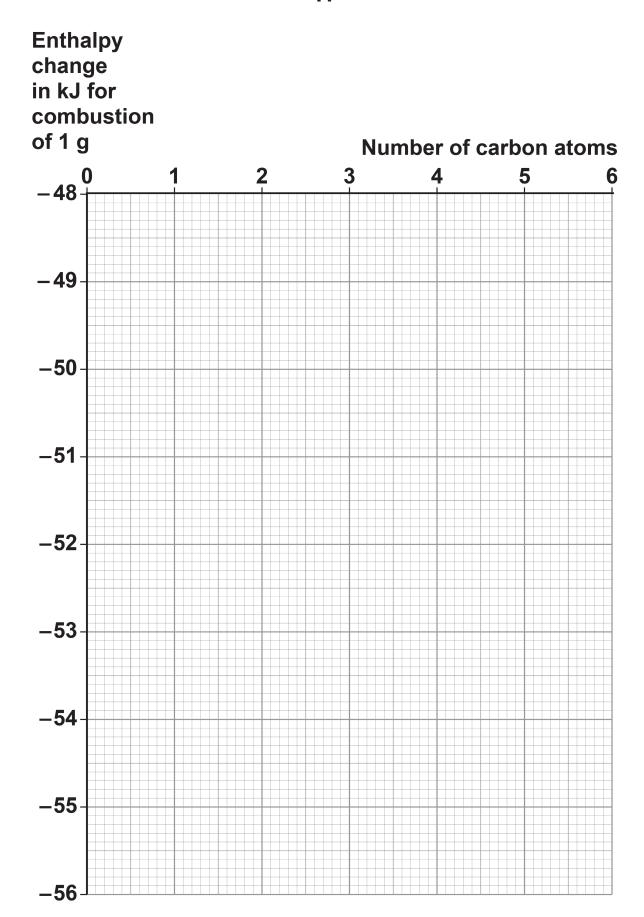
	Enthalpy change in kJ for combustion of 1 g
methane	<b>-55.6</b>
ethane	-52.0
propane	
butane	-49.6
pentane	-48.7

Plot the enthalpy change for the combustion of 1 g against the number of carbon atoms in the alkanes in TABLE 2.

Draw a best fit line and use this to estimate the enthalpy change for combustion of 1 g of propane.

Write your answer in TABLE 2. [3 marks]







0 4.5	Isooctane (2,2,4-trimethylpentane) is an
	important component of petrol used in cars.

When isooctane is burned, the enthalpy change is  $-47.8 \text{ kJ g}^{-1}$ 

Isooctane is a liquid at room temperature with a density of 0.692 g cm<sup>-3</sup>

Calculate the heat energy released, in kJ, when 1.00 dm<sup>3</sup> of isooctane burns in excess oxygen.

Give your answer to the appropriate number of significant figures. [2 marks]

Heat energy released \_\_\_\_\_kJ



Ethanedioic acid (H<sub>2</sub>C<sub>2</sub>O<sub>4</sub>) is a diprotic acid. Beekeepers use a solution of this acid as a pesticide.

A student carried out a titration with sodium hydroxide solution to determine the mass of the acid in the solution. The student repeated the titration until concordant titres were obtained.

 $H_2C_2O_4(aq) + 2NaOH(aq) \longrightarrow Na_2C_2O_4(aq) + 2H_2O(I)$ 

The student found that 25.0 cm<sup>3</sup> of the ethanedioic acid solution reacted completely with 25.30 cm<sup>3</sup> of 0.500 mol dm<sup>-3</sup> sodium hydroxide solution.

Calculate the mass, in mg, of the acid in 25.0 cm<sup>3</sup> of this solution. [4 marks]

Mass of acid	mg



05.2	The student used a wash bottle containing deionised water when approaching the end-point to rinse the inside of the conical flask.	
	Explain why this improved the accuracy of the titration. [1 mark]	
0 5 . 3	Give the meaning of the term concordant titres. [1 mark]	
		6



21

2-Methylpropan-1-ol can be prepared by reacting 1-bromo-2-methylpropane with dilute aqueous sodium hydroxide.

0 6. 1 Name and outline the mechanism for this reaction. [3 marks]

Name of mechanism

**Mechanism** 



0 6 . 2	When 2.0 cm <sup>3</sup> of 1-bromo-2-methylpropane
	$(M_r = 136.9)$ were reacted with an excess of
	sodium hydroxide, 895 mg of
	2-methylpropan-1-ol ( $M_r = 74.0$ ) were obtained.

The density of 1-bromo-2-methylpropane is  $1.26~{\rm g~cm^{-3}}$ 

Calculate the percentage yield for this reaction. [3 marks]

Percentage yield \_\_\_\_\_



	23	
06.3	When 1-bromo-2-methylpropane reacts with hot, concentrated ethanolic potassium hydroxide rather than dilute aqueous sodium hydroxide, a different product is formed.	
	Name this organic product and name the mechanism for this reaction. [2 marks]	
	Name of organic product	
	Name of mechanism	8



- Alcohols undergo dehydration in the presence of concentrated phosphoric acid, via a carbocation intermediate, to form alkenes.
- 0 7.1 Complete the mechanism for the conversion of 2-methylcyclohexanol into 1-methylcyclohexene via carbocation D by drawing
  - the structure of the missing intermediate
  - all necessary curly arrows. [4 marks]



carbocation D



0 7.2 Draw the structure of a different cyclic alkene formed from carbocation D. [1 mark]



07.3	Carbocation D can undergo a type of reaction called a rearrangement to form carbocation E. In this reaction, a hydrogen atom and its bonding pair of electrons move from carbon a to carbon b as shown in FIGURE 2.
	FIGURE 2
	H <sub>3</sub> C H



0 7.4 As a result of the rearrangement in Question 7.3, a third alkene is formed in this reaction.

Draw the structure of this third alkene. [1 mark]



07.5	Cyclohexene is prepared by the dehydration of cyclohexanol using concentrated phosphoric acid as a catalyst. The structure of concentrated phosphoric acid is shown.  OH  OH  OH  OH
	Identify the factors that influence the boiling points of each of the compounds in this reaction mixture. State how and explain why cyclohexene can be separated from the reaction mixture. [6 marks]



14



- 0 8 This question is about the structures of some organic molecules.
- 0 8. 1 Draw the SKELETAL formula of 3-methylbutanal. [1 mark]



0 8.2 Draw the DISPLAYED formula of C<sub>5</sub>H<sub>11</sub>Br that is the major product of the reaction of 2-methylbut-2-ene with hydrogen bromide. [1 mark]



# **BLANK PAGE**



10 8 . 3 Thermal cracking of hydrocarbons produces molecules that are attacked by electrophiles because they have a region of high electron density.

Draw the structure of one of these molecules that contains four carbon atoms. [1 mark]

[Turn over]

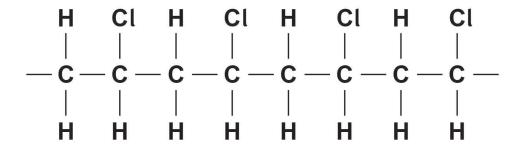


3

0 9

Chloroethene can be polymerised to form poly(chloroethene), commonly known as PVC. This polymer can be used to make pipes, window frames and electrical insulation. Plasticisers can be added to change the properties of PVC

A section of poly(chloroethene) is shown.



09.1	Chloroethene has a melting point of -154 °C All types of PVC melt at temperatures over 100 °C
	Explain why PVC melts at a higher temperature than chloroethene. [2 marks]



0 9. 2 This structure shows a molecule that has been used as a plasticiser in PVC.

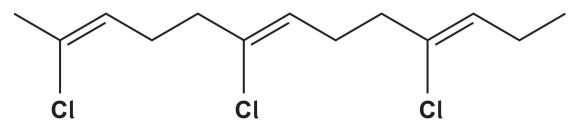
Deduce the number of hydrogen atoms in this molecule. [1 mark]



09.3	Use your understanding of the properties of PVC to explain whether you would expect to find a plasticiser in the PVC used to insulate electrical cables. [1 mark]



0 9.4 A section of the polymer poly(chloroprene), a synthetic rubber, is shown.



Draw the DISPLAYED formula for the repeating unit of poly(chloroprene). [1 mark]



5

## **SECTION B**

Answer ALL questions in this section.

Only ONE answer per question is allowed.

For each answer completely fill in the circle alongside the appropriate answer.

**CORRECT METHOD** 



WRONG METHODS









If you want to change your answer you must cross out your original answer as shown.



If you wish to return to an answer previously crossed out, ring the answer you now wish to select as shown.



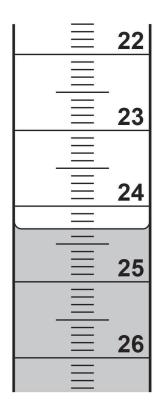
You may do your working in the blank space around each question but this will not be marked.

Do NOT use additional sheets for this working.





What is the burette reading for this transparent liquid? [1 mark]





0	В	24.30	cm <sup>3</sup>
---	---	-------	-----------------

$   \bigcirc   $ c :	25.70 cm <sup>3</sup>
----------------------	-----------------------





1 1	A volumetric flask was used to prepare
	250 cm <sup>3</sup> of a solution.

The solute was added from a plastic weighing container.

	Mass/g
Weighing container with solute	10.13
Weighing container after solute added to volumetric flask	4.48

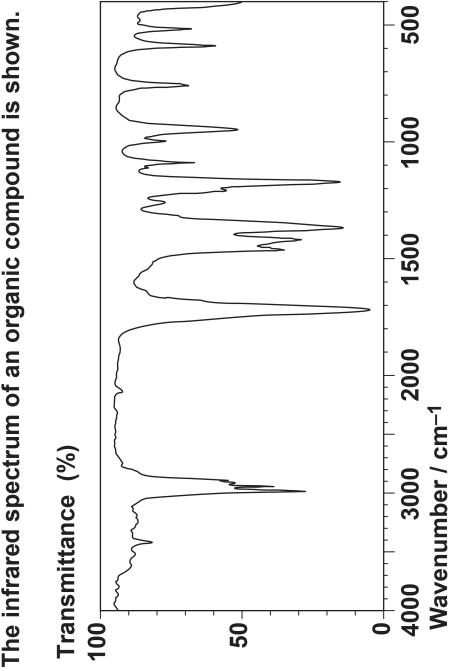
Each reading from the balance has an uncertainty of  $\pm 0.005$  g

What is the percentage uncertainty in the mass of the solute used? [1 mark]

0	A	0.09%
	В	0.11%
	С	0.18%
0	D	0.22%



The infrared spectrum of an organic compound is shown.





Which compound produces this spectrum? [1 mark]



A butanone



B ethanol



C pent-2-ene



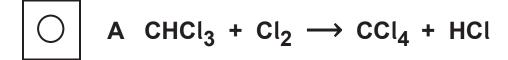
D propanoic acid



1 3	Which is the most likely bond angle around the oxygen atom in ethanol? [1 mark]		
	0	A	104.5°
	0	В	109.5°
	0	С	120°
	0	D	180°
1 4			mpound is a structural isomer of ne? [1 mark]
	$\bigcirc$	A	butane
	0	В	<i>E</i> -but-2-ene
	$\bigcirc$	С	cyclobutane
	0	D	methylbut-2-ene



Which equation is a propagation step in the conversion of trichloromethane into tetrachloromethane by reaction with chlorine in the presence of ultraviolet light? [1 mark]



$$\bigcirc \qquad \mathsf{C} \quad \mathsf{CHCl}_3 + \bullet \mathsf{Cl} \longrightarrow \mathsf{CCl}_4 + \bullet \mathsf{H}$$

Which compound has the fastest rate of reaction with potassium cyanide to form pentanenitrile? [1 mark]

0	В	1-chlorobutane
---	---	----------------



17	Which alcohol can be oxidised by acidified potassium dichromate(VI) but cannot be dehydrated by heating with concentrated sulfuric acid? [1 mark]		
		A	2,3-dimethylbutan-2-ol
	0	В	2,2-dimethylpropan-1-ol
	0	С	2-methylpropan-2-ol
		D	pentan-3-ol
1 8			y structural isomers are there with ular formula C <sub>3</sub> H <sub>6</sub> BrCl? [1 mark]
		A	4
		В	5
	0	С	6
		D	7



1 9	Which sample contains the most molecules?				
	The Avogadro constant, $L = 6.022 \times 10^{23} \text{ mol}^{-1}$ [1 mark]				
		A	$2.10 \times 10^{22}$ molecules of methane, $CH_4$		
	0	В	1.00 g of oxygen, O <sub>2</sub>		
		С	65.0 mg of hydrogen, H <sub>2</sub>		
	0	D	0.0300 mol of ethane, C <sub>2</sub> H <sub>6</sub>		
Which compound forms a molecular a different precise molecular mass frother three? [1 mark]		t precise molecular mass from the			
	$\bigcirc$	A	butanone		
	0	В	cyclobutanol		
		С	dimethylpropane		
		D	methylpropanal		



2 1 Hydrogen can be produced by this reaction.

$$CO(g) + H_2O(g) \rightleftharpoons CO_2(g) + H_2(g)$$

In an experiment 4.20 mol of carbon monoxide were mixed with 2.00 mol of steam. When the reaction reached equilibrium, 1.60 mol of hydrogen had been formed.

What is the value of the equilibrium constant,  $K_c$ , for this reaction? [1 mark]

$\bigcirc$	Α	0.30

B 0.4	$\bigcirc$		В	0.4
-------	------------	--	---	-----

2 2	A sample of 2.0 mol dm <sup>-3</sup> acid has a volume
	of 100 cm <sup>3</sup>

What volume of water, in cm<sup>3</sup>, should be added to this acid to dilute the sample to a concentration of 1.5 mol dm<sup>-3</sup>? [1 mark]

0	A	25
	В	33.3
	С	50

D 66.7



2 3	Two sealed flasks with the same volume are
	left side by side.

Flask A contains  $4.0 \times 10^{-3}$  mol of methane. Flask B contains 340 mg of a different gas. Both gases are at the same temperature and pressure.

Which gas could be in Flask B? [1 mark]

0	A	CH <sub>2</sub> Cl <sub>2</sub>
	1	

O B HBr
---------

0	С	Kr
---	---	----





2 4	Analysis of a sample of a chemical with formula C <sub>22</sub> H <sub>30</sub> N <sub>6</sub> O <sub>4</sub> S showed that it contained 0.0195 mol of carbon.		
	What mass of nitrogen was present in the sample? [1 mark]		
	A 0.041 g		
	B 0.057 g		
	C 0.074 g		
	D 0.420 g		

**END OF QUESTIONS** 



## There are no questions printed on this page

For Examiner's Use		
Question	Mark	
1		
2		
3		
4		
5		
6		
7		
8		
9		
Section B		
TOTAL		

## **Copyright Information**

For confidentiality purposes, from the November 2015 examination series, acknowledgements of third party copyright material will be published in a separate booklet rather than including them on the examination paper or support materials. This booklet is published after each examination series and is available for free download from www.aqa.org.uk after the live examination series.

Permission to reproduce all copyright material has been applied for. In some cases, efforts to contact copyright-holders may have been unsuccessful and AQA will be happy to rectify any omissions of acknowledgements. If you have any queries please contact the Copyright Team, AQA, Stag Hill House, Guildford, GU2 7XJ.

Copyright © 2017 AQA and its licensors. All rights reserved.

## IB/M/Jun17/CD/7404/2/E5

