

Please write clearly in block capitals.	
Centre number	Candidate number
Surname	
Forename(s)	
Candidate signature	

AS PHYSICS

Paper 1

Tuesday 24 May 2016 Morning Time allowed: 1 hour 30 minutes

Materials

For this paper you must have:

- a pencil
- a ruler
- a calculator
- a Data and Formulae booklet.

Instructions

- Use black ink or black ball-point pen.
- Fill in the boxes at the top of this page.
- Answer all questions.
- You must answer the questions in the spaces provided. Do not write outside the box around each page or on blank pages.
- Do all rough work in this book. Cross through any work you do not want to be marked.
- Show all your working.

Information

- The marks for questions are shown in brackets.
- The maximum mark for this paper is 70
- You are expected to use a calculator where appropriate.
- A Data and Formulae Booklet is provided as a loose insert.



Answer all questions. 0 1 Figure 1 shows a jet engine. Figure 1 forward direction of aircraft Air enters the engine at A and is heated before leaving B at a much higher speed. 0 1 . 1 State what happens to the momentum of the air as it passes through the engine. [1 mark] 0 | 1 | . | 2 Explain, using appropriate laws of motion, why the air exerts a force on the engine in the forward direction. [3 marks]




0 1 . 3	In one second a mass of $210~kg$ of air enters at A . The speed of this mass of air increases by $570~m~s^{-1}$ as it passes through the engine.
	Calculate the force that the air exerts on the engine. [1 mark]
	force = N
0 1 . 4	When an aircraft lands, its jet engines exert a decelerating force on the aircraft by making use of deflector plates. These cause the air leaving the engines to be deflected at an angle to the direction the aircraft is travelling as shown in Figure 2 .
	Figure 2
	deflector plates forward direction of aircraft
	The aread of the air leaving D is the same as the aread of the deflected air
	The speed of the air leaving B is the same as the speed of the deflected air.
	Explain why the momentum of the air changes. [2 marks]



0 1 . 5	The total horizontal decelerating force exerted on the deflector plates of the jet engines is $190\;\mathrm{kN}.$
	Calculate the deceleration of the aircraft when it has a mass of $7.0 \times 10^4 kg.$ [1 mark]
	deceleration = m s ⁻²
0 1 . 6	The aircraft lands on the runway travelling at a speed of $68~\mathrm{m~s}^{-1}$ with the deflector plates acting.
	Calculate the distance the aircraft travels along the runway until it comes to rest. You may assume that the decelerating force acting on the jet engines remains constant.
	[2 marks]
	distance = m
0 1 . 7	Suggest why in practice the decelerating force provided by the deflector plates may not remain constant. [2 marks]







turntable

Figure 3 is a diagram of a microwave oven.

Figure 3

with the state of the state o

A student wants to use the stationary waves formed in the microwave oven to measure the frequency of the microwaves emitted by the transmitter.

0 2 . 1	Suggest how stationary waves are formed in the microwave oven.	[2 marks]



0 2 . 2	The student removes the turntable and places a bar of chocolate on the floor of the oven. He then switches the oven on for about one minute. When the chocolate is removed the student observes that there are three small patches of melted chocolate with unmelted chocolate between them. Figure 4 is a full-sized diagram of the chocolate bar.		
	Figure 4		
•			
	melted chocolate		
	Suggest why the chocolate only melts in the positions shown. [2 marks]		
0 2 . 3	Calculate, by making suitable measurements on Figure 4 , the frequency of the microwaves used by the oven. [5 marks]		
	frequency = Hz		
0 2 . 4	Explain why most microwave ovens contain a rotating turntable on which the food is placed during cooking. [1 mark]		



	0
0 3	Figure 5 shows the tensile stress–tensile strain graphs for four materials, A, B, C and D, up to their breaking stress.
	Figure 5
	tensile stress B C tensile strain
0 3 . 1	State what is meant by tensile stress and tensile strain.
	[2 marks]
	tensile stress
	tensile strain
0 3 . 2	Identify a property of material A using evidence from the graph to support your choice. [2 marks]
	property
	evidence



0 3 . 3	A cylindrical specimen of material A under test has a diameter of $1.5\times10^{-4}~m$ and a breaking stress of $1.3~GPa.$
	Calculate the tensile force acting on the specimen at its breaking point. [3 marks]
	tensile force =N
0 3 . 4	Discuss which of the four materials shown on the graph is most suitable for each of the following applications:
	 the cable supporting a lift in a tall building a rope or cable attached to a person doing a bungee jump.
	For each application, you should discuss the reason for your choice and why you rejected the other materials.
	[6 marks]
	,
	Extra space is available on the next page if needed



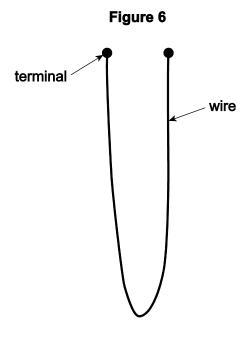
Do not write outside the box

•	
•	



0 4

A wire probe is used to measure the rate of corrosion in a pipe carrying a corrosive liquid. The probe is made from the same metal as the pipe. **Figure 6** shows the probe. The rate of corrosion of the wire in the probe is the same as in the pipe.



 $\fbox{ \ \ \, 0\ \ \, 4\ \ \, .}$ The wire in an unused probe has a resistance of $0.070~\Omega$ and a length of 0.50~m.

Calculate the diameter of the wire.

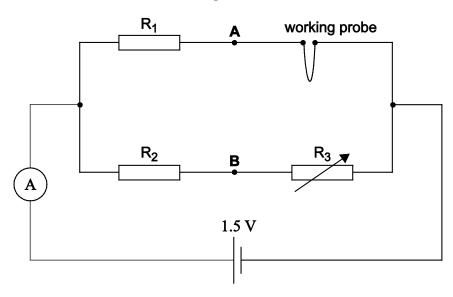
[3 marks]

resistivity of metal in the wire = $9.7\times10^{-8}~\Omega~m$

diameter = _____ n

0 4 . 2 In order to measure the resistance of a used working probe, it is connected in the circuit shown in **Figure 7**.

Figure 7



When R₃ is adjusted to a particular value the current in the cell is 0.66 A.

Calculate the total resistance of the circuit.

You may assume that the cell has a negligible internal resistance.

[1 mark]

Ω

0 4. **3** The resistance of R_2 is 22 Ω and the resistance of R_3 is 1.2 Ω .

Calculate the current in R₃.

[1 mark]

current = _____ A

0 4 . 4	Calculate the resistance of the probe when the resistance of R ₁ is $2.4~\Omega.$ [3 marks]
	resistance = Ω
	1esistance –
0 4 . 5	Calculate the percentage change in the diameter of the probe when its resistance increases by 1.6% . [2 marks]
	percentage change =%
0 4 . 6	A voltmeter is connected between points \textbf{A} and \textbf{B} in the circuit and R_3 stays at $1.2~\Omega.$
	Explain, without calculation, why the reading on the voltmeter does not change when the cell in the circuit is replaced with another cell of the same emf but a significant internal resistance.
	[2 marks]



0 5	Figure 8 shows a photocell which uses the photoelectric effect to procurrent in an external circuit.	vide a
	Figure 8	
	electrode with photoemissive surface	
0 5 . 1	Electromagnetic radiation is incident on the photoemissive surface.	
	Explain why there is a current only if the frequency of the electromagn radiation is above a certain value.	netic
0 5 . 2	State and explain the effect on the current when the intensity of the electromagnetic radiation is increased.	[2 marks]

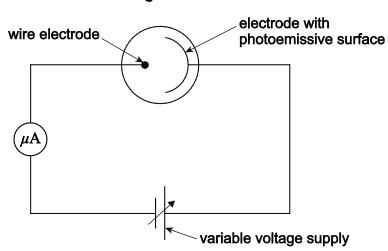


0 5 . 3

A student investigates the properties of the photocell. The student uses a source of electromagnetic radiation of fixed frequency and observes that there is a current in the external circuit.

The student then connects a variable voltage supply so the positive terminal is connected to the electrode with a photoemissive surface and the negative terminal is connected to the wire electrode. As the student increases the supply voltage, the current decreases and eventually becomes zero. The minimum voltage at which this happens is called the stopping potential. The student's new circuit is shown in **Figure 9**.

Figure 9



The photoemissive surface has a work function of 2.1~eV. The frequency of the electromagnetic radiation the student uses is $7.23 \times 10^{14}~Hz$.

Calculate the maximum kinetic energy, in $J,\,\text{of}$ the electrons emitted from the photoemissive surface.

[3 marks]

mavimiim	kinetic energy =	
IIIaxiiIIuiII	KILIEUC ELIEIUV =	J

0 5 . 4	Use your answer from Question 5.3 to calculate the stopping potential photoemissive surface.	I for the
		[1 mark]
	stopping potential =	V
0 5 . 5	The student increases the frequency of the electromagnetic radiation.	
	Explain the effect this has on the stopping potential.	
		[3 marks]



0 6	Helium is the second most abundant element in the universe. The most common isotope of helium is ${}^4_2{\rm He}$ and a nucleus of this isotope has a rest energy of 3728 MeV.
	In 2011, at the Relativistic Heavy Ion Collider, anti-helium nuclei were produced. Nuclei of anti-helium are made up of antiprotons and antineutrons. It is suggested that an antineutron can decay to form an antiproton in a process similar to β^- decay.
	In one particular collision between an anti-helium nucleus and a helium nucleus, the nuclei are annihilated and two photons are formed.
0 6 . 1	State what is meant by isotopes. [2 marks]
0 6 . 2	Explain why two photons are formed instead of a single photon when a helium nucleus annihilates with the anti-helium nucleus. [2 marks]



[4 marks]

frequency = _____ Hz

0 6 . 4 Complete this equation for the possible decay of an antineutron.

[2 marks]

$${}^1_0 \overline{\mathbf{n}} \rightarrow {}^1_{-1} \overline{\mathbf{p}} + \underline{\hspace{1cm}} + \underline{\hspace{1cm}}$$


0 6 . 5 What interaction would be responsible for the decay in **Question 6.4**? Tick (✓) the correct answer in the right-hand column.

[1 mark]

	√ if correct
electromagnetic	
gravitational	
strong nuclear	
weak nuclear	


END OF QUESTIONS

Do not write outside the box





Do not write outside the



For confidentiality purposes, from the November 2015 examination series, acknowledgements of third party copyright material will be published in a separate booklet rather than including them on the examination paper or support materials. This booklet is published after each examination series and is available for free download from www.aqa.org.uk after the live examination series.

Permission to reproduce all copyright material has been applied for. In some cases, efforts to contact copyright-holders may have been unsuccessful and AQA will be happy to rectify any omissions of acknowledgements. If you have any queries please contact the Copyright Team, AQA, Stag Hill House, Guildford, GU2 7XJ.

Copyright © 2016 AQA and its licensors. All rights reserved.

