

- Surname **Other Names Centre Number Candidate Number Candidate Signature** GCSE MATHEMATICS **Foundation Tier** Paper 2 Calculator 8300/2F Thursday 8 November 2018 Morning
- Time allowed: 1 hour 30 minutes
- At the top of the page, write your

#### surname and other names, your centre number, your candidate number and add your signature.



For this paper you must have:

- a calculator
- mathematical instruments.

#### INSTRUCTIONS

- Use black ink or black ball-point pen.
   Draw diagrams in pencil.
- Answer ALL questions.
- You must answer the questions in the spaces provided. Do not write on blank pages.
- Do all rough work in this book. Cross through any work you do not want to be marked.



#### INFORMATION

- The marks for questions are shown in brackets.
- The maximum mark for this paper is 80.
- You may ask for more answer paper, graph paper and tracing paper. These must be tagged securely to this answer book.

#### ADVICE

In all calculations, show clearly how you work out your answer.

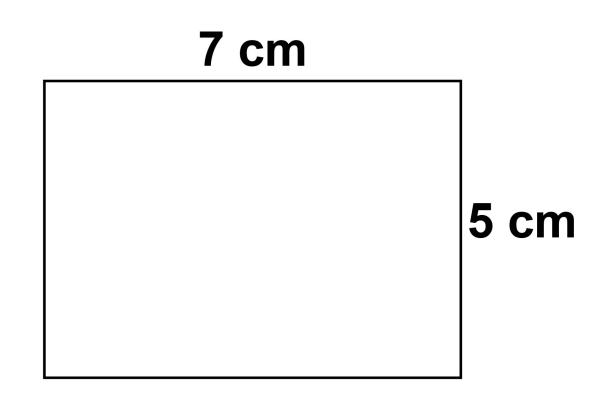
#### DO NOT TURN OVER UNTIL TOLD TO DO SO



## Answer ALL questions in the spaces provided.

**1** Here is a rectangle.

The diagram is not drawn accurately.



Work out the perimeter.

Circle your answer. [1 mark]





#### 35 cm

#### 70 cm



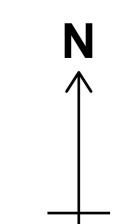
**Circle the number GREATER than** 2 -0.9 [1 mark]

> -0.901-0.89 9 10 -0.91

Simplify 8x - 3 + 6x3 Circle your answer. [1 mark] 2x - 311x5 + 6x14x - 3



4 What is the angle of turn clockwise from South West to East?



Circle your answer. [1 mark]

45° 135°

| 225° | 31 | <b>5°</b> |
|------|----|-----------|
|------|----|-----------|





#### 5 Lucy works for 37 hours per week.

Her weekly wage is £303.40

She receives a pay increase of 25p per hour.

Work out her new weekly wage. [2 marks]

#### Answer £




www.xtrapapers.com

# 6 (a) Complete the bank statement. [3 marks]

| Date     | Description | Credit (£) | Debit (£) | Balance (£) |
|----------|-------------|------------|-----------|-------------|
|          | Starting    |            |           |             |
| 81/60/10 | balance     |            |           | 1140./9     |
| 06/09/18 | Car repairs |            | 256.00    |             |
| 17/09/18 | Gas bill    |            | 87.31     |             |
| 24/09/18 | Salary      | 2069.75    |           |             |



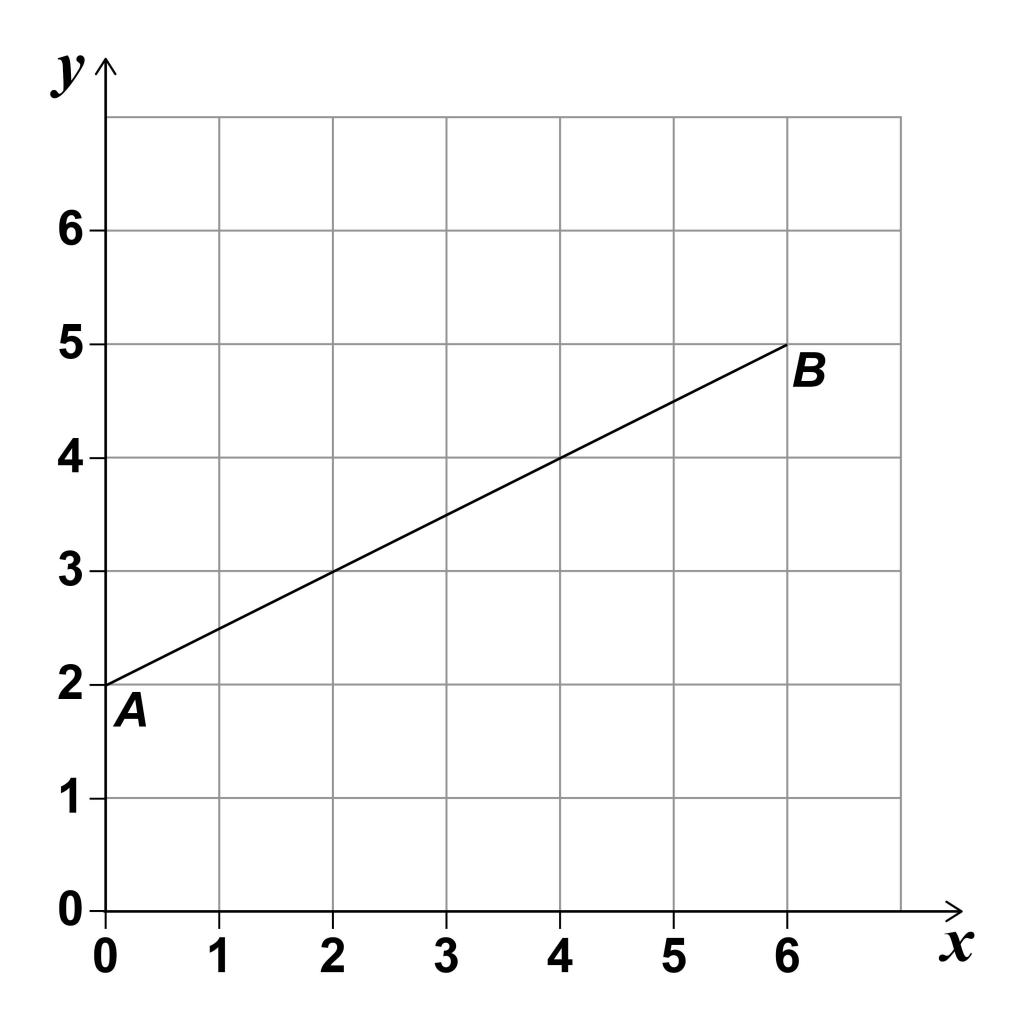
# Write down the meaning of 'Debit' as used in the bank statement. [1 mark]



(q) 9




# 7 Line AB is shown on the grid. A is the point (0, 2) B is the point (6, 5)





7 (a) Work out the coordinates of the midpoint of the line AB. [1 mark]



7 (b) C is another point on AB.

C is closer to B than to A.

The coordinates of C are whole numbers.

Work out the coordinates of C. [1 mark]



7 (c) On the grid, draw a line from point (0, 0) that is parallel to AB

#### and

#### two thirds as long as AB. [2 marks]







#### 8 Lena is at the gym.

8 (a) She will use each of these pieces of equipment once.

**Rowing machine (R)** Stepper (S)

Treadmill (T) Bike (B)

Lena will use the rowing machine FIRST.

List all the possible orders in which she could use the four pieces of equipment. [2 marks]





8(b) The table shows how long Lena spends on each piece of equipment.

| Rowing<br>machine |        | 15 minutes |
|-------------------|--------|------------|
| Stepper           |        | 13 minutes |
| Treadmill         |        | 35 minutes |
| Bike              | 1 hour | 30 minutes |

Lena starts on the rowing machine at 1.50 pm

She has a break for 4 minutes between pieces of equipment.

What time does she finish on her last piece of equipment? [3 marks]



| WWW.X | trapa | pers. | com |
|-------|-------|-------|-----|
|       |       |       |     |

#### Answer

#### [Turn over]

5



9 The table shows the number of messages Sam received each day for five days.

|           | Messages         |                    |
|-----------|------------------|--------------------|
|           | Number of emails | Number of<br>texts |
| Monday    | 12               | 5                  |
| Tuesday   | 8                | 6                  |
| Wednesday | 10               | 3                  |
| Thursday  | 6                | 6                  |
| Friday    | 12               | 4                  |

9 (a) Sam draws a composite bar chart to represent the data.

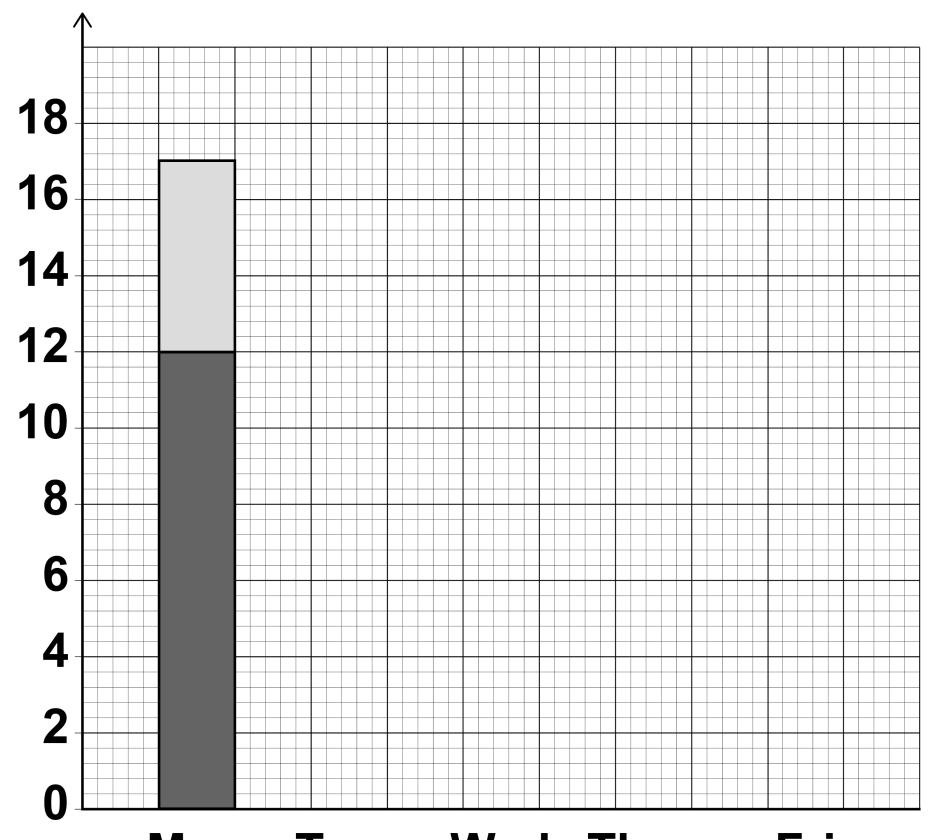
#### He has drawn the bar for Monday.

#### Complete the chart on page 17. [2 marks]



#### **Messages received**

#### Number of messages received



#### Mon Tues Wed Thurs Fri





#### **BLANK PAGE**



9 (b) In total, what fraction of the messages were emails?

Give your answer in its simplest form. [3 marks]

#### Answer



### 10 Each side of a square is made 3 times as long.

#### What happens to the perimeter?

Circle your answer. [1 mark]

×3 ×6 ×9 ×12

11 Here is a list of ingredients needed to make 6 pancakes.

| Flour | 120 grams       |
|-------|-----------------|
| Eggs  | 2               |
| Milk  | 210 millilitres |

#### 11 (a) Complete the list of ingredients needed to make 9 pancakes. [3 marks]



| Flour |  |
|-------|--|
| Eggs  |  |
| Milk  |  |

11 (b) Convert 210 millilitres to fluid ounces.

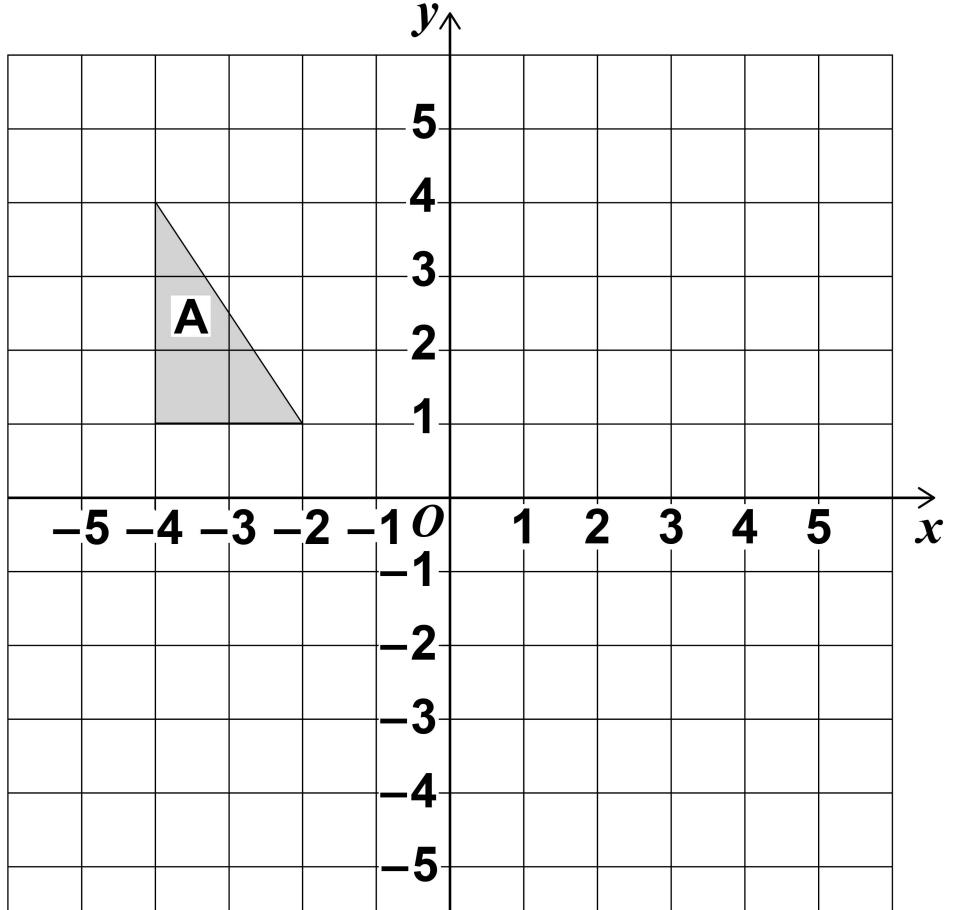
Use 1 fluid ounce = 28.4 millilitres

Give your answer to 1 decimal place. [2 marks]

#### Answer fluid ounces



# 12 Reflect shape A in the *x*-axis. [2 marks]



|  |  |  |  |  | ( I |
|--|--|--|--|--|-----|
|  |  |  |  |  |     |
|  |  |  |  |  | ( I |
|  |  |  |  |  |     |

7



#### **BLANK PAGE**



13 A charity sends an appeal letter to 3000 people.

> The letter asks for a donation of money.

Here is some information about the last appeal letter the charity sent out.

of the people who were sent the letter 2

made a donation.

The average donation was £8.60

 $\frac{1}{3}$  of the people who made a donation

filled in a tax form.

#### The government adds 25% to the donations of these people.



13 (a) Using the information, on page 24, work out the amount the charity can expect to receive from this appeal. [6 marks]



|        | Answer £  |
|--------|---|
| 13 (b) | The average donation from the people who filled in a tax form was more than £8.60 |
|        | How does this affect your answer to part (a)?                                     |
|        | Tick ONE box.   |

26

It should be lower



#### It should stay the same



27

#### Give a reason. [1 mark]

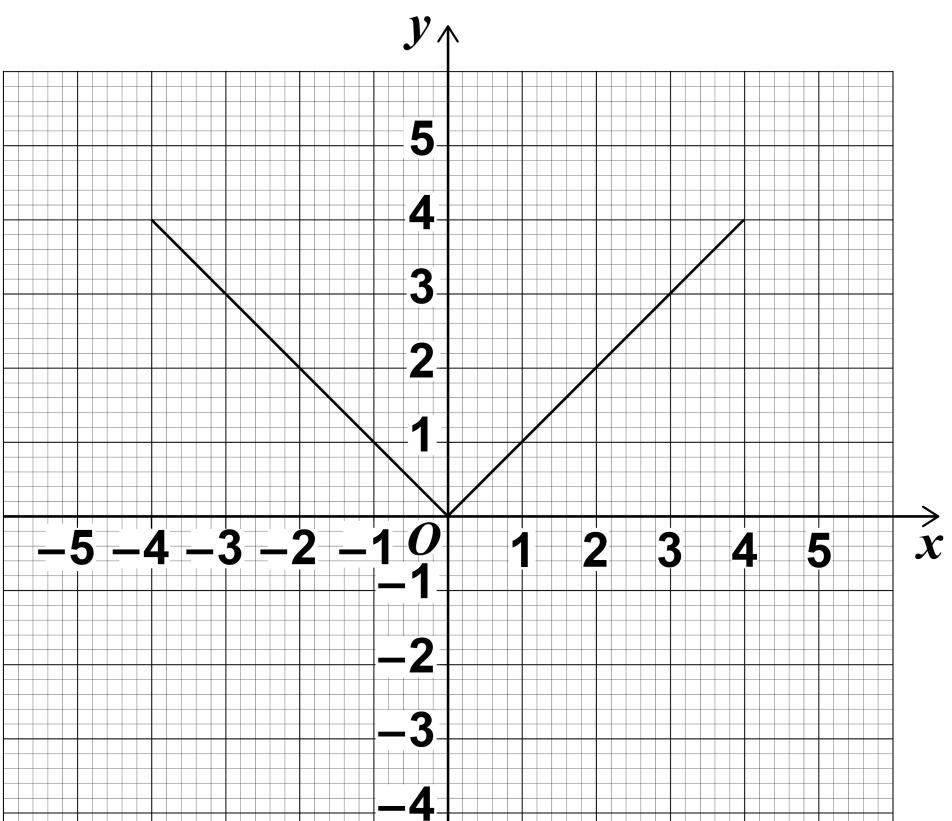
#### [Turn over]

7



14 Lee wants to draw the graph of y = x for values of x from -5 to 5

Here is his graph.



|  |  |  |  |  |  |  |  | Γ. | /- |  |  |  |  |  |  |  |  |  |
|--|--|--|--|--|--|--|--|----|----|--|--|--|--|--|--|--|--|--|
|  |  |  |  |  |  |  |  |    |    |  |  |  |  |  |  |  |  |  |
|  |  |  |  |  |  |  |  |    |    |  |  |  |  |  |  |  |  |  |
|  |  |  |  |  |  |  |  |    |    |  |  |  |  |  |  |  |  |  |
|  |  |  |  |  |  |  |  |    |    |  |  |  |  |  |  |  |  |  |



# Make two DIFFERENT criticisms of his graph. [2 marks]

Criticism 2



15

A company uses this formula to work out the cost, £*A*, of a taxi ride.

A = 4 + 1.8m + b

£4 is a fixed charge

*m* is the number of miles travelled

£*b* is a charge for booking online



### 15 (a) Clare books a taxi online and travels 8 miles.

#### She pays £20 altogether.

How much is the charge for booking online? [3 marks]

#### Answer £



#### **BLANK PAGE**



15 (b) A different company


has a fixed charge of £3

charges £1.90 per mile

has no charge for booking online.

Write a formula for the cost, £*C*, of a taxi ride with this company. [1 mark]

#### Answer

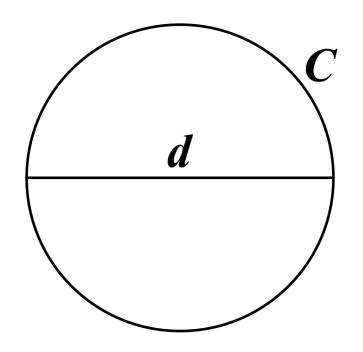




- 16 What does (A  $\cap$  B) represent in P(A  $\cap$  B) ?
  - Circle your answer. [1 mark]
  - A or B or both
  - A but not B
  - not A and not B
  - A and B



# 17 A circle has circumference *C* and diameter *d*.



C = kd

# What VALUE does the constant *k* represent? [1 mark]

Answer



- 18 There are 240 cows on a farm.
- 18 (a) On the farm,

number of bulls : number of cows = 1 : 30

How many bulls are there? [1 mark]

Answer

18 (b) Assume

the 240 cows produce milk for 10 months each year

each cow produces an average of

#### 25 litres of milk per day.


#### Estimate the total milk production, in litres, of the 240 cows in one year.



#### You MUST show your working. [4 marks]



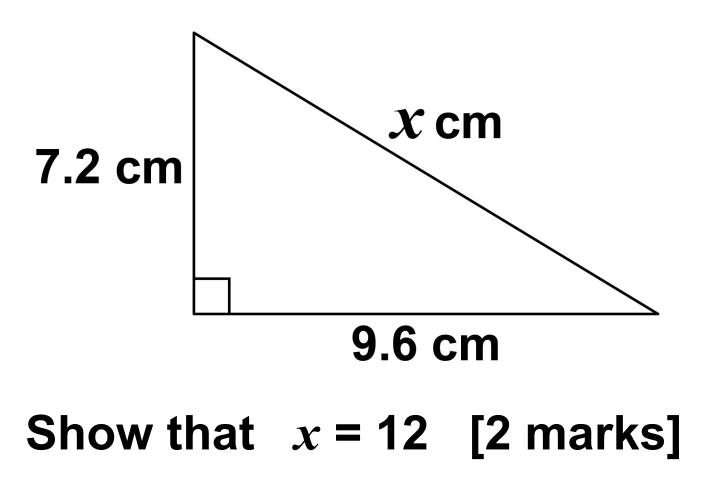
#### litres





#### **19** Here is a right-angled triangle.

The diagram is not drawn accurately.





39



20 Work out the values of *a* and *b* in the identity

 $5(7x + 8) + 3(2x + b) \equiv ax + 13$ [4 marks]



21 The first four terms of a linear sequence are

7 11 15 19

Circle the expression for the *n* th term. [1 mark]

*n* + 6 4*n* + 3

7*n*+4 *n*+4

#### 7



Here is some information about20 trains leaving a station.

| Number of<br>minutes<br>late, <i>t</i> | Number<br>of trains | Midpoint |  |
|--|---------------------|----------|--|
| <b>0</b> ≤ <i>t</i> < 5                | 12                  |          |  |
| <b>5</b> ≤ <i>t</i> < <b>10</b>        | 7                   |          |  |
| <b>10</b> ≤ <i>t</i> < <b>15</b>       | 1                   |          |  |
| <i>t</i> ≥ 15                          | 0                   |          |  |



22 (a) Work out an estimate of the mean number of minutes late. [3 marks]

Answer

minutes



### 22 (b) The station manager looks at the information in more detail.

| Number of minutes late, <i>t</i> | Number<br>of trains |
|----------------------------------|---------------------|
| $0 \leq t < 2$                   | 12                  |
| $2 \leq t < 4$                   | 0                   |
| $4 \leqslant t < 6$              | 7                   |
| <b>6</b> ≤ <i>t</i> < 8          | 0                   |
| <b>8</b> ≤ <i>t</i> < 10         | 0                   |
| <b>10</b> ≤ <i>t</i> < <b>12</b> | 1                   |

He works out an estimate of the mean using this information.



How does his estimate compare with the answer to part (a)?

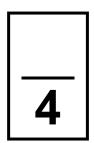
Tick ONE box. [1 mark]

Higher than part (a)

Same as part (a)



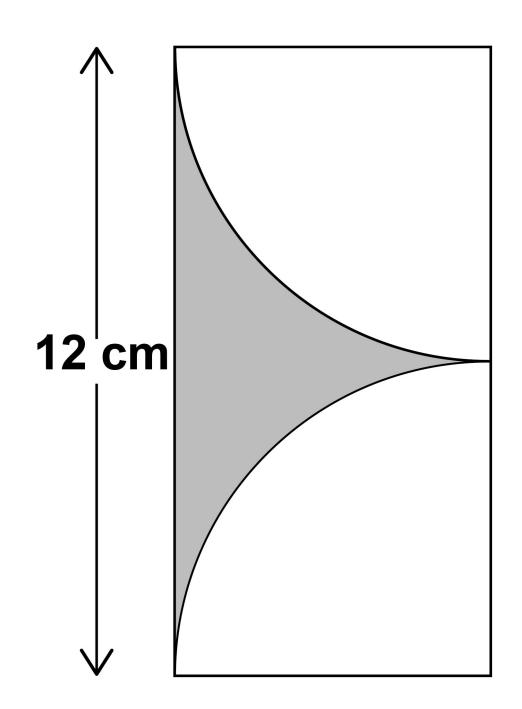
Not possible to tell





#### Two identical quarter circles are cut 23 from a rectangle as shown.

#### The diagram is not drawn accurately.



#### Work out the shaded area. [4 marks]




# 



24 The diagrams show the position of a tap when off and fully on.

The tap is fully on when the angle of turn is 180°





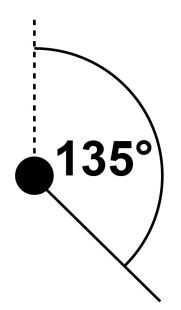
#### **BLANK PAGE**



When fully on, water flows out of the tap at 14 litres per minute.

The rate at which water flows out is in direct proportion to the angle of turn.

The tap is turned 135°




The water flows into a tank with a capacity of 79.8 litres.



# Will it take less than $7\frac{1}{2}$ minutes to fill the tank?

#### You MUST show your working. [4 marks]

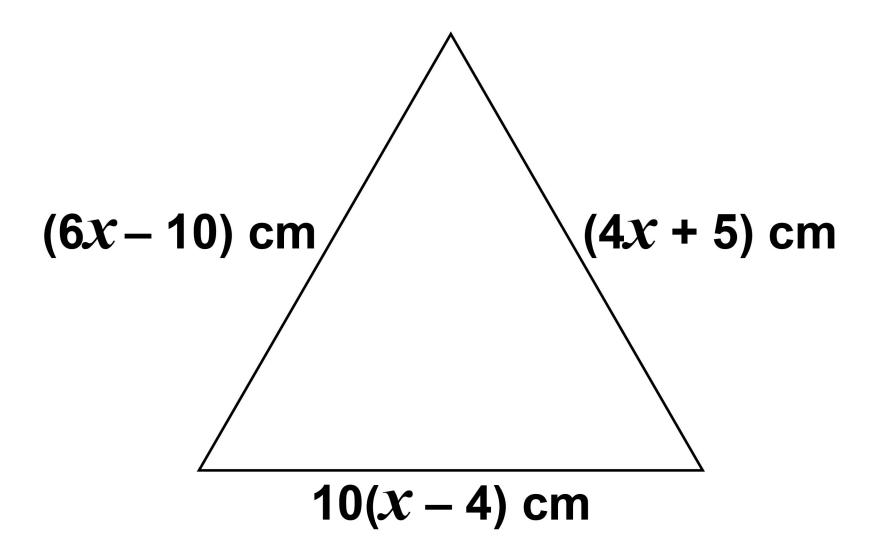




#### 52

#### 25 This triangle is equilateral.

The diagram is not drawn accurately.



Is the perimeter of the triangle greater than one metre?

You MUST show your working. [5 marks]



| www. | .xtrapa | pers.com |
|------|---------|----------|
|      |         |          |



26 An approximation for the value of  $\pi$  is given by

$$4\left(1-\frac{22}{57}+\frac{22}{85}-\frac{22}{105}+\frac{22}{117}-\frac{22}{242}\right)$$

Use your calculator to show that this approximation is within 0.1 of 3.14 [2 marks]




27 Work out  $\frac{9.12 \times 10^{10}}{3.2 \times 10^4}$ 

Give your answer in standard form. [2 marks]

Answer

#### **END OF QUESTIONS**





## There are no questions printed on this page

| For Examiner's Use |      |  |
|--------------------|------|--|
| Pages              | Mark |  |
| 4–6                |      |  |
| 7–9                |      |  |
| 10–11              |      |  |
| 12–15              |      |  |
| 16–20              |      |  |
| 20–22              |      |  |
| 24–27              |      |  |
| 28–33              |      |  |
| 34–37              |      |  |
| 38–41              |      |  |
| 42–45              |      |  |
| 46–51              |      |  |
| 52–55              |      |  |
| TOTAL              |      |  |

#### **Copyright information**

For confidentiality purposes, from the November 2015 examination series, acknowledgements of third-party copyright material will be published in a separate booklet rather than including them on the examination paper or support materials. This booklet is published after each examination series and is available for free download

from www.aqa.org.uk after the live examination series.

Permission to reproduce all copyright material has been applied for. In some cases, efforts to contact copyright-holders may have been unsuccessful and AQA will be happy to rectify any omissions of acknowledgements. If you have any queries please contact the Copyright Team, AQA, Stag Hill House, Guildford, GU2 7XJ.

Copyright © 2018 AQA and its licensors. All rights reserved.

#### IB/M/Nov18/CD/8300/2F/E4

