#### **Location Entry Codes**



WWW. PapaCambridge.com From the June 2007 session, as part of CIE's continual commitment to maintaining best practice in assessment, CIE has begun to use different variants of some question papers for our most popular assessments with extremely large and widespread candidature, The question papers are closely related and the relationships between them have been thoroughly established using our assessment expertise. All versions of the paper give assessment of equal standard.

The content assessed by the examination papers and the type of questions are unchanged.

This change means that for this component there are now two variant Question Papers, Mark Schemes and Principal Examiner's Reports where previously there was only one. For any individual country, it is intended that only one variant is used. This document contains both variants which will give all Centres access to even more past examination material than is usually the case.

The diagram shows the relationship between the Question Papers, Mark Schemes and Principal Examiner's Reports.

#### **Question Paper**

# Introduction First variant Question Paper Second variant Question Paper

#### Mark Scheme

Introduction
First variant Mark Scheme
Second variant Mark Scheme

#### **Principal Examiner's Report**

Introduction
First variant Principal Examiner's Report
Second variant Principal Examiner's Report

#### Who can I contact for further information on these changes?

Please direct any questions about this to CIE's Customer Services team at: international@cie.org.uk

#### UNIVERSITY OF CAMBRIDGE INTERNATIONAL EXAMINATIONS

**International General Certificate of Secondary Education** 

# MARK SCHEME for the May/June 2007 question paper

# 0610 BIOLOGY

0610/03

Paper 3 (Extended Theory), maximum raw mark 80

This mark scheme is published as an aid to teachers and candidates, to indicate the requirements of the examination. It shows the basis on which Examiners were instructed to award marks. It does not indicate the details of the discussions that took place at an Examiners' meeting before marking began.

All Examiners are instructed that alternative correct answers and unexpected approaches in candidates' scripts must be given marks that fairly reflect the relevant knowledge and skills demonstrated.

Mark schemes must be read in conjunction with the question papers and the report on the examination.

• CIE will not enter into discussions or correspondence in connection with these mark schemes.

CIE is publishing the mark schemes for the May/June 2007 question papers for most IGCSE, GCE Advanced Level and Advanced Subsidiary Level syllabuses and some Ordinary Level syllabuses.

Page 2	Mark Scheme	Syllabus
	IGCSE – May/June 2007	0610

#### **INSTRUCTIONS FOR EXAMINERS**

#### **Spellings**

Accept phonetic spellings except where indicated or if there is confusion with another term Accept wayward spelling if words are recognisable

#### Marking questions where a specified number of responses is indicated

Mark first answer on each row unless considered neutral If several answers on first line and no answers on subsequent lines, mark all answers on first line up to the number specified in the question

Do not mark answers in excess of number indicated by the question

#### **Calculations**

Allow tolerance as indicated if figure(s) have to be taken from drawing / diagram / graph

Award full marks for correct answer even if no working shown

If incorrect measurement is taken then award one mark for correct method if shown

#### **Errors carried forward**

#### Examples:

If structure is identified incorrectly, then apply error carried forward rule for subsequent answers

If parental genotypes identified incorrectly, then apply error carried forward rule for gametes and F<sub>1</sub> to a maximum of 2

#### Vague answers

Reject 'affects', 'effect', 'influences' unless qualified

Do not allow 'particles' in place of molecules

Tage Con

### First variant Mark Scheme

Mark Scheme Syllabus er

Page 3	Mark Scheme	Syllabus	O er
	IGCSE – May/June 2007	0610	700

1 (a) assume answer is about plant cells unless told otherwise, allow reverse argument

(large / sap) vacuole;  $\bf A$  'animal cell has small vacuoles'  $\bf R$  sap unqualified chloroplasts;  $\bf R$  chlorophyll (cellulose) cell wall;

starch grain(s); R starch unqualified

[max. 2]

(b) (i) B; E; F; A;

D;

[5]

[2]

(ii) award two marks if correct answer (x 990 to 1010) is given, ignore units

ecf – award one mark if incorrect measurement or 10 cm is divided by 0.1 if answer is correct put two ticks on answer if answer is incorrect but the denominator is 0.1, place a tick on the working

```
100 / 0.1; A 99 - 101 = (x) 1000; A 990 - 1010
```

(c) do not award the function mark unless the cell name is correct

(animal cell) <u>red</u> blood cell / erythrocyte; (function) <u>transports, oxygen / carbon dioxide</u>; *haemoglobin is neutral* 

#### either

(plant cell) xylem (cell / vessel);

(function) transports, water / minerals / named mineral / AW; A provides support

or

2

www.xtrapapers.com

	Page 4			Mark Scheme	Syllabus 0610  not behavioural / social croys A hardens	r
	. u	<u> </u>		IGCSE – May/June 2007	0610 %	
				· · · · · · · · · · · · · · · ·	S.	1
						34
2	(a)	(i)	acce	ept other valid responses – must be long-term and r	ot behavioural / social	Tin
			4	liver demand / failure / diagona / airrheaig . D doot	rovo A bordono	30
			1 2	liver, damage / failure / disease / cirrhosis; <b>R</b> dest brain damage / loss of brain cells / loss of neurones	Loss of momony / AW:	
			3	cancer of correct named part of body;	7 loss of memory / Avv ,	
			•	mouth / pharynx / oesophagus / gut / pancreas	/ liver / breast	
			4	stomach ulcers;	7 11 VOI 7 21 GGGC	
			5	heart disease / stroke / AW;		
			6	high blood pressure / hypertension;		
			7	alcoholism / addiction / dependence / tolerance;		
			8	(risk of) damage, to fetus / pregnant woman's baby		٧;
			•	e.g. low birth weight / poor mental developmen	t	
			9	increased risk of miscarriage; malnutrition / named deficiency disease(s);		
				• • • • • • • • • • • • • • • • • • • •		
				loss in weight / wasting;	[ma	ax. 2]
				, , , , , , , , , , , , , , , , , , , ,	į.	<u>,</u>
		(ii)	(500	$0 \times 2 = 1000 \text{ (cm}^3);$		[1]
	<i>(</i> 1.)	<i>(</i> -)	, ,			
	(b)	(1)	(nut	rients are) large molecules / need to be small molec	ules;	
			(eor	A complex / simple, molecules ne nutrients are) insoluble / need to be soluble;		
			•	st pass through, intestine wall / capillary wall;		
				<b>R</b> ref. to absorption unqualified by wall(s)	[ma	ax. 2]
					-	-
		(ii)	sma	ıll intestine / ileum / villi; A duodenum		[1]
		/iii\	fatty	acids / glycerol / maltose / peptides / AW; R fat /	lactose / sucrose	[1]
		(111)	iatty	racids r glyceror r mailose r peptides r AVV , Krat r	lactose / sucrose	ניו
	(c)	(i)	(x) §	9.0 (%) ;		[1]
		<b>/::</b> \		land alaskal and at bland because and a second	la a fi a a a dala a fi / ANA/ a	
		(11)		blood alcohol content of blood increases, so does ris	k of accident / Avv ;	
				vant comment on part of graph ; of figures ;		
			acc	little increase in risk up to, 0.05 / 0.075, g 100 cm <sup>-3</sup>		
				greater increase in risk above, 0.05 / 0.075, g 100 c	cm <sup>-3</sup>	
				comparative use of figures – must use figures from	both axes [ma	ax. 2]
			_			
		(iii)	_	depressant;		
			2	slows down nerve impulses; <b>R</b> 'signals' / 'messag slows down / increases, reaction / response, time(s		
			3	A ref to reflexes R reaction time decreases	),	
			4	e.g. for stimulus <i>or</i> response – traffic lights / braking	a / swerving / stopping / AW :	
			5	blurred / double / impaired / poor, vision AW;	,,,,,,,,,,,,,,,,,,,,,,,,,,,,,,,,,,,,,,,	'
			6	poor / lack of, co-ordination / AW; A dizziness		
			7	overconfidence / poor decision making / memory in	npaired ;	
			8	poor judgment (of distances);		
			9 10	sleep / drowsiness / less conscious / AW;	ſω	2V 2
			IU	poor concentration / less aware ;	[m	ax. 3

Page 5	Mark Scheme	Syllabus	
	IGCSE – May/June 2007	0610	

3 (a) (i) fur / hair / whiskers / vibrissae; A teat / nipple / breast / AW external ears / pinna(e); A ear flaps

(ii) internal development / young develops in uterus / 'gives birth to live young' / AW; sweat glands;

feeding of young with milk / breast feeding;

mammary glands / breasts / nipples; R if given in (i)

four types of teeth / named teeth (incisors, canines and molars); A two sets of teeth

three, bones in (middle) ear / ossicles;

diaphragm;

red blood cells without nuclei;

neocortex;

seven neck vertebrae;

external testes;

dentary / single bone forming lower jaw / secondary palate;

[max. 1]

(b) (i) (light conditions) bright / AW;

(explanation) narrow / small, pupils; A enlarged iris

[2]

(ii) answer must be linked with answer given in (i)

less light enters eyes / prevents too much light entering eyes;

receptors / retina / rods / cones / light sensitive cells, protected from damage / AW;

R 'damage to eyes'

allow ecf if (b)(i) incorrect

more light enters eyes;

enough light to stimulate, retina / rods / cones;

[2]

(c) ref. to, no cones present / only rods; R 'many rods' R no, yellow spot / fovea [1]

(d) ref to image (of zebras) on, fovea / retina; R 'picture' ciliary body / ciliary muscles, relax; R 'cilia muscle' suspensory ligament(s) becomes taut / AW e.g. 'pulled'; R 'contract', 'stretched' lens is, made thin(ner) / less convex / flat(ter) / AW; ignore long less refraction of light; A bending, correct ref to focal length

**R** if answer implies that the iris is responsible for shape of lens

**R** change in iris for depth of field (would not change in this bright light)

[max. 3]

(e) maintains natural habitat / AW; e.g. prevent, human interference / development prevention of extinction;

less, hunting / poaching / killing / AW;

tourism / economic reason;

maintain (bio)diversity;

maintain, gene, pool / diversity; A ref to source of genes / alleles

maintain, food chains / balanced ecosystems;

available for scientific study / AW;

retain for future generations / AW; e.g. aesthetic value

R any aspect(s) of management of reserves

[max. 3]

## First variant Mark Scheme

Page 6 Mark Scheme Syllabus er IGCSE – May/June 2007  4 (a) (i)  process materials moved source of materials in the plant in the plant water + (mineral) salts / AW: roots / root hairs:			
Page 6	Mark Scher IGCSE – May/Ju		Syllabus or 0610
4 (a) (i)			Cambre
process	materials moved	source of material in the plant	s sink for materials in the plant
transpiration	water + (mineral) salts / AW;  A ions / minerals / named ion  R nutrients	roots / root hairs ;	leaves / shoot / stem ;  A flowers / fruits named, cell(s) / tissue(s)
translocation	two from sugars / sucrose amino acids ions / minerals / AW hormones / named hormone;  R glucose R nutrients	leaves / (named) storage org seed(s) / cotyledon ;	

[6]

(ii) answer needs to make clear which structures are source and sink

during germination / AW, (source is) seed / cotyledon; idea that leaves grow and start to photosynthesise (so become source);

leaves may, be shed / die / be shaded / AW; leaves may stop photosynthesising (so become sink) / AW; A 'slow down'

(in early growth) root (is sink); (later) flowers / fruits / seeds / tubers / AW (become sinks);

[max. 2]

[Total: 8]

Page 7	Mark Scheme	Syllabus
	IGCSE – May/June 2007	0610

5 (a) (i) accept converse argument

(more) black moths eaten (by, predators / consumers);

(because) black moths, are not camouflaged / do not 'blend in' / AW;

(ii) either

more black moths would be caught; A numerical answer – see Table 5.1

black moths have better camouflage / AW;

accept converse argument

or

less of both varieties recaptured;

death due to the pollution;

[max. 2]

(b) (i) (first heading) phenotype; (second heading) genotype;

(ii) (dominant wing colour) pale / speckled; A white

[2] [1]

(explanation)

(pale / speckled) appears when, the dominant allele / **G**, is present; in, heterozygous / **Gg** (moths);

accept black only appears when, homozygous / gg / AW;

[max. 1]

- (c) 1 <u>discontinuous</u> variation;
  - 2 (wing colour determined by) a, gene / few genes; A ref to alleles
  - 3 black is recessive / pale is dominant;
  - explanation of inheritance; must include ref. to, terms / genotypes (black) inherited when parents are, homozygous recessive / gg, or heterozygous (pale) inherited when only one parent has, dominant allele / G / AW;
  - **5** ref to, sexual reproduction / meiosis; **A** mating / breeding / fertilisation [max. 3]

[max.

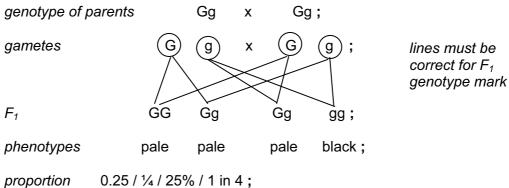
## First variant Mark Scheme

Www. PapaCambridge.com **Syllabus** Page 8 Mark Scheme IGCSE - May/June 2007 0610

(d)

- accept other letters
- ignore any row headings in candidate answers
- answer may be given with a Punnett square
- gametes may be accepted in the Punnett square even if not labelled as such
- gametes do not have to be circled
- accept contents of Punnett square as F<sub>1</sub> genotypes
- allow ecf if incorrect parental genotypes but only for gametes and F₁ to max 2
- allow ecf if no genotype for parent and gametes are wrong allow F<sub>1</sub> and phenotype to max 2

put ticks and crosses in a column on right hand side of answer



0.25 / 1/4 / 25% / 1 in 4;

A 1 black to 3 pale but (R) 1 in 3 or 3:1

[5]

ktrapapers.com

(e) (i) mutation; [1]

(ii) UV light / (ionising) radiation / X rays / (named radioactive) chemical(s); A nuclear fall out

[max. 1]

Page 9	Mark Scheme	Syllabus	er
	IGCSE – May/June 2007	0610	

(a) idea that gene(s) are transferred; A genetic information / DNA R chromosome 6 from one, species / organism, to another, species / organism;

(b) DNA / RNA / nucleic acid;

[1]

- (c) (i) testosterone; R spellings with 'oge'
  - (ii) voice will break / AW;

hair on, chest / face / under arms / in pubic area / around sex organs; shoulders broaden; muscle develops;

penis enlarges; testes / scrotum, enlarge; A genitals, grow / enlarge

produce, sperm / seminal fluid / AW;

named behavioural change;

[max. 2]

[4]

(d) (i) (x axis) time / years / months;

(y axis) number of toads / number of individuals / population / AW;

R 'toads' unqualified A 'amount of toads'

S shaped curve:

put ticks and

crosses in a

column on

right hand side of

answer

exponential / log, phase labelled on straight part of curve (bracket or line);

(ii) (lack of) food / prey; A fewer scarab beetles ref. to habitat change or damage; change in temperature / global warming; ref. to pollution:

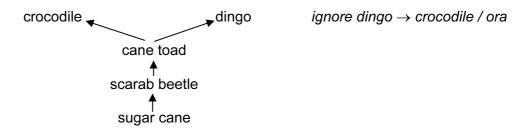
(bacterial) disease / parasite;

(lack of) breeding places;

shortage of water / drought;

[max. 1]

(e) (i) ignore references to virus



- arrows must point from food to feeder (even if incorrect organisms); i.
- all five organisms included in correct order with lines even if no arrows;

A if more organisms included

(ii) no other answers are acceptable (carnivore) cane toad + dingo + crocodile; (herbivore) scarab beetle; (producer) sugar cane;

[Total: 16]

[2]

[3]

Page 10	Mark Scheme	Syllabus
	IGCSE – May/June 2007	0610

1 (a) (i) P = red (blood) cell / erythrocyte / red corpuscle; R RBC

Q = lymphocyte / T cell / B cell / monocyte;

R = phagocyte / granulocyte / neutrophil / polymorph;

(ii) max. 3 for either **Q** or **R** allow ecf rules as follows:

if  ${\bf Q}$  is identified as phagocyte and  ${\bf R}$  as lymphocyte accept correct functions for the names

if  $\bf Q$  is identified as phagocyte and  $\bf R$  as lymphocyte with functions as below – then allow to max. 4

If no names given in (i) allow functions as given below

ref. to, fighting disease / defence against disease; A once only

A destroy / kill, pathogen / named pathogen / bacteria / antigen / foreign body

R 'kill, infections / diseases'

(Q)

releases / produces / AW, antibodies;

ref. to specificity;

any function of antibodies;

agglutination / described e.g. 'clumping' of bacteria

causing bacteria to burst / lysins

neutralising toxins / antitoxins

preventing viruses entering cells

immobilising bacteria

(R)

ingest / engulf / surround, bacteria / AW; R 'eats' ref. to digestion of bacteria / AW;

[max. 4]

- (b) (i) 1 idea that the body recognises transplanted skin as, foreign / different / harmful;A ref. to recognition of antigen(s)
  - 2 idea of the response of the immune system; e.g. 'immune system attacks...'
  - 3 further detail;

e.g. white cells / named white cells, migrate to transplanted skin

ref. to antibodies

white cells attach to, foreign / transplanted, cells / tissue

foreign / transplanted, cells, killed / destroyed / AW

ignore ref to blood groups

[max. 2]

(ii) ref. to means of protecting body from, foreign organism / disease / pathogen / parasites / AW; A 'attacks'

(iii) the body is unable to fight other infections / AW;

[1]

A the body is more prone to developing, cancer / tumours

A 'there is no immunity against...'

A 'unable to fight pathogens'

	Pac	ge 11	1	Mark Scheme	Syllabus
		, · ·		IGCSE – May/June 2007	0610
2	(a)	(i)	accept other valid responses – must be long-term and not behavioural / so		not behavioural / social
			10	liver, damage / failure / disease / cirrhosis; R dest brain damage / loss of brain cells / loss of neurones cancer of correct named part of body; mouth / pharynx / oesophagus / gut / pancreas stomach ulcers; heart disease / stroke / AW; high blood pressure / hypertension; alcoholism / addiction / dependence / tolerance; (risk of) damage, to fetus / pregnant woman's baby e.g. low birth weight / poor mental developmen increased risk of miscarriage; malnutrition / named deficiency disease(s); obesity / weight gain;	/ liver / breast / fetal alcohol syndrome / AW;
			12	loss in weight / wasting;	[max. 2]
		(ii)	(500	$0 \times 2 = 1000 \text{ (cm}^3);$	[1]
	(b)	(i)	(son	rients are) large molecules / need to be small molection A complex / simple, molecules ne nutrients are) insoluble / need to be soluble; at pass through, intestine wall / capillary wall; R ref. to absorption unqualified by wall(s)	eules ; [max. 2]
		(ii)	sma	ıll intestine / ileum / villi; A duodenum	[1]
		. ,		acids / glycerol / maltose / peptides / AW; R fat /	
	(c)	(i)	x 9.0	0 (%);	[1]
		(ii)	rele	olood alcohol content of blood increases, so does rist vant comment on part of graph; of figures; little increase in risk up to, 0.05 / 0.075, g 100 cm <sup>-3</sup> greater increase in risk above, 0.05 / 0.075, g 100 ccomparative use of figures – must use figures from	cm <sup>-3</sup>
		(iii)	2 3 4 5 6 7 8 9	<pre>depressant; slows down nerve impulses; R 'signals' / 'messag slows down / increases, reaction / response, time(s     A ref to reflexes R reaction time decreases e.g. for stimulus or response – traffic lights / braking blurred / double / impaired / poor, vision AW; poor / lack of, co-ordination / AW; A dizziness overconfidence / poor decision making / memory im poor judgment (of distances); sleep / drowsiness / less conscious / AW; poor concentration / less aware;</pre>	); g / swerving / stopping / AW;

s.com

(a)			14		- YA
(a)			I	GCSE – May/June 2007 06	10
	(i)			s / vibrissae; <b>A</b> teat / nipple / breast / AW na(e); <b>A</b> ear flaps	bus er 10 //e young' / AW;
	(ii)	swea feed man four three diap red b neod seve exte	at glands; ing of young v nmary glands, types of teeth e, bones in (m hragm; blood cells with cortex; en neck verteb rnal testes;		
(b)	(i)		t conditions) lanation)	bright / AW narrow / small, pupils ; <b>A</b> enlarged iris	[2]
	(ii)	less rece allow more	light enters ey ptors / retina / <b>R</b> 'damage to v ecf if (b)(i) in e light enters e	ncorrect	
(c)	ref.			nt / <u>only</u> rods <b>;</b> no, yellow spot / fovea	[1]
(d)	cilia sus lens less	ary bo penso s is, n s refra	ody / ciliary mu ory ligament(s nade thin(ner) action of light;	) on, fovea / retina; <b>R</b> 'picture' scles, relax; <b>R</b> 'cilia muscle' ) becomes taut / AW e.g. 'pulled'; <b>R</b> 'contract' / less convex / flat(ter) / AW; <i>ignore</i> long <b>A</b> bending, correct ref to focal length the iris is responsible for shape of lens	, 'stretched'
(e)	R c	hange intains ventic	e in iris for der s natural habit on of extinctior	oth of field (would not change in this bright light) eat / AW; e.g. prevent, human interference / do	-
	toui mai mai mai ava	rism / intain intain intain ilable	economic rea (bio)diversity , gene, pool / o , food chains / e for scientific s	ison;; ; diversity; <b>A</b> ref to source of genes / alleles balanced ecosystems;	

[Total: 13]

#### Second variant Mark Scheme

WWW. Papa Cambridge.com Page 13 Mark Scheme **Syllabus** IGCSE - May/June 2007 0610

(a) (i) chloroplast; R chlorophyll

(ii) absorbs light / AW; e.g. light energy → chemical energy photosynthesis / equation / described; e.g. 'to make glucose' absorption of carbon dioxide; production of, starch / sucrose; R 'food'

[max. 2]

- (b) (i) ref. to enabling leaf to float / buoyancy; ref to diffusion (of gases); A movement access to, carbon dioxide; access to, oxygen; ref. to better access to light;
  - (ii) accept converse arguments

stomata allow, carbon dioxide / oxygen / gases, to diffuse into / enter, leaf; water would enter (leaf) through stomata; carbon dioxide less able to enter; leaves would, not float / sink; carbon dioxide diffuses faster through air than through water / AW; [max. 2]

(c) roots have access to oxygen; ref. to (aerobic) respiration; to provide, energy / ATP;

> A 'active uptake uses energy' R 'make / create, energy' needed for active uptake of, minerals / nutrients / salts / ions / AW;

[max. 3] [Total: 10]

Page 14	Mark Scheme	Syllabus
	IGCSE – May/June 2007	0610

5 (a) idea that gene(s) are transferred; A genetic information / DNA R chromosome from one, species / organism, to another, species / organism;

- (b) DNA / RNA / nucleic acid;
- (c) (i) testosterone; R spellings with 'oge'

[1]

(ii) voice will break / AW; hair on, chest / face / under arms / in pubic area / around sex organs; shoulders broaden; muscle develops; penis enlarges; testes / scrotum, enlarge; A genitals, grow / enlarge produce, sperm / seminal fluid / AW;

[max. 2]

[4]

(d) (i) (x axis) time / years / months;

(y axis) number of toads / number of individuals / population / AW; put ticks and

named behavioural change;

R 'toads' unqualified A 'amount of toads'

S shaped curve:

crosses in a

column on

right hand side of

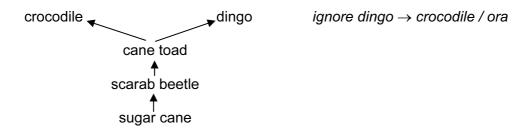
answer

exponential / log, phase labelled on straight part of curve (bracket or line);

(ii) (lack of) food / prey; A fewer scarab beetles ref. to habitat change or damage; change in temperature / global warming; ref. to pollution: (bacterial) disease / parasite; (lack of) breeding places; shortage of water / drought;

[max. 1]

(e) (i) ignore references to virus



- arrows must point from food to feeder (even if incorrect organisms); i.
- all five organisms included in correct order with lines even if no arrows;

A if more organisms included

[2]

(ii) no other answers are acceptable (carnivore) cane toad + dingo + crocodile; (herbivore) scarab beetle; (producer) sugar cane;

[3]

Page 15	Mark Scheme	Syllabus
	IGCSE – May/June 2007	0610

6 (a) (i) accept converse argument

(more) black moths eaten (by, predators / consumers);

(because) black moths, are not camouflaged / do not 'blend in' / AW;

(ii) either

more black moths would be caught; A numerical answer – see Table 5.1

black moths have better camouflage / AW;

accept converse argument

or

less of both varieties recaptured;

death due to the pollution;

[max. 2]

[2]

(b) (i) (first heading) phenotype; (second heading) genotype;

(ii) (dominant wing colour) pale / speckled; A white [1]

(explanation)

(pale / speckled) appears when, the dominant allele / **G**, is present; in, heterozygous / **Gg** (moths);

accept black only appears when, homozygous / gg / AW;

[max. 1]

- (c) 1 <u>discontinuous</u> variation;
  - 2 (wing colour determined by) a, gene / few genes; A ref to alleles
  - 3 black is recessive / pale is dominant;
  - explanation of inheritance; must include ref. to, terms / genotypes (black) inherited when parents are, homozygous recessive / gg, or heterozygous (pale) inherited when only one parent has, dominant allele / G / AW;
  - **5** ref to, sexual reproduction / meiosis; **A** mating / breeding / fertilisation [max. 3]

[max.

# Second variant Mark Scheme

Www. PapaCambridge.com **Syllabus** Page 16 Mark Scheme IGCSE - May/June 2007

(d)

accept other letters

proportion

- ignore any row headings in candidate answers
- answer may be given with a Punnett square
- gametes may be accepted in the Punnett square even if not labelled as such
- gametes do not have to be circled
- accept contents of Punnett square as F<sub>1</sub> genotypes
- allow ecf if incorrect parental genotypes but only for gametes and F₁ to max 2
- allow ecf if no genotype for parent and gametes are wrong allow F<sub>1</sub> and phenotype to max 2

Χ

Gg;

g)

gg;

black;

G

Gg

put ticks and crosses in a column on right hand side of answer

genotype of parents Gg gametes g)  $F_1$ GG Gg phenotypes pale pale

lines must be correct for F<sub>1</sub> genotype mark

0610

pale

0.25 / 1/4 / 25% / 1 in 4;

A 1 black to 3 pale but (R) 1 in 3 or 3:1

[5]

ktrapapers.com

(e) (i) mutation; [1]

(ii) UV light / (ionising) radiation / X rays / (named radioactive) chemical(s); A nuclear fall out

[max. 1]