

UNIVERSITY OF CAMBRIDGE INTERNATIONAL EXAMINATIONS International General Certificate of Secondary Education

Tidge Con

_	
_	
_	
_	
_	

NAME					
CENTRE NUMBER			CANDIDATE NUMBER		

BIOLOGY 0610/02

Paper 2 Core May/June 2007

1 hour 15 minutes

Candidates answer on the Question Paper.

No Additional Materials are required.

READ THESE INSTRUCTIONS FIRST

Write your Centre number, candidate number and name on all the work you hand in.

Write in dark blue or black pen.

You may use a pencil for any diagrams or graphs.

Do not use staples, paper clips, highlighters, glue or correction fluid.

DO **NOT** WRITE IN ANY BARCODES.

Answer all questions.

At the end of the examination, fasten all your work securely together.

The number of marks is given in brackets [] at the end of each question or part question.

For Examiner's Use				
1				
2				
3				
4				
5				
6				
7				
8				
9				
10				
Total				

This document consists of 19 printed pages and 5 blank pages.



(a) Figs. 1.1 – 1.4 show organisms or parts of organisms (not drawn to scale).



Fig. 1.1

('')	your choice.	a monocotyledon lear. State one reason	101
			 [1]
	50 mm		
	C	D	

Fig. 1.2

(ii) State which of the drawings shows an annelid. State one reason for your choice.

[1]

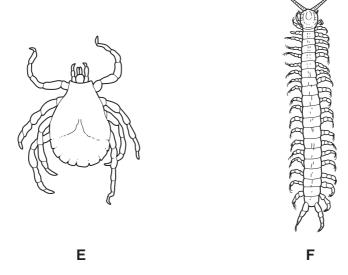


Fig. 1.3

(iii)	State which of the drawings shows an arachnid. State one reason for your choice) .
		••••
		[1]
	G H	
	Fig. 1.4	
(iv)	State which of the drawings shows a crustacean. State one reason for yo choice.	ur

(b)	The length of the drawing of worm C , in Fig. 1.2, is shown. worm is 5 mm. Calculate the magnification of this drawing. Sho		100
	magnification	[2]	
		[Total: 6]	

BLANK PAGE

Fig. 2.1 shows a flower of a dicotyledon.

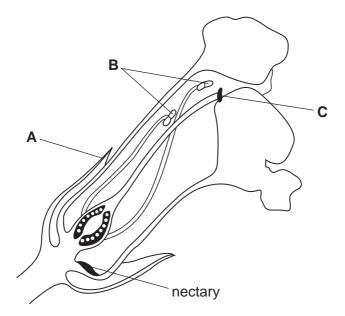


Fig. 2.1

(a)	Name parts A and B , shown on Fig. 2.1.
	A
	B[2]
(b)	State the function of part C .
	[1]
(c)	The flower shown in Fig. 2.1 is insect pollinated. Describe how two features, visible in Fig. 2.1, would be different in a wind pollinated flower.
	1
	2
	[2]

(d) Complete Table 2.1 by placing a tick (✓) in the boxes to show which processes during the reproduction of flowering plants and which happen during the reproduction of humans.

Table 2.1

process	flowering plants	humans
fertilisation		
germination		
implantation		
pollination		
sexual intercourse		

[2]

(e)	(i)	While visiting a new region of forest a student found an unknown plant.
		Hanging from it were some structures with bright red outer coverings.
		These contained some soft fleshy tissue. In this tissue were many seeds with hard outer coats.
		Suggest, with reasons, how these seeds might be dispersed.
		method of dispersal
		reasons
		[3]
	(ii)	Suggest which conditions in the forest would allow these seeds to germinate and grow into young plants.

[Total: 13]

3 (a) Fig. 3.1 shows the variation in the height of human adults in an African population

8

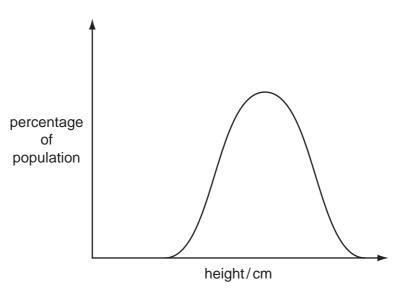


Fig. 3.1

State the type of variation shown by this data.

[1]

%




Fig. 3.2

(ii) Complete the following sentence.

Height is controlled by environment and by genes but human blood groups	
are controlled only by	

(c)

Sor	metimes human characteristics are altered by mutations.	
(i)	Define the term <i>mutation</i> .	
		[1]
(ii)	Suggest two factors that could increase the rate at which mutations occur.	
	1	

[Total: 7]

[2]

[1]

The table shows the a destruction during the	-	10 Its in some parts of the wo	annual percentage rate of destruction	For iner's
region of the world	area of forest in 2000 / km²	area destroyed each year 1990 – 2000 / km²	annual percentage rate of destruction	Se Con
А	697 000	13 000	1.8	13
В	1 389 000	18 000	1.3	
С	2 154 000	15 000	0.7	
D	117 000	2 000	1.7	•
Е	434 000	12 000	2.8	
F	8 399 000	84 000	1.0	

(a)	(i)	State which region had the greatest area of forest destroyed each year.	
			[1]
	(ii)	State which region had the highest annual percentage rate of destruction.	
			[1]
	(iii)	Use the data to suggest what the area of tropical forest in Region F will be in 210)0.
			[1]
	(iv)	Predict which region will have the smallest area of forest in the year 2010.	
			[1]
(b)		pical forests produce a large mass of dead vegetation each year which composed.	is
	(i)	Name one type of microorganism that decomposes this dead plant matter.	
			[1]
	(ii)	Name two substances that are released during decomposition that benefit to plants in the forest.	the
		1	
		2	[2]

(c)	Tropical forest is often cleared to provide ground for crop growth. However, after three years, this land has to be abandoned and a new area is cleared. Suggest we new area is needed after about three years of crop growing.	Brie
	[3]	

[Total: 10]

5 Fig. 5.1 shows the carbon cycle. The arrows represent the various processes that N in the cycle.

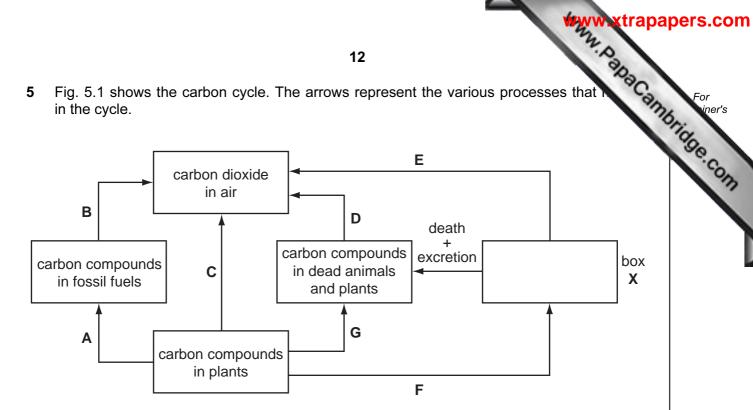


Fig. 5.1

(a) (i)	Complete the diagram by filling in box X .	[1]
(ii)	State the letters of two arrows that represent respiration.	
	and	[2]
(iii)	State the letter of the arrow that can only represent combustion in this cycle.	
		[1]
(iv)	State the letter of the arrow that represents the process in the cycle that tak millions of years to happen.	œs
		[1]
(b) (i)	Photosynthesis is not shown on the diagram. Draw an arrow on Fig. 5.1 represent photosynthesis and label it P .	to [1]
(ii)	Write a word equation for photosynthesis.	
		[2]
	[Total:	: 8]

BLANK PAGE

Fig. 6.1 shows a plant cell from a leaf.

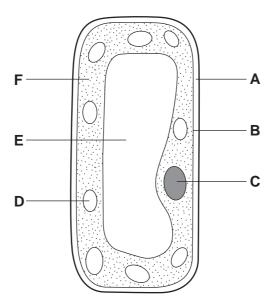


Fig. 6.1

(a)	State the letters for the three parts of this cell that only occur in plant cells.	
	letters , and [3	3]
(b)	State two differences in structure between this leaf cell and a root hair cell.	
	Explain the reason for each difference.	
	difference	
	reason	
		••
	difference	
	reason	••
	[4	<u></u> [[

(c)	(i)	Describe one difference that exists between a red blood cell and a typical cell.	Call
			[1]
	(ii)	State an advantage of this feature in a red blood cell.	
			נין
		[Total:	91

7	A student investigated the effect of changing pH on the rate of reaction of a	dig
	enzyme.	

	ı	www.xtrapapers.co	m
	16	1.70	
A student investigated the effect of char enzyme.	nging pH on the rate o	of reaction of a dig	
(a) Define the term enzyme.		Tageco	1
		[2]	1

Table 7.1 shows the results of this investigation.


Table 7.1

рН	1	2	3	4	5	6	7
rate of reaction / arbitrary units	10	15	9	6	3	1	0

(b) Plot the results as a line graph on Fig. 7.1.

[3]

rate of reaction /arbitrary units



рΗ

Fig. 7.1

(c)	Suggest where in the human digestive system this enzyme would have been active. [1]	THE .
(d)	The investigation at pH 3 was repeated but the enzyme was boiled before its use. Suggest how and why the results would have been different.	Ì
	[2]	
	[Total: 8]	

(a)	Describe and explain the importance of iron and vitamin D in the diet.
	[3]
(b)	If you do not have a balanced diet you may suffer from malnutrition.
	State two effects of malnutrition, not including minerals and vitamins.
	For each effect explain how it is caused.
	[4]
	[Total: 7]

Homeostasis is the maintenance of a constant internal environment, including a constant body temperature.
(a) Suggest why it is important that the body temperature of humans is kept constant.
[2]
(b) Describe and explain the effect of sweating in maintaining human body temperature.
[4]
[Total: 6]

10 (a) Water is lost from leaves by transpiration	on.
---	-----

(i)	Name the structures through which most water vapour is lost from a leaf.	
		[1]
(ii)	Name the tissue that water flows through in the stem to reach a leaf.	
		[1]

(b) Fig. 10.1 is a graph showing the rate of water loss by a number of similar leafy shoots under different conditions.

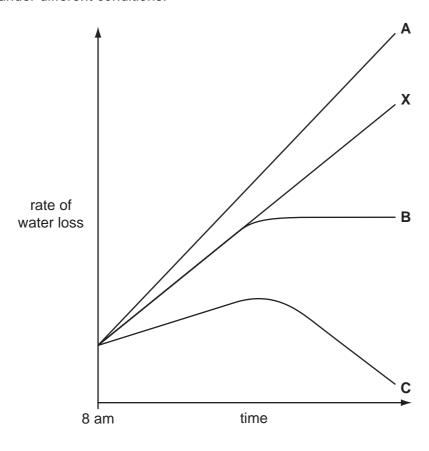


Fig. 10.1

Graph line ${\bf X}$ shows the rate of water loss by a shoot in slow moving air as the temperature increases from 8 am onwards.

(i)	Suggest which line would show the rate of water loss of a shoot in fast moving air
	as the temperature increases from 8am onwards.

line	
Explain your choice.	
explanation	
	[2]

(11)	an airtight plastic bag at 8 am.	For iner
	line	Tage
	Explain your choice.	18
	explanation	
		2]
	[Total: 6) []

BLANK PAGE

Www.xtrapapers.com

BLANK PAGE

Www.xtrapapers.com

BLANK PAGE

Permission to reproduce items where third-party owned material protected by copyright is included has been sought and cleared where possible. Every reasonable effort has been made by the publisher (UCLES) to trace copyright holders, but if any items requiring clearance have unwittingly been included, the publisher will be pleased to make amends at the earliest possible opportunity.