


## UNIVERSITY OF CAMBRIDGE INTERNATIONAL EXAMINATIONS International General Certificate of Secondary Education

State Con



CANDIDATE NAME

CENTRE NUMBER CANDIDATE NUMBER

BIOLOGY 0610/06

Paper 6 Alternative to Practical

October/November 2007

1 hour

Candidates answer on the Question Paper

No Additional Materials are required.

## **READ THESE INSTRUCTIONS FIRST**

Write your Centre number, candidate number and name on all the work you hand in.

Write in dark blue or black pen.

You may use a pencil for any diagrams or graphs.

Do not use staples, paper clips, highlighters, glue or correction fluid.

DO **NOT** WRITE IN ANY BARCODES.

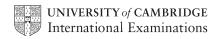
Answer all questions.

At the end of the examination, fasten all your work securely together.

The number of marks is given in brackets [ ] at the end of each question or part question.

For Examiner's Use				
1				
2				
3				
Total				

This document consists of 9 printed pages and 3 blank pages.



A protein is used to hold other chemicals onto the clear plastic backing of photograph 1 as shown in Fig. 1.1.

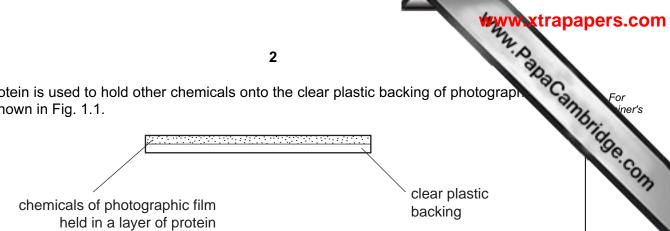


Fig.1.1

Trypsin is an enzyme which will digest the protein so that the coating on the photographic film is removed and the film becomes clear.

Table 1.1 shows the results obtained by two students who investigated the effect of pH on the activity of this enzyme. They made up the solutions, set up the experiment and timed how long the enzyme took to digest the protein and clear the film.

Table 1.1

рН	time for the protein to be digested / mins					
μ	student 1	student 2				
2	12.0	14.0				
4	8.0	9.0				
6	2.0	3.0				
8	0.5	1.0				
10	8.0	9.0				

n. For iner's (a) (i) Plot the results obtained by **student 2** in the form of a suitable graph. [5] (ii) Describe and explain the effect of pH on the activity of the enzyme.


[5]

	4 Suggest reasons for the difference in the results for the two students.	apers.c
b) (i)	Suggest reasons for the difference in the results for the two students.	Bridge !
	[3]	18
(ii)	If you were to carry out this investigation, describe what steps you would take to ensure that your results were as reliable and valid as possible.	
	[5]	
	[Total:18]	

**BLANK PAGE** 

5

**2** Fig.2.1 shows the lower surface of a dicotyledonous leaf.



Magnification ×1

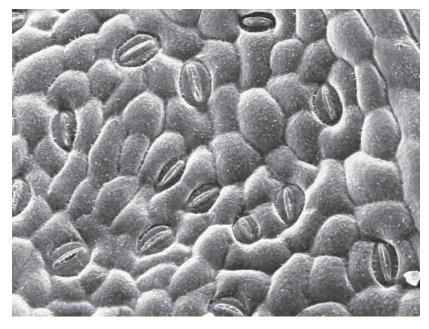
Fig. 2.1

(a) Make a labelled drawing of the leaf in Fig. 2.1. Your drawing should be the same size as that shown in Fig. 2.1.

(b) (i) Calculate the surface area of this leaf in Fig.2.1 to the nearest cm<sup>2</sup>.

	cm <sup>2</sup>	[1]
(ii)	Describe how you obtained an answer that was as accurate as possible.	
		[2]

(c) Fig. 2.2 shows the detail of part of the lower surface of a similar leaf.



Magnification ×145

Fig. 2.2

- (i) On Fig. 2.2, label **two** different types of cell. Use ruled label lines. [2]
- (ii) On Fig. 2.2, put a circle around **two** of the cells where chloroplasts are normally present. [1]

(d)	Suggest how you could determine the number of stomata present on one surface whole leaf.	STIDE
	[4]	
	[4]	

[Total: 14]

3 Some seeds were obtained by breeding a pair of tobacco plants.
Seeds from a single packet of these tobacco seeds were germinated in two dishes labs.
A and B. Fig. 3.1 shows the germinating tobacco seeds.

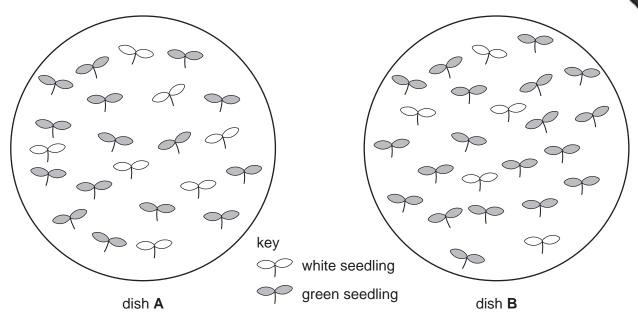


Fig. 3.1

(a) Count the number of green seedlings and the number of white seedlings on the two dishes A and B and complete Table 3.1.

Table 3.1

dish	number of seedlings					
uisii	green	white				
А						
В						
total						

[3]

(b)	Using the total numbers in Table 3.1, suggest and explain what these results indicate about the inheritance of the green pigment.						

(c)	Suggest and flowers.			to grow		For iner's
						G. COM
		 		 	[3]	

[Total: 8]

11

**BLANK PAGE** 

12

**BLANK PAGE** 

Www.xtrapapers.com

Copyright Acknowledgements:

Question 2 Fig. 2.2 © ANDREW SYRED / SCIENCE PHOTO LIBRARY.

Permission to reproduce items where third-party owned material protected by copyright is included has been sought and cleared where possible. Every reasonable effort has been made by the publisher (UCLES) to trace copyright holders, but if any items requiring clearance have unwittingly been included, the publisher will be pleased to make amends at the earliest possible opportunity.