

No Additional Materials are required.

## **READ THESE INSTRUCTIONS FIRST**

Write your Centre number, candidate number and name on all the work you hand in.

Write in dark blue or black pen.

You may use a pencil for any diagrams or graphs.

Do not use staples, paper clips, highlighters, glue or correction fluid.

DO NOT WRITE IN ANY BARCODES.

Answer all questions.

At the end of the examination, fasten all your work securely together.

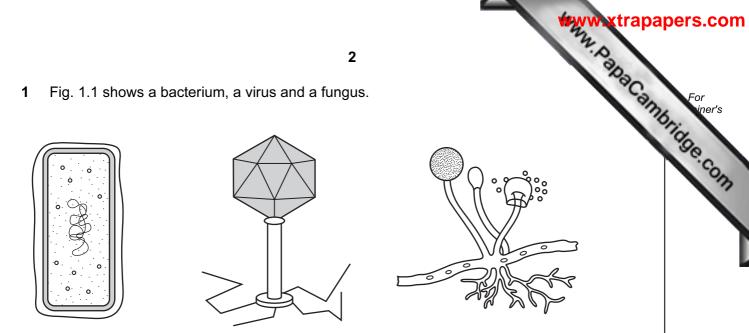
The number of marks is given in brackets [ ] at the end of each question or part question.

For Examiner's Use		
1		
2		
3		
4		
5		
6		
Total		

This document consists of 17 printed pages and 3 blank pages.



1 Fig. 1.1 shows a bacterium, a virus and a fungus.



not to scale

Fig. 1.1

(a) Complete the table to compare the three organisms shown in Fig. 1.1 by using a tick  $(\checkmark)$  to indicate if the organism shows the feature, or a cross (X) if it does not. The first row has been completed for you.

feature	bacterium	virus	fungus
produces spores	х	х	$\checkmark$
hyphae			
capsule			
nucleus			

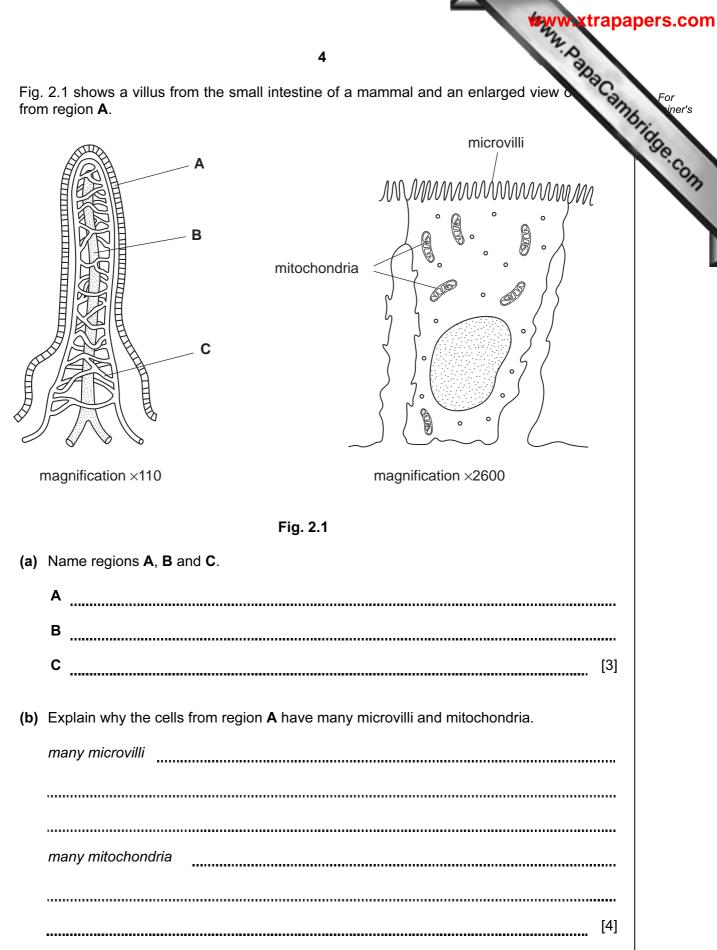
[3]

(b) Explain how the fungus shown in Fig. 1.1 is adapted to obtain its food.

..... ..... ..... [3] 

	www.xtrapa	pers.com
	3	
(c)	Explain how the fungus spreads to new sources of food.	For iner's
		higg
		COM .
	[2]	
	[Total: 8]	

Fig. 2.1 shows a villus from the small intestine of a mammal and an enlarged view 2 from region A.



(c) The Food Standards Agency in the UK defines a food additive as:

Www.papaCambridge.com 'any substance intentionally added to food for a specific function that is not normal eaten as a food or used as a characteristic ingredient in food.'

Some additives are naturally occurring substances, but others are man-made. Some additives have been identified as a risk to people's health.

(i) State two benefits of using food additives in processed foods. 1. \_\_\_\_\_ ..... 2. ------[2] (ii) State four possible risks to health that have been linked to food additives.

..... [4] .....

[Total: 13]

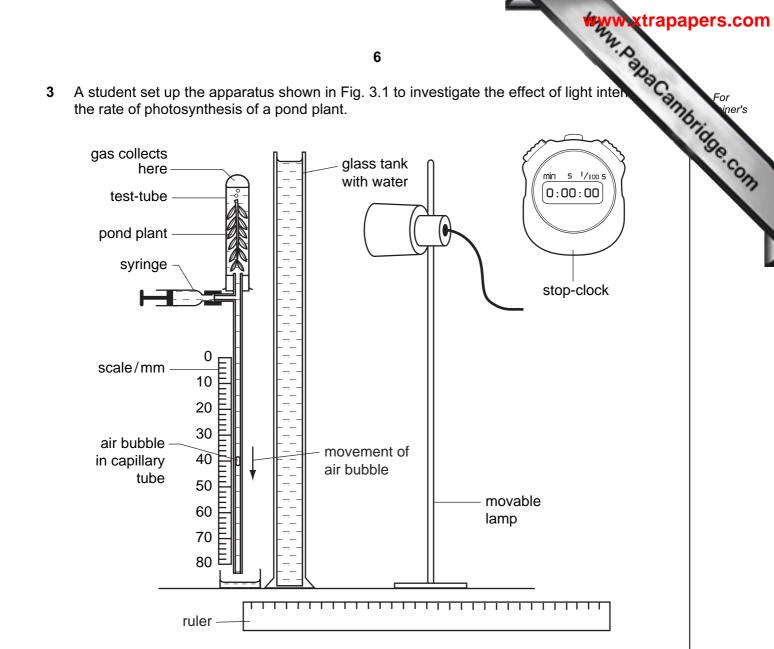


Fig. 3.1

The student maintained the temperature at 20  $^{\circ}$ C and measured the distance travelled by the air bubble in the capillary tube for a period of five minutes on three occasions for each light intensity.

The student's results are shown in Table 3.1 on page 8.

		www.xtrapa	pers.com
		7	
(a)	(i)	7 Explain why the student included the glass tank and the syringe in the apparent glass tank	For viner's
		glass tank	idge.c
		svringe	SIL
		[2]	
	(ii)	Explain why the air bubble moves down the capillary tube.	
		[3]	

		www.xt	rapapers.com
	8	2. D	
	Table 3.1		For iner's
distance of lamp from pond plant / mm	distance travelled by air bubble / mm	rate of photosynthesis / mm per minute	For iner's Contractions
20	30	6.0	".com
30	26	5.2	
40	14	2.8	
50	7		
60	3	0.6	

[1]

(b) (i) Calculate the rate of photosynthesis when the lamp was 50 mm from the pond plant and write your answer in the table.

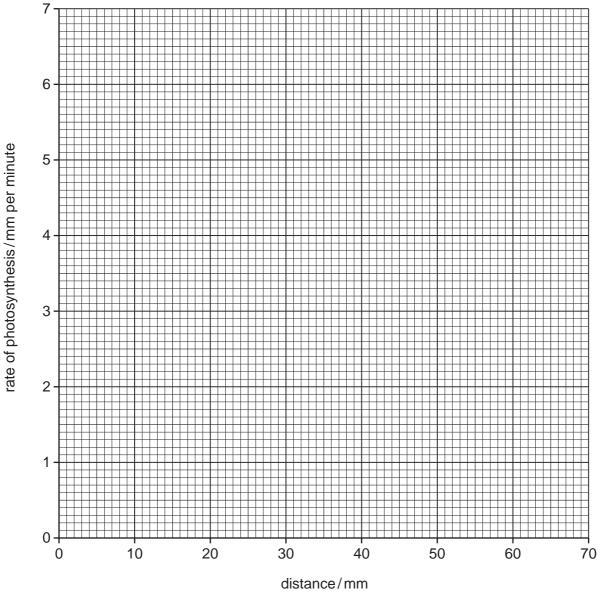
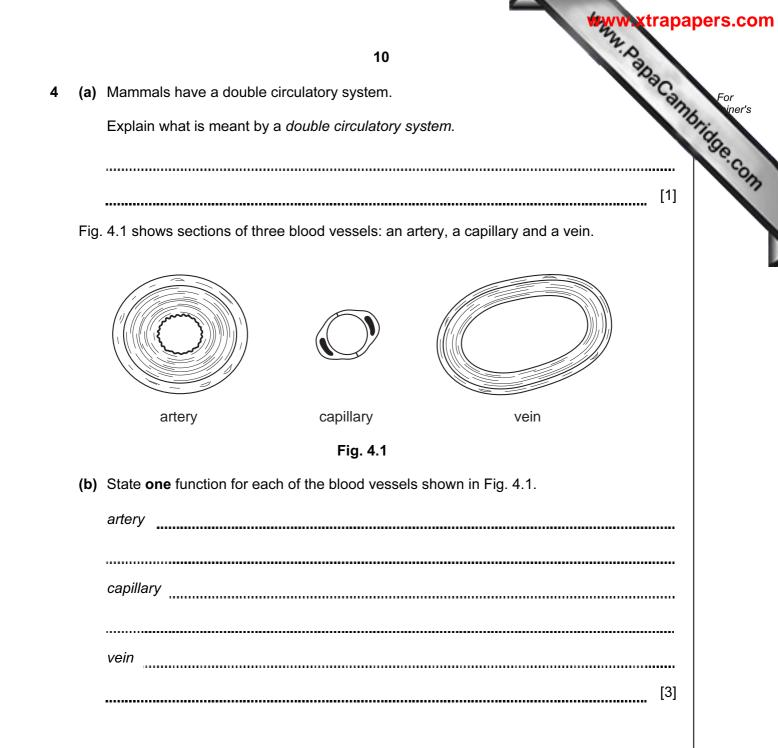


Fig. 3.2

- (ii) Plot the student's results from Table 3.1 on the axes on Fig. 3.2. Draw an appropriate line on the graph to show the relationship between distance of the lamp from the pond plant and the rate of photosynthesis.
- en sis. (c) (i) Using the graph to help you, predict the results that the student would get if the lamp was positioned 15 mm and 70 mm from the pond plant.

	15 mm	mm per minute	
	70 mm	mm per minute	[2]
(ii)		he rate of photosynthesis <b>decreases</b> as the distance of the lar plant increases.	np
			[3]

[Total: 13]



	11 III	
(c)	Explain how the structure of the artery shown in Fig. 4.1 is adapted to its function	For
	11 Explain how the structure of the artery shown in Fig. 4.1 is adapted to its function	iner's
		COM
		1
	[4]	
(d)	Explain how valves help the transport of blood in veins.	
	[2]	
	[Total: 10]	

(a) Four definitions of terms used in genetics are shown in Table 5.1. 5

## Table 5.1

12 Four definitions of terms used in genetics are shown Table 5.1	in Table 5.1.	oaba Cambridg
definitions	terms	
the outward appearance of an organism		
a length of DNA that codes for a protein		
having one set of chromosomes		
type of nuclear division which gives daughter nuclei that are genetically identical		

For each of the definitions, select an appropriate term from the list and write it in the box provided.

chromosome	genotype	mitosis
diploid	haploid	mutation
dominant	heterozygous	phenotype
gene	homozygous	recessive

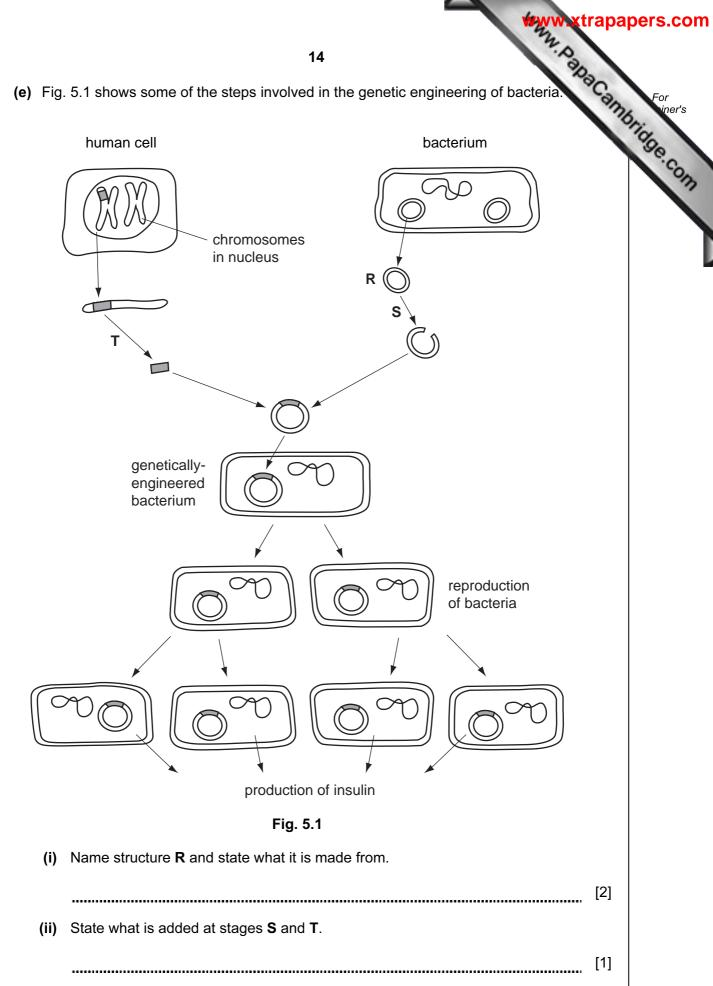
[4]

(b) A couple who have blood groups A and B have four children. Each child has a different blood group.

Use the space below to draw a genetic diagram to show how this is possible. Use the symbols,  $I^A$ ,  $I^B$  and  $I^o$ , for the alleles.

parental blood groups	Α	×	В	
parental genotypes		×		
gamete genotypes				
children's genotypes	 			
children's blood groups	 			 [4]

	www.xtrapa	pers.com
	13	
	20	
(c)	Explain what is meant by <i>codominance</i> . You may refer to the genetic diagram help you with your answer.	For iner's
	13 Explain what is meant by <i>codominance</i> . You may refer to the genetic diagram help you with your answer.	age.co.
		133
		L
	[3]	
(d)	Insulin produced by genetically engineered bacteria first became available in 1982. Before 1982, insulin had been prepared from dead animal tissues.	
	Explain the <b>advantages</b> of using insulin produced by genetically engineered bacteria rather than insulin from dead animal tissues.	
	[3]	



[Total: 17]



**BLANK PAGE** 

## **QUESTION 6 STARTS ON THE NEXT PAGE**

		www.xtrapapers.com
	16	2.02
6	<b>6</b> (a) List four chemical elements that are found in proteins.	For iner's
	1	1930
	2.	Com
	3.	
	4.	[4]

Fig. 6.1 is a photograph of some root nodules from a pea plant, which is a type of legume.



Fig. 6.1

(b) Nodules like those in Fig. 6.1 develop on the roots of pea plants and other legumes when the soil is lacking in nitrate ions.

Explain what happens inside the nodule to help legume plants grow in soils lacking nitrate ions.

[3]

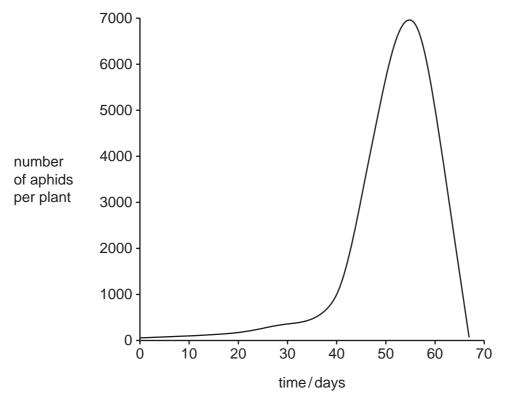
	-							
1	<u> </u>	After the n	and have h	een harvested	the plant	a ara plauaha	d hook into t	tha aail '
	(; )	апег ше о	еаѕ наче о	een narvesieo.	me olani	s are biouone		me son
۰.	-,	7 (1 CO ) (1 CO )						

	www.xtrapa	xtrapapers.com	
	17		
(c)	After the peas have been harvested, the plants are ploughed back into the soil.	For	
	17 After the peas have been harvested, the plants are ploughed back into the soil. Describe what happens in the soil to convert dead plant material into nitrate ions the plants can absorb.	bridge.	
		COM	
	[6]		
(d)	Nutrients in the soil can act as a limiting factor for crop growth.		
	List three <b>other</b> factors that may limit the growth of a crop plant.		
	1		
	2.		
	3[3]		

## **QUESTION 6 CONTINUES ON PAGE 18**

Www.PapaCambridge.com (e) The soya bean aphid is an insect pest of soya bean plants in North America aphids can show an exponential growth rate where populations can double in two three days under favourable conditions.

Fig. 6.2 shows the growth of soya bean aphids in a field in North America during the growing season.





Suggest why the population of aphids did not increase rapidly until about day 40.

..... [3] [Total: 19]



**BLANK PAGE** 

19



BLANK PAGE

20

Copyright Acknowledgements:

Fig. 6.1

(c) DR.JEREMY BURGESS / SCIENCE PHOTO LIBRARY.

Permission to reproduce items where third-party owned material protected by copyright is included has been sought and cleared where possible. Every reasonable effort has been made by the publisher (UCLES) to trace copyright holders, but if any items requiring clearance have unwittingly been included, the publisher will be pleased to make amends at the earliest possible opportunity.

University of Cambridge International Examinations is part of the Cambridge Assessment Group. Cambridge Assessment is the brand name of University of Cambridge Local Examinations Syndicate (UCLES), which is itself a department of the University of Cambridge.