

UNIVERSITY OF CAMBRIDGE INTERNATIONAL EXAMINATIONS International General Certificate of Secondary Education

BIOLOGY 0610/13

Paper 1 Multiple Choice October/November 2011

45 minutes

Additional Materials: Multiple Choice Answer Sheet

Soft clean eraser

Soft pencil (type B or HB is recommended)

READ THESE INSTRUCTIONS FIRST

Write in soft pencil.

Do not use staples, paper clips, highlighters, glue or correction fluid.

Write your name, Centre number and candidate number on the Answer Sheet in the spaces provided unless this has been done for you.

There are **forty** questions on this paper. Answer **all** questions. For each question there are four possible answers **A**, **B**, **C** and **D**.

Choose the one you consider correct and record your choice in soft pencil on the separate Answer Sheet.

Read the instructions on the Answer Sheet very carefully.

Each correct answer will score one mark. A mark will not be deducted for a wrong answer. Any rough working should be done in this booklet.



1	Which	structure	is found i	in a palisad	e cell but	not in a	a liver cell	?
---	-------	-----------	------------	--------------	------------	----------	--------------	---

- A cell membrane
- **B** central vacuole
- C cytoplasm
- **D** nucleus

2 What are the levels of organisation of

- the wall of a villus,
- the small intestine?

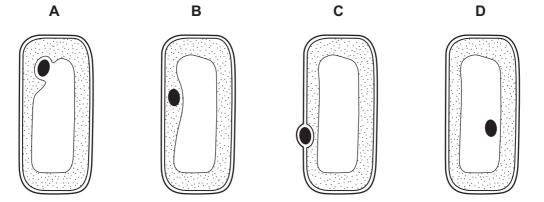
	wall of a villus	small intestine	
A cell		organ	
B cell		organ system	
C tissue		organ	
D tissue		organ system	

3 Which characteristic of living organisms is described by the following definition?

'The ability to detect changes in the environment and make responses'.

- **A** excretion
- **B** movement
- **C** respiration
- **D** sensitivity
- 4 Phloem is an example of
 - A a cell.
 - **B** a tissue.
 - C an organ.
 - **D** an organ system.

5 Which cell shows the position of the nucleus correctly?



6 Which animal is an annelid?

1	has legs	go to 2
	has no legs	go to 3
2	has six legs	organism A
	has eight legs	organism B
3	has a shell	organism C
	has no shell	organism D

- 7 What is the correct order of arthropod groups, from those with most legs to those with fewest legs?
 - **A** arachnids \rightarrow crustaceans \rightarrow insects \rightarrow myriapods
 - $\textbf{B} \quad \text{crustaceans} \rightarrow \text{myriapods} \rightarrow \text{insects} \rightarrow \text{arachnids}$
 - \mathbf{C} insects \rightarrow arachnids \rightarrow myriapods \rightarrow crustaceans
 - $\textbf{D} \quad \text{myriapods} \rightarrow \text{crustaceans} \rightarrow \text{arachnids} \rightarrow \text{insects}$
- 8 Root hair cells are found on plant roots.

Which feature would be present in a root hair cell but not a sperm cell?

- A cell membrane
- B cell wall
- **C** chloroplasts
- **D** cytoplasm

9 The diagram shows the action of amylase.

What is the function of the enzyme amylase?

- A breaks down the substrate into amino acids
- **B** changes the product into the substrate
- **C** increases the rate of starch breaking down into glucose
- **D** increases the rate of starch breaking down into maltose
- **10** Dietary fibre passes through several structures after leaving the stomach.

In which order does the dietary fibre pass through these structures?

- **A** duodenum \rightarrow ileum \rightarrow colon \rightarrow rectum
- **B** duodenum \rightarrow ileum \rightarrow rectum \rightarrow colon
- **C** ileum \rightarrow duodenum \rightarrow colon \rightarrow rectum
- **D** ileum \rightarrow duodenum \rightarrow rectum \rightarrow colon
- 11 Small molecules are used as the basic units in the synthesis of large food molecules.

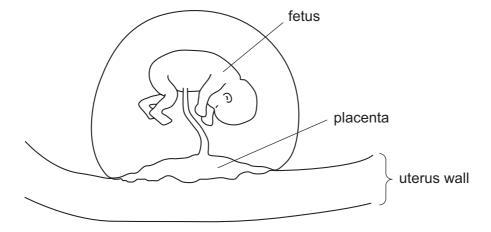
Which statement is correct?

- A Amino acids are basic units of carbohydrates.
- **B** Fatty acids are basic units of glycogen.
- **C** Glycerol is a basic unit of oils.
- **D** Simple sugar is a basic unit of protein.
- **12** What happens in osmosis?
 - A movement of solute molecules against their concentration gradient
 - B movement of solute molecules down their concentration gradient
 - **C** movement of water molecules against their concentration gradient
 - **D** movement of water molecules down their concentration gradient

13 The roots of plants take up nitrates from the soil.

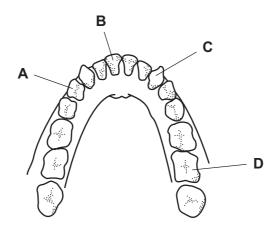
What are the nitrates used to make?

- A fat
- **B** glucose
- **C** protein
- **D** starch
- **14** The diagram shows a fetus attached by the placenta to the uterus wall of the mother.



By which process do all substances pass between the fetus and the mother in the placenta?

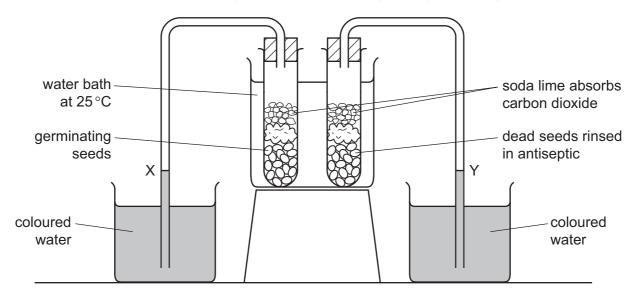
- A diffusion
- **B** nutrition
- C osmosis
- **D** respiration
- 15 Which is an incisor tooth?



16 A human digestive enzyme breaks down its substrate at a fast rate at 35 °C.

What would occur if the enzyme and substrate were kept at 75 °C?

- **A** The enzyme would stop working and be denatured.
- **B** The reaction would continue at the same rate.
- **C** The reaction would take place more quickly.
- **D** The reaction would take place more slowly.
- 17 An experiment is set up to investigate the uptake of oxygen by germinating seeds.



What happens to the levels at X and Y?

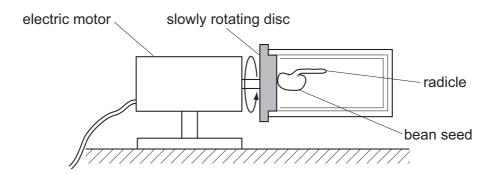
	X	Υ
Α	falls rises	
В	falls	unchanged
С	rises	falls
D	rises unchanged	

- **18** Which type of cells do **all** sense organs contain?
 - A ciliated
 - **B** effector
 - C mesophyll
 - **D** receptor

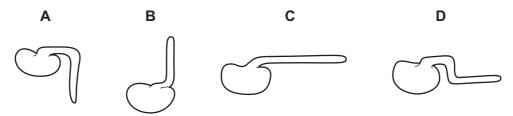
19 Which materials are excreted by kidneys and lungs?

	kidneys	lungs	
A carbon dioxide		carbon dioxide	
B carbon dioxide		urea	
C urea		carbon dioxide	
D urea		urea	

20 The diagram shows a germinated bean seed with a horizontal radicle. This is placed on a slowly rotating disc and is left for three days.

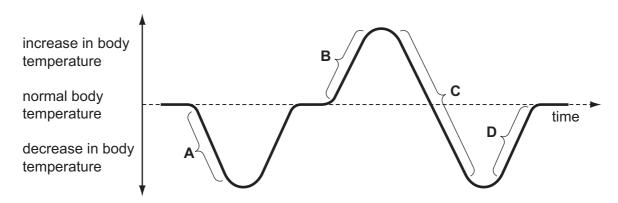


Which diagram shows the appearance of the radicle after three days?

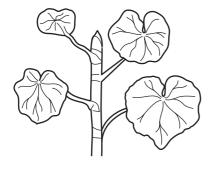


21 The graph shows the variation in a person's body temperature over a period of time.


Which temperature change is likely to cause most sweating?



- 22 Which group contains substances that are all carried in the blood?
 - A amino acids, carbon dioxide and cellulose
 - B glucose, glycogen and lactic acid
 - C oestrogen, oxygen and starch
 - D salts, testosterone and urea
- 23 The diagram shows a plant shoot and the same shoot six hours later.



plant shoot



same shoot six hours later

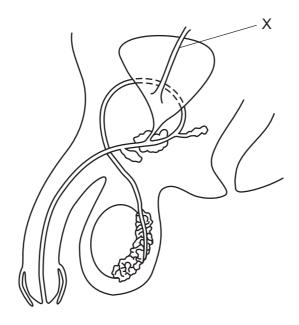
Which change in environmental conditions could cause this change in the appearance of the shoot?

- A a decrease in available water
- B a decrease in light intensity
- C a decrease in wind speed
- D an increase in humidity
- 24 Which process does **not** release carbon dioxide to the atmosphere?
 - A decomposition of animals
 - B photosynthesis of plants
 - **C** respiration of animals
 - D respiration of plants

25 In what form does a plant absorb and lose water?

	absorbs	loses
A liquid		liquid
В	liquid	vapour
C vapour		liquid
D	vapour	vapour

26 The diagram shows the male reproductive system.



What is the tube labelled X?

- A rectum
- **B** sperm duct (vas deferens)
- C ureter
- **D** urethra

27 The colour of a mouse's fur is controlled by a single pair of alleles.

A mouse with black fur was crossed with a mouse with white fur. All the offspring had black fur.

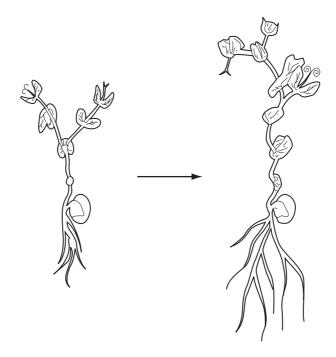
What would be the most likely ratio in several litters of offspring if two of these black offspring were crossed?

	black fur	white fur
Α	1	3
В	2	2
С	3	1
D	4	0

28 Which is **not** growth of an organism?

- A increase in dry mass
- **B** increase in the number of cells
- C permanent increase in size
- **D** swelling by absorbing water

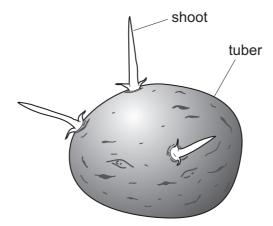
29 The diagram shows the early growth of a green plant.



What is occurring?

	1		1
	mitosis	development	
Α	✓	✓	key
В	✓	x	✓ = occurs
С	x	✓	x = does not occur
D	X	x	

30 The diagram shows a potato tuber that developed from the stem of a parent potato plant. Three shoots are starting to grow from the tuber.



How do the genotypes of the shoots compare with the genotypes of the tuber and of the parent?

- A They are all different.
- B They are all identical.
- **C** The shoots are identical to each other, but are different from the tuber and the parent.
- **D** The shoots are identical to the tuber, but are different from the parent.
- 31 The diagram shows a neurone.



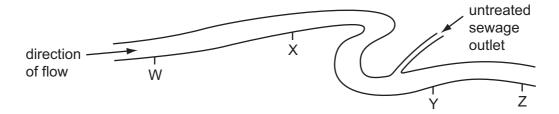
Which structures could be found at X and Y?

	Х	Y
Α	A brain inte	
В	brain	leg
С	eye hand	
D	D skin spinal con	

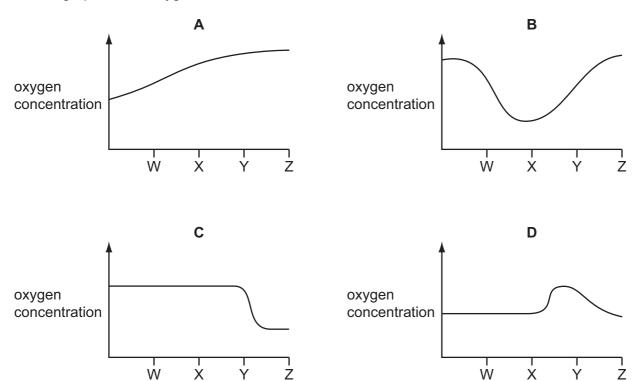
32 What are the chromosomes for the two sexes in human beings?

	female	male	
Α	XX	XY	
В	XX	YY	
С	XY	XX	
D	YY	XY	

33 The diagram shows four places on a river, where water samples were taken.

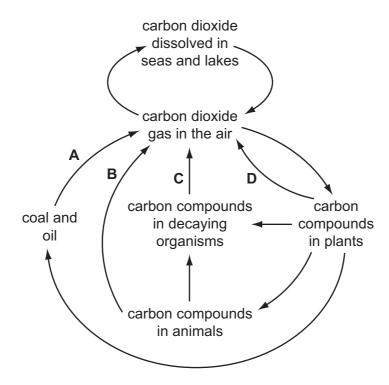


Which graph shows oxygen concentrations in the river?



34 The diagram shows the carbon cycle.

Which process produces carbon dioxide from substances made by photosynthesis millions of years ago?



35 Different pesticides were tested to see how poisonous they were to fish. Scientists found the concentration of pesticide that killed 50% of the fish within four days.

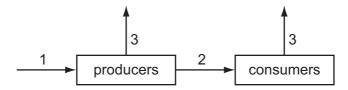
The table shows the results of the tests.

pesticide	concentration that killed 50% of the fish/p.p.m.	
DDT	0.03	
dieldrin	0.01	
malathion	12.20	
parathion	2.11	

Which pesticide was the most dangerous to the fish?

- A DDT
- **B** dieldrin
- **C** malathion
- **D** parathion

36 The diagram gives a simplified scheme for energy flow through an ecosystem.

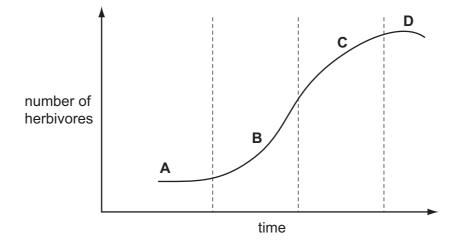


Which processes do the labelled arrows represent?

	1	2	3
Α	feeding	photosynthesis	respiration
В	feeding	respiration	photosynthesis
С	photosynthesis	feeding	respiration
D	photosynthesis	respiration	feeding

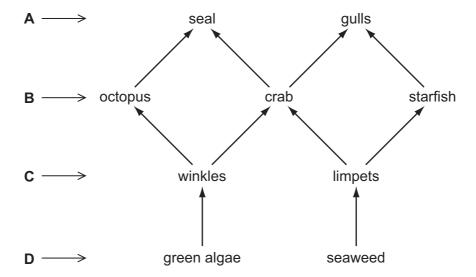
37 The graph shows the rate of growth for a population of herbivores.

Which is the exponential (log) phase in the growth of this population?

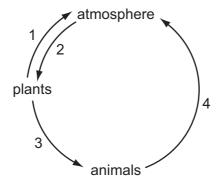


38 The diagram shows a food web.

At which level does energy from the Sun enter the food web?



39 The diagram shows part of the carbon cycle.



Which numbers represent excretion?

- **A** 1 and 2
- **B** 1 and 4
- C 2 and 3
- **D** 3 and 4

40 The food chain shows the number of animals relying on two bushes for their survival.

At which step in the food chain do the organisms have the greatest amount of energy?

A B C D

2 bushes with several → 150 snails → 10 small birds → 2 hawks thousand leaves

Permission to reproduce items where third-party owned material protected by copyright is included has been sought and cleared where possible. Every reasonable effort has been made by the publisher (UCLES) to trace copyright holders, but if any items requiring clearance have unwittingly been included, the publisher will be pleased to make amends at the earliest possible opportunity.

University of Cambridge International Examinations is part of the Cambridge Assessment Group. Cambridge Assessment is the brand name of University of Cambridge Local Examinations Syndicate (UCLES), which is itself a department of the University of Cambridge.