



# UNIVERSITY OF CAMBRIDGE INTERNATIONAL EXAMINATIONS International General Certificate of Secondary Education

CANDIDATE NAME					
CENTRE NUMBER			CANDIDATE NUMBER		
BIOLOGY				061	10/21
Paper 2 Core			Oc	tober/November	2011
				1 hour 15 mir	nutes
Candidates ans	swer on the Questi	on Paper.			
Additional Materials: ruler					

#### **READ THESE INSTRUCTIONS FIRST**

Write your Centre number, candidate number and name on all the work you hand in.

Write in dark blue or black pen.

You may use a pencil for any diagrams or graphs.

Do not use staples, paper clips, highlighters, glue or correction fluid.

DO **NOT** WRITE IN ANY BARCODES.

Answer all questions.

At the end of the examination, fasten all your work securely together.

The number of marks is given in brackets  $[\ ]$  at the end of each question or part question.

For Exam	For Examiner's Use		
1			
2			
3			
4			
5			
6			
7			
8			
9			
10			
Total			

This document consists of 20 printed pages and 4 blank pages.



2

### **BLANK PAGE**

**1** Fig. 1.1 shows a crab that is a member of the arthropod group.




Fig. 1.1

Crabs have a hard shell (carapace) that covers the head and thorax.

The abdomen is often folded under the body below the carapace.

All crabs have five pairs of legs.

(a) To which group of arthropods does the crab belong?

Tick  $(\checkmark)$  one box to show your answer.

arachnids	
crustaceans	
insects	
myriapods	

[1]

**(b)** Fig. 1.2 shows five crabs.

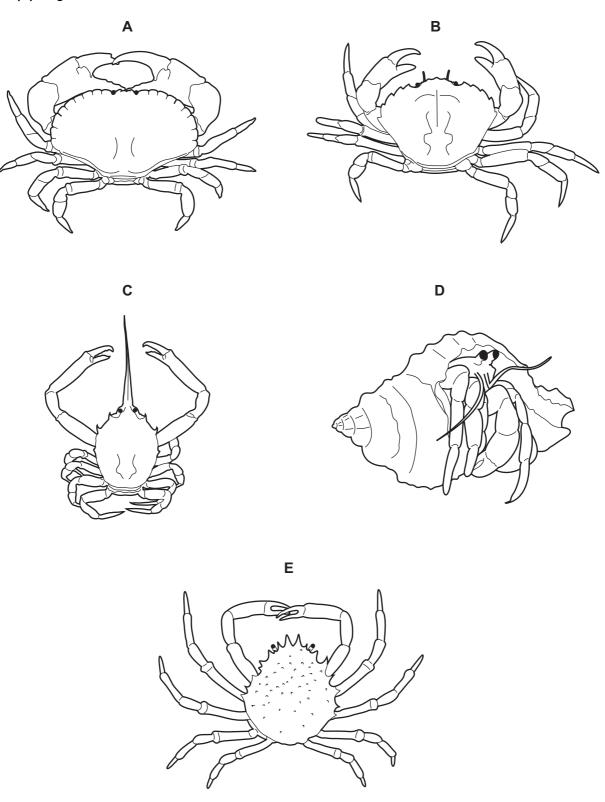


Fig. 1.2

Use the key to identify each of the crabs.

Write the name of each crab in the correct box in Table 1.1.

For Examiner's Use

## Key

	name of crab
(a) abdomen folded under carapace     (b) abdomen tucked inside mollusc shell	go to 2 Eupagurus
2 (a) all legs are thin (b) front pair of legs is much wider than the rest	go to 4 go to 3
3 (a) front edge of carapace has sharp, jagged points (b) front edge of carapace is smooth	Carcinus Cancer
4 (a) front edge of carapace comes to a long, sharp point (b) front edge of carapace has lots of short points	Corystes Maia

### Table 1.1

crab	name of crab
Α	
В	
С	
D	
E	

[4]

[Total: 5]

6

### **BLANK PAGE**

2	(a)	The	human ci	rculatory system contains valves.			For Examiner's
		(i)	State the	function of these valves.			Use
						[1]	
		(ii)		e Table 2.1 by placing a tick $(\checkmark)$ a y system that have valves.	gainst <b>two</b> structure	es in the human	
				Table 2.1			
				structure in circulatory system	have valves		
				arteries			
				capillaries			
				heart			
				veins			
						[1]	
	(b)		scribe how ning.	you could measure the heart rates	of some students I	pefore they start	
			•••••			[2]	

(c) Fig. 2.1 shows the results of an investigation of the heart rates of some students before and immediately after running.

For Examiner's Use

Each student ran the same distance.

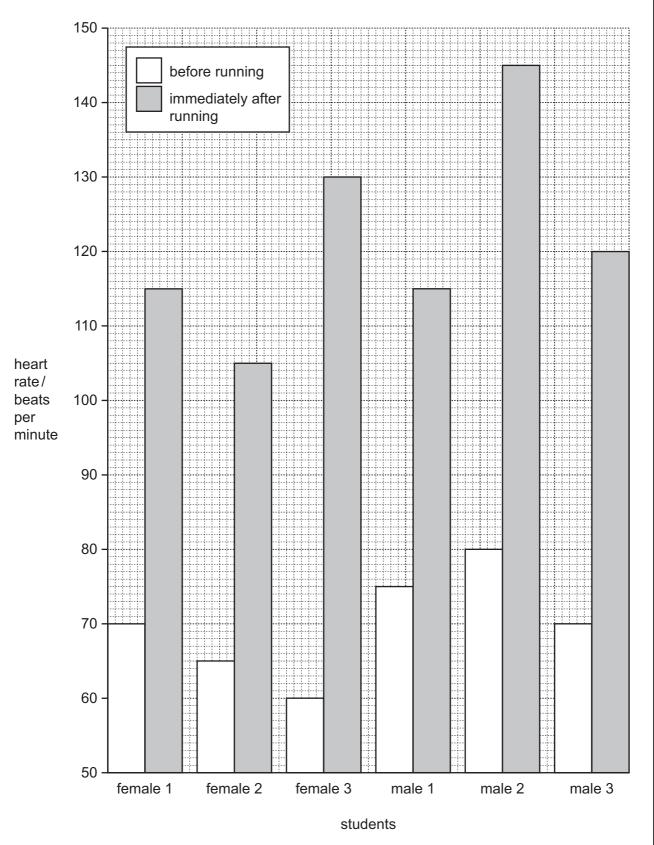


Fig. 2.1

	(i)	State which student has the lowest heart rate immediately after running.
		[1]
	(ii)	State which student has the largest change in heart rate from before to immediately after running.
		[1]
	(iii)	Describe any trends that you can see in the results.
		[2]
(d)	Exp	plain why heart rate changes when you run.
		[4]
		[Total: 12]

3	(a)	Plar	nts, like animals, respond to stimuli. Tropisms are an example of a plant response.
		(i)	Define the term <i>geotropism</i> .
			[2]
		(ii)	Suggest the advantages of geotropic responses for a seed germinating in the soil.
			[3]
	(b)	Stat	te three external conditions necessary for the germination of a seed in the soil.
		1	
		2	
		3	[3]
			[Total: 8]

4 (a) Fig. 4.1 shows a water cycle.

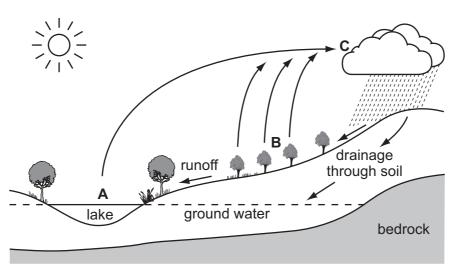


Fig. 4.1

	(i)	Nar	ne the processes happening at <b>A</b> , <b>B</b> and <b>C</b> .	
		A		
		В		
		С		[3]
	(ii)	Sug	ggest why the most rainfall occurs over hills and mountains.	
				[1]
/h\	ا ما		ro often naturally righ in nutriente euch en nitrates	
(D)	Lak	es a	re often naturally rich in nutrients such as nitrates.	
		_	information from Fig. 4.1, suggest how these nutrients are moved from the lake.	hill
				[4]

For Examiner's Use	Explain why deforestation and the removal of plants from the sides of hills can lead to the flooding of lower areas of land.
	[3]
	ITotal: 81

**5** Fig. 5.1 shows an Arctic food web.

For Examiner's Use

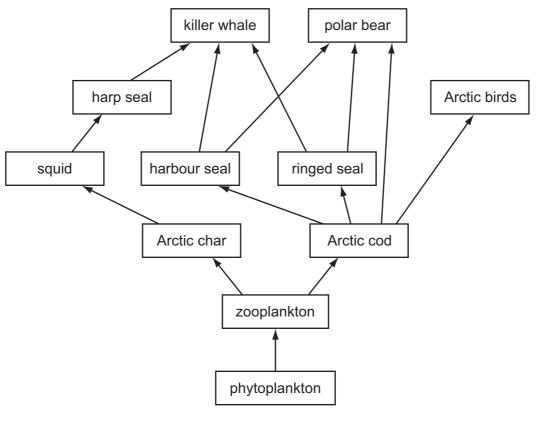


Fig. 5.1

- (a) (i) The phytoplankton are the producers in this food web.
   Name the process by which phytoplankton build up stores of chemical energy.
   [1]
   (ii) Name a secondary consumer in the food web in Fig. 5.1.
  - (iii) Complete the food chain using organisms shown in Fig. 5.1.

phytoplankton → killer whale

[1]

[1]

(b)	The polar bear has been listed as an endangered species.
	Explain what the term endangered species means.
	[2]
(c)	Suggest how the loss of the polar bear from the Arctic ecosystem could affect the population of killer whales.
	rol
	[3]
	[Total: 8]

### **BLANK PAGE**

Question 6 begins on the next page.

**6** An investigation of the uptake and loss of water by a plant was carried out over 24 hours. The results are shown in Table 6.1.

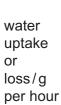
For Examiner's Use

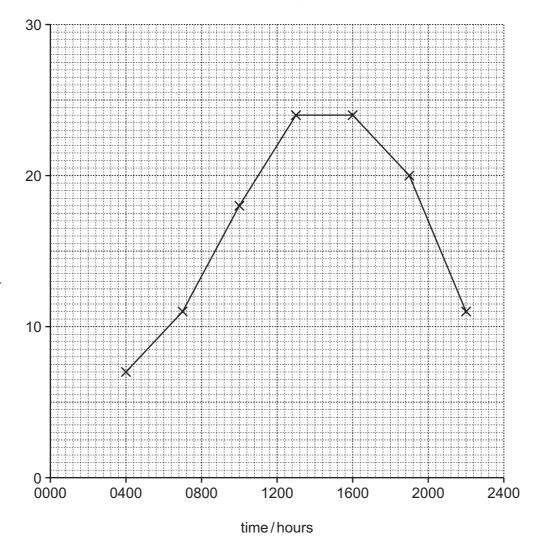
Table 6.1

time of day / hours	water uptake / g per hour	water loss / g per hour
0400	7	2
0700	11	8
1000	18	24
1300	24	30
1600	24	24
1900	20	13
2200	11	5

(a) (i) The data for water uptake have been plotted on the grid below.Plot the data for water loss on the same grid. Label both curves.

For Examiner's Use





[4]

(ii) State the two times at which the uptake and loss of water were the same.

[1]

		Explain how a <b>decrease</b> in temperature and humidity would affect the water loss by this plant.				
		(i)	temperature			
			[2]			
		(ii)	humidity			
			[2]			
			[2] [Total: 9]			
7	Ехр	lain h	ow the use of chemical fertilisers has increased food production in farming.			
7	Exp	lain h				
7	Exp	lain h				
7	Exp					
7	Exp					
7	Exp					
7	Exp					

8

Reproduction in humans is an example of sexual reproduction.					
Outline what occurs during:					
(a) sexual intercourse,					
[2]					
(b) fertilisation,					
(b) Tortingation,					
[3]					
[۷]					
(c) implantation.					
[2]					
[Total: 7]					

For Examiner's Use **9** Fig. 9.1 shows the human digestive system and associated organs.



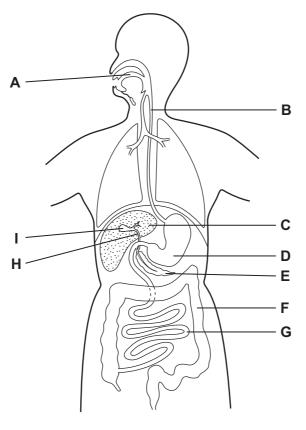


Fig. 9.1

- (a) Use letters from Fig. 9.1 to identify the structures described.Each letter may be used once, more than once, or not at all.
  - (i) One structure where digestion of protein occurs.

.....

(ii) One structure where bile is stored.

.....

(iii) One structure where peristalsis happens.

.....

(iv)  $\,$  One structure where starch digestion occurs.

.....

(v)  $\,$  One structure where amino acids are absorbed into the blood.

.....

[5]

(b)	Sta	State two functions of each of the structures labelled <b>C</b> and <b>E</b> on Fig. 9.1.  (i) structure <b>C</b>			
		1			
		2	[2]		
	(ii)	structure E			
		1			
		2	[2]		
		[Total	l: 91		

10		ers from three red-flowered plants, <b>A</b> , <b>B</b> and <b>C</b> , of the same species were selfnated.						
(a) Explain what is meant by the term pollination.								
								••
				[2]				
			eds were collected from plants <b>A</b> , <b>B</b> and <b>C</b> . The seeds were germinated separately were allowed to grow and produce flowers.					
	Т	he colour of the	se flowers is shown in Table 10.1.					
			Table 10.1					
		seeds from plant	colour of the flowers grown from the seeds					
		Α	all red					
		В	some red and some white					
		С	some red and some white					
	(	i) State the rec	essive allele for flower colour.					
	(i	State which plant, A, B or C, produced seeds that were homozygous for flower colour.						
				[1]				
	v you could make certain that self-pollination took place in the flow ${f B}$ and ${f C}$ .	wers						
				[2]				

(c) Complete the genetic diagram to explain how two red-flowered plants identical to plant **B** could produce both red-flowered plants and white-flowered plants.

For Examiner's Use

Use the symbols  ${\bf R}$  to represent the dominant allele and  ${\bf r}$  to represent the recessive allele.

	parent 1		parent 2	
parental phenotypes	red-flowered	×	red-flowered	
parental genotypes		×		
gametes		+		
offspring genotypes				
offspring phenotypes				4]
			[Total: 10	)]

24

#### **BLANK PAGE**

Permission to reproduce items where third-party owned material protected by copyright is included has been sought and cleared where possible. Every reasonable effort has been made by the publisher (UCLES) to trace copyright holders, but if any items requiring clearance have unwittingly been included, the publisher will be pleased to make amends at the earliest possible opportunity.

University of Cambridge International Examinations is part of the Cambridge Assessment Group. Cambridge Assessment is the brand name of University of Cambridge Local Examinations Syndicate (UCLES), which is itself a department of the University of Cambridge.