



UNIVERSITY OF CAMBRIDGE INTERNATIONAL EXAMINATIONS International General Certificate of Secondary Education

CANDIDATE NAME				
CENTRE NUMBER		CANDIDATE NUMBER		

BIOLOGY

0610/31

Paper 3 Extended

October/November 2012

1 hour 15 minutes

Candidates answer on the Question Paper.

No Additional Materials are required.

READ THESE INSTRUCTIONS FIRST

Write your Centre number, candidate number and name on all the work you hand in.

Write in dark blue or black pen.

You may use a pencil for any diagrams or graphs.

Do not use staples, paper clips, highlighters, glue or correction fluid.

DO NOT WRITE IN ANY BARCODES.

Answer all questions.

Electronic calculators may be used.

You may lose marks if you do not show your working or if you do not use appropriate units.

At the end of the examination, fasten all your work securely together.

The number of marks is given in brackets [] at the end of each question or part question.

For Exam	iner's Use
1	
2	
3	
4	
5	
6	
Total	

This document consists of 22 printed pages and 2 blank pages.



2

Question 1 begins on page 3.

1 Arachnids, crustaceans, insects and myriapods are all classified as arthropods.

Scorpions, such as *Heterometrus swammerdami* shown in Fig. 1.1, are arachnids.

For Examiner's Use

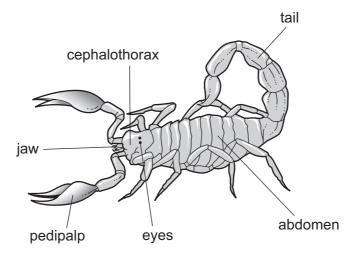
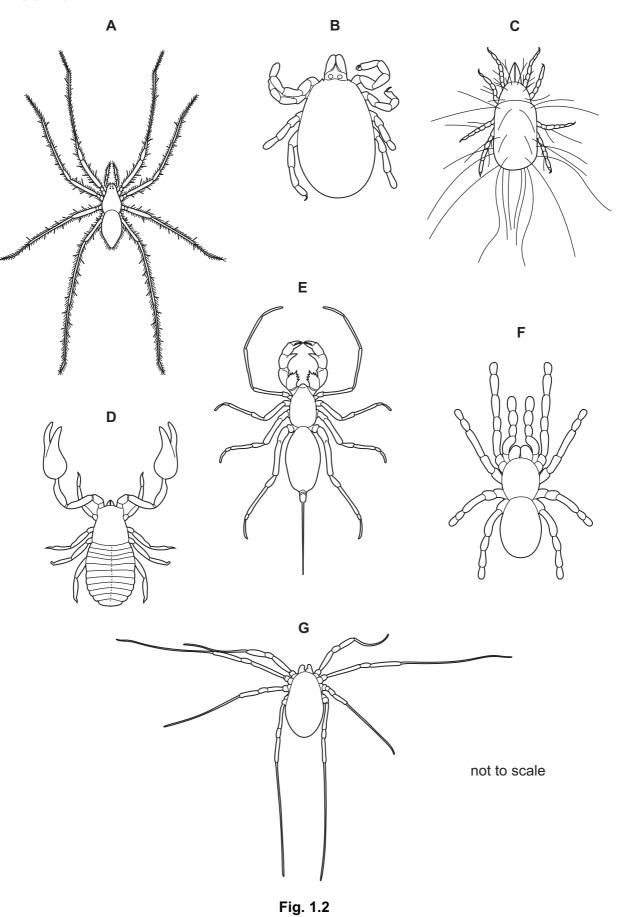


Fig. 1.1

(a)	State three features,	shown by H.	swammerdami	and visible in	Fig. 1.1,	that arachnids
	share with other arth	ropods.				

1	
2	
3	[3]

(b) Fig. 1.2 shows seven species of arachnid.



For Examiner's Use Use the key to identify each species. Write the letter of each species $(\mathbf{A} \text{ to } \mathbf{G})$ in the correct box beside the key. One has been done for you.

For Examiner's Use

Key

1 (a)	Abdomen with a tail	Abaliella dicranotarsalis	E
(b)	Abdomen without a tail	go to 2	
2 (a)	Legs much longer than abdomen and cephalothorax	go to 3	
(b)	Legs not much longer than abdomen and cephalothorax	go to 4	
3 (a)	Hairs on the legs	Tegenaria domestica	
(b)	No hairs on the legs	Odielus spinosus	
4 (a)	Cephalothorax or abdomen segmented	Chelifer tuberculatus	
(b)	Cephalothorax and abdomen not segmented	go to 5	
5 (a)	Abdomen and cephalothorax about the same size	Poecilotheria regalis	
(b)	Abdomen larger than cephalothorax	go to 6	
6 (a)	Body covered in long hairs	Tyroglyphus longior	
(b)	Body not covered in hairs	Ixodes hexagonus	

[4]

[Total: 7]

2 Blood flows through the hepatic portal vein from some organs to the liver.

Fig. 2.1 shows the hepatic portal vein and these organs.

For Examiner's Use

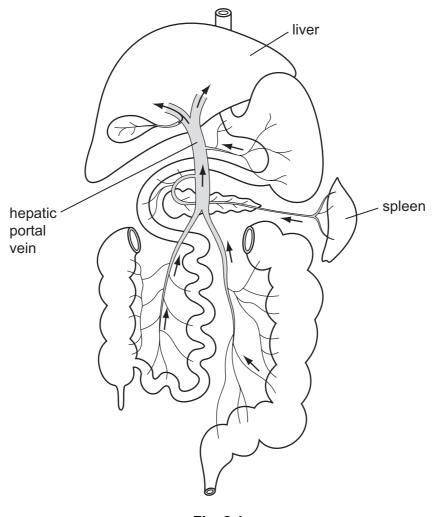


Fig. 2.1

(a) Blood in the hepatic portal vein is deoxygenated.

oxygena	ited.			·		deoxygenated	
		 	 				[2]

(b)	Name four organs, other than the spleen, that are shown in Fig. 2.1 and from which blood flows into the hepatic portal vein.	1 _
		For Examiner's Use
	1	030
	2	
	3	
	4[4]	
(c)	Describe the role of the hepatic portal vein in the transport of absorbed nutrients.	
	[3]	
(d)	Explain how the liver is involved in regulating the composition of the blood and in protecting the body against toxic substances.	
	[5]	

(e) The spleen contains lymphatic tissue which is full of phagocytes and lymphocytes.			
	Describe how phagocytes and lymphocytes protect the body against the spread of disease-causing organisms.	E	
	phagocytes		
	lymphocytes		
	F 41		
	[4]		

For Examiner's Use

[Total: 18]

Question 3 begins on page 10.

3 The ribcage and diaphragm are involved in the breathing mechanism to ventilate the lungs.

For Examiner's Use

Fig. 3.1 is a flow chart that shows the changes that take place when breathing in.

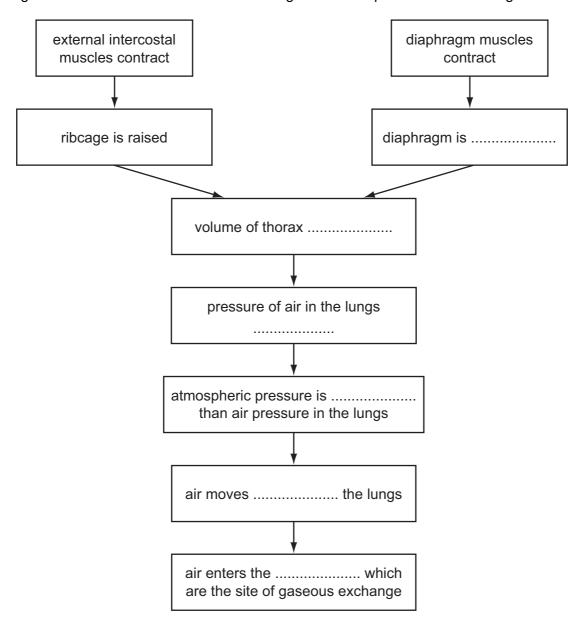


Fig. 3.1

(a) Complete Fig. 3.1 by writing appropriate words in the spaces provided. [6]

[Total: 10]

(b) Fig. 3.2 shows part of the epithelium that lines the trachea.



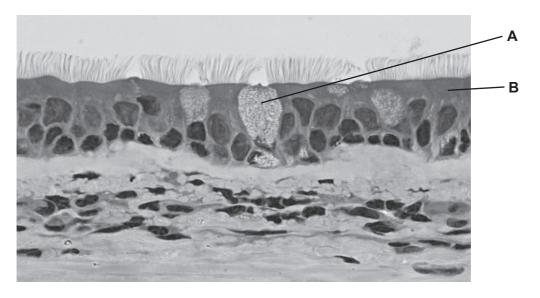


Fig. 3.2

Explain how the cells labelled A and B in Fig. 3.2 protect the gas exchange system.
Α
В
[4

Question 4 begins on page 13.

4 (a) Complete the balanced chemical equation for photosynthesis.

For Examiner's Use

A student investigated the effect of increasing the concentration of carbon dioxide on the rate of photosynthesis of *Cabomba*, an aquatic plant.

Fig. 4.1 shows the apparatus that the student used.

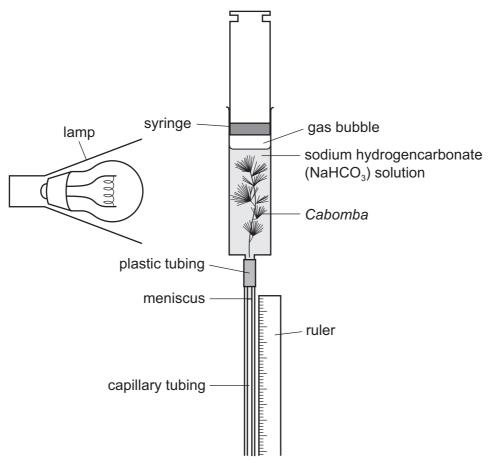


Fig. 4.1

The concentration of carbon dioxide in the water surrounding the plant was changed by adding different concentrations of sodium hydrogencarbonate solution to the water.

The student recorded the time taken for the meniscus to travel 50 mm down the tubing.

The rate of photosynthesis was calculated as:

rate of photosynthesis =
$$\frac{1000}{f}$$

where t = time taken in seconds for the meniscus to travel 50 mm.

The student's results are shown in Table 4.1.

For Examiner's Use

Table 4.1

concentration of sodium hydrogencarbonate solution / mol per dm ³	t, time taken for meniscus to travel 50 mm / s	rate of photosynthesis (1000/t)
0.00	4998	0.20
0.01	2500	0.40
0.02	1175	0.85
0.05	350	2.86
0.07	201	
0.10	199	5.03

(b) Calculate the rate of photosynthesis for the concentration of sodium hydrogencarbonate solution of 0.07 mol per dm³.

Write your answer in Table 4.1. [1]

(c)	(i)	Explain why the lamp must be kept at a fixed distance from the syringe.
		[2]
	(ii)	Explain what caused the meniscus to move down the capillary tubing.
		[2]

(d) Fig. 4.2 is a partially completed graph of the student's results.

For Examiner's Use

Complete the graph by labelling the axes, adding the missing point and drawing a suitable line.

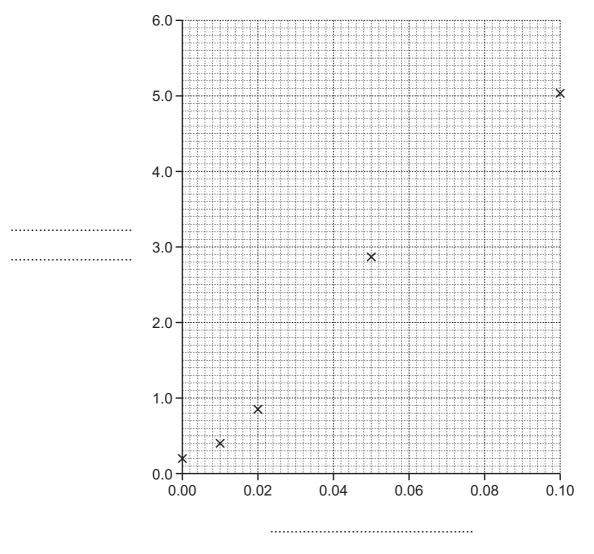


Fig. 4.2

[3]

(e)	Explain, using the term limiting factors , the effect of carbon dioxide concentration on the rate of photosynthesis as shown by the student's results.	For Examiner's Use
	You will gain credit for using the data in the table and the graph to answer the question.	
	[5]	
	[Total: 16]	

5 Table 5.1 shows some information about air pollution.

For Examiner's Use

Table 5.1

pollutant	source of air pollutant	effect of pollutant on the environment
	combustion of fossil fuels	increased greenhouse effect and global warming
methane		increased greenhouse effect and global warming
sulfur dioxide	combustion of high sulfur fuels	acid rain
nitrogen oxides	fertilisers	acid rain

(a)	Complete Table 5.1 by writing answers in the spaces indicated.	[2]
(b)	Explain how the increased greenhouse effect is thought to lead to global warming.	
		••••
		••••
		••••
		[3]

(c) Fig. 5.1 shows changes in the emissions of sulfur dioxide in Europe between 1880 and 2004.

For Examiner's Use

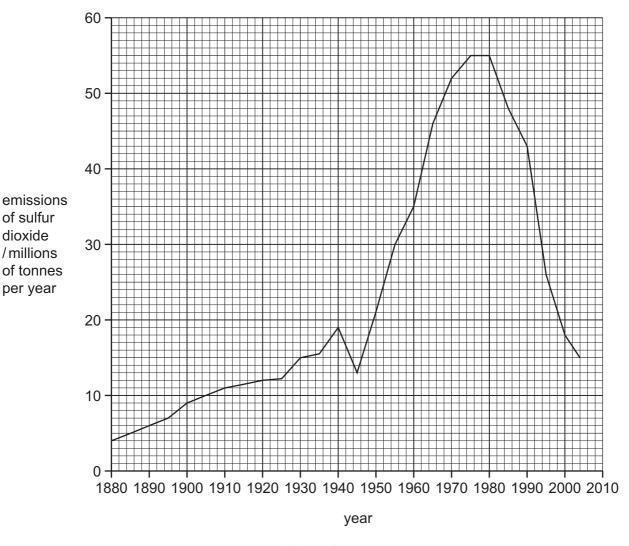


Fig. 5.1

(i)	Use the information in Fig. 5.1 to describe the changes in the emissions of sulfur dioxide in Europe between 1880 and 2004.
	[4]

For Examiner's Use

	(ii)	Describe the effects of acid rain on the environment.
		[3]
(iii)	Outline the methods that have been used to reduce the emissions of sulfur dioxide.
		[3]
		[Total: 15]
		vers of pea plants, <i>Pisum sativum</i> , are produced for sexual reproduction. The are naturally self-pollinating, but they can be cross-pollinated by insects.
(a)	Ехр	lain the difference between self-pollination and cross-pollination.
į		[2]

6

For Examiner's Use

(b)	Explain the disadvantages for plants, such	n as <i>P. sativum</i> , of reproducing sexually.
		[4]
	a seeds develop inside pea pods after fertili production of an enzyme involved in the syr	sation. They contain starch. A gene controls of starch grains.
	e allele, R , codes for an enzyme that produces results in seeds that are round.	es normal starch grains.
	e allele, ${f r}$, does not code for the enzyme. The ults in seeds that are wrinkled.	e starch grains are not formed normally. This
Fig.	6.1 shows round and wrinkled pea seeds.	
	round pea seed	wrinkled pea seed
	Fig. 6.1	I
bre		e concerned. A plant breeder had some pure seeds and some pure bred plants that had
(c)	State the genotypes of the pure bred pl wrinkled seeds.	ants that had grown from round and from
	round	
	wrinkled	[1]

These pure bred plants were cross-pollinated (cross 1) and the seeds collected. All the seeds were round. These round seeds were germinated, grown into adult plants (offspring 1) and self-pollinated (cross 2).

For Examiner's Use

The pods on the offspring 1 plants contained both round and wrinkled seeds.

Further crosses (3 and 4) were carried out as shown in Table 6.1.

Table 6.1

cross		phenotype of seeds in the seed pods		ratio of round to
		round seeds	wrinkled seeds	wrinkled seeds
1	pure bred for round seeds x pure bred for wrinkled seeds	✓	×	1:0
2	offspring 1 self-pollinated	✓	✓	
3	offspring 1 x pure bred for round seeds			
4	offspring 1 x pure bred for wrinkled seeds			

(d) Complete Table 6.1 by indicating

- the type of seeds present in the pods with a tick (✓) or a cross (x)
- the ratio of round to wrinkled seeds.

You may use the space below and on page 22 for any rough working.

[3]

For
Examiner's
Use

(e)	Seed snape in peas is an example of discontinuous variation. Suggest one reason why seed shape is an example of discontinuous variation.
	[1]
Pla	nts have methods to disperse their seeds over a wide area.
(f)	Explain the advantages of having seeds that are dispersed over a wide area,
	[3]

[Total: 14]

BLANK PAGE

24

BLANK PAGE

Copyright Acknowledgements:

Question 3 Figure 3.2

© Reference A18K2A – Electronmicrograph Peter Arnold, Inc. / Alamy

Permission to reproduce items where third-party owned material protected by copyright is included has been sought and cleared where possible. Every reasonable effort has been made by the publisher (UCLES) to trace copyright holders, but if any items requiring clearance have unwittingly been included, the publisher will be pleased to make amends at the earliest possible opportunity.

University of Cambridge International Examinations is part of the Cambridge Assessment Group. Cambridge Assessment is the brand name of University of Cambridge Local Examinations Syndicate (UCLES), which is itself a department of the University of Cambridge.