

CANDIDATE

UNIVERSITY OF CAMBRIDGE INTERNATIONAL EXAMINATIONS International General Certificate of Secondary Education

Origin Con

*	
9	
4	
4	
5	
6	
2	
0	
2	
5	
4	
4	

NAME					
CENTRE NUMBER			CANDIDATE NUMBER		

CHEMISTRY 0620/62

Paper 6 Alternative to Practical

October/November 2010

1 hour

Candidates answer on the Question Paper.

No Additional Materials are required.

READ THESE INSTRUCTIONS FIRST

Write your Centre number, candidate number and name on all the work you hand in.

Write in dark blue or black pen.

You may use a pencil for any diagrams, graphs or rough working.

Do not use staples, paper clips, highlighters, glue or correction fluid.

DO NOT WRITE IN ANY BARCODES.

Answer **all** questions.

At the end of the examination, fasten all your work securely together.

The number of marks is given in brackets [] at the end of each question or part question.

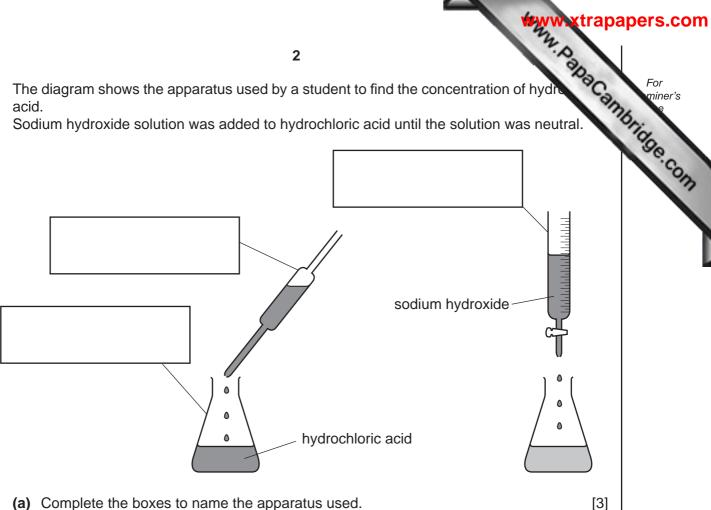
For Exam	iner's Use
1	
2	
3	
4	
5	
6	
7	
Total	

This document consists of 13 printed pages and 3 blank pages.



1 The diagram shows the apparatus used by a student to find the concentration of hydro acid.

Sodium hydroxide solution was added to hydrochloric acid until the solution was neutral.



[3]

(b) How could the student tell when the solution was neutral?

[Total: 5]

For miner's e

2 Three bottles of liquids have lost their labels. The liquids are known to be:

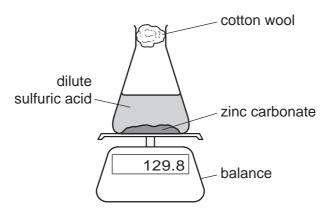
aqueous potassium chloride, ethanol, sodium hydroxide solution.

Outline chemical tests you could use to distinguish between the liquids in the three bottles.

liquid	test	result
aqueous potassium chloride		
aquoodo potacolam omonac		
ethanol		
sodium hydroxide solution		

[Total: 6]

Dilute sulfuric acid was added to zinc carbonate in a conical flask as shown. 3



Two experiments were carried out.

Experiment 1

The flask was placed on a balance and the mass of the flask and contents recorded every five minutes. The temperature of the sulfuric acid was 30 °C. The results have been plotted on the grid.

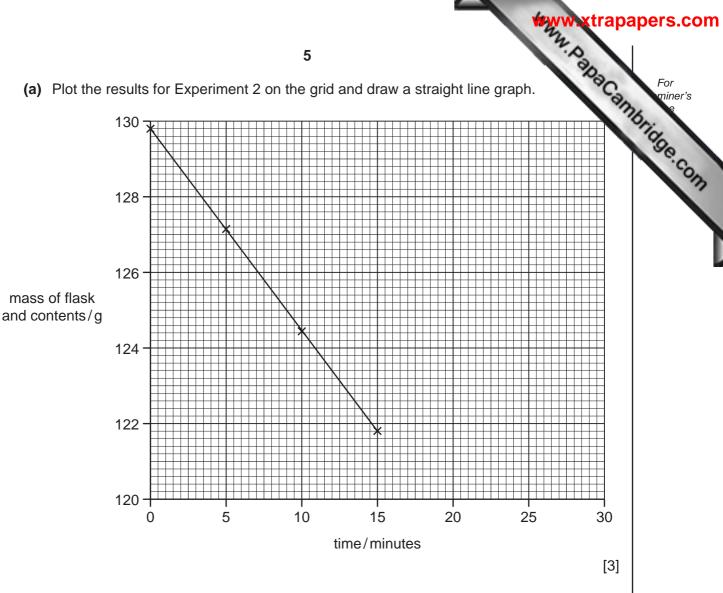
Experiment 2

Experiment 1 was repeated but the temperature of the acid was different. The results are shown in the table.

Table of results for Experiment 2

time/minutes	0	5	10	15	20	25	30
mass of flask and contents/g	129.8	128.4	127.0	125.6	124.0	122.6	121.2

(a) Plot the results for Experiment 2 on the grid and draw a straight line graph.



(b) Why does the mass of the flask and contents decrease?

......[1]

(c) Suggest the purpose of the cotton wool.

mass of flask

......[1]

In which experiment was the loss of mass of the flask and contents the fastest? (d) (i)

......[1]

(ii) Compare the temperature of the sulfuric acid in Experiment 2 with Experiment 1.

- (e) Use the graph for Experiment 1 to find the time taken for the mass of the flask and contents to decrease to 120 g. Indicate clearly on the grid how you obtained your answer.
- (f) On the grid, sketch the graph you would expect if Experiment 1 was repeated using more concentrated sulfuric acid. [1]

[Total: 10]

nd B, dla For miner's A student investigated the temperature changes when two different solids, A and B, dis 4 in water.

Two sets of experiments were carried out.

Experiment 1

Using a measuring cylinder, 20 cm³ of distilled water was poured into a polystyrene cup. The temperature of the water was measured. 2 g of solid A was added to the cup and the mixture was stirred with a thermometer. The temperature of the solution was measured after one minute.

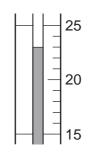


The experiment was repeated using 3 g of solid A.

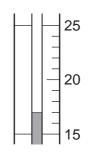


The experiment was repeated using 4g of solid A.





initial temperature



final temperature

(a) Use the thermometer diagrams for Experiment 1 to record the initial and final temperatures in Table 4.1.

Table 4.1

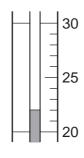
mass of solid A/g	initial temperature/°C	final temperature/°C
2		
3		
4		
6		

[3]

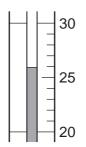
For miner's

Experiment 1 was repeated using 2 g, 3 g and 4 g of solid B respectively.

2g of **B**

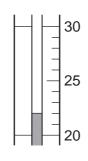


initial temperature

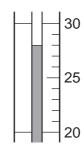


final temperature

3 g of **B**

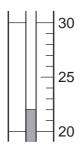


initial temperature

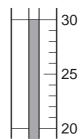


final temperature

4 g of **B**



initial temperature



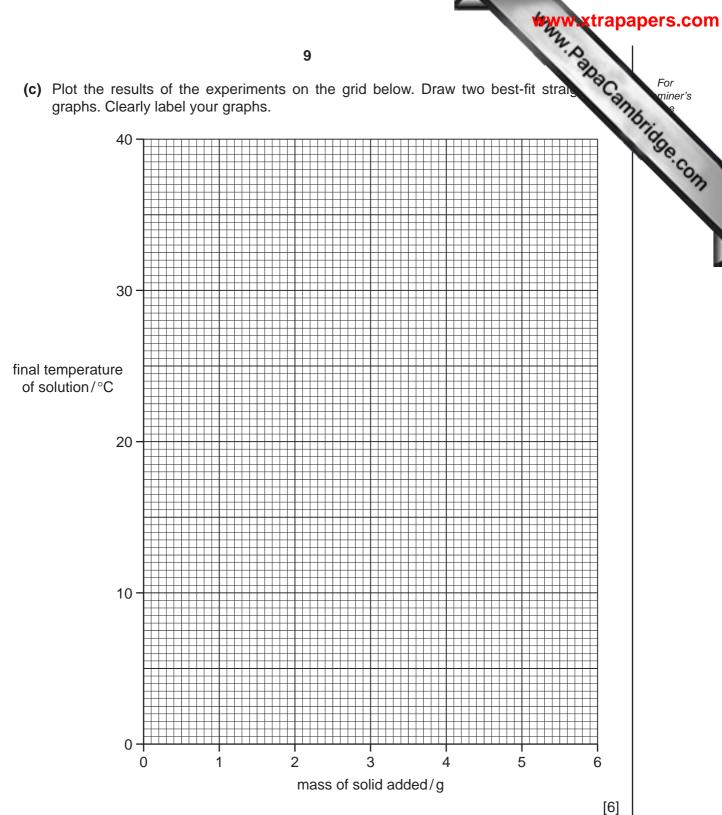
final temperature

(b) Use the thermometer diagrams for Experiment 2 to record the initial and final temperatures in Table 4.2.

Table 4.2

mass of solid B /g	initial temperature/°C	final temperature/°C
2		
3		
4		





(d) (i) Use your graph to estimate the temperature of the reaction mixture if 6g of solid B was added to 20 cm³ of water.

Show clearly on the grid how you worked out your answer.

[2

For miner's

(ii)	From your graph work out the temperature of the reaction mixture if 5 g of was added to 20 cm ³ of water.	6
		Show clearly on the graph how you worked out your answer.	
			[2]
(e)	Wh	at type of chemical reaction occurred when solid A dissolved in water?	
			[1]
(f)		plain how the temperature changes would differ in the experiments if 40 cm ³ of wat s used.	er
			[2]
(g)	Pre	edict the effect of using lumps of solid B in Experiment 2. Explain your answer.	
			[2]
		[Total: 2	201

5 A mixture of two solids, **C** and **D**, was analysed. Solid **C** was lead nitrate, water-soluble. Solid **D** was insoluble.

The tests on **C** and **D**, and some of the observations, are in the following table.

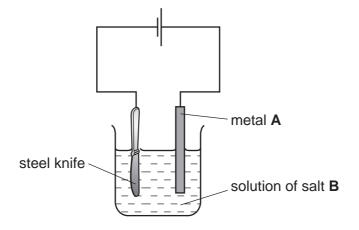
Complete the observations in the table.

	tests	observations
tube	er was added to the mixture in a boiling and shaken. The contents of the tube e filtered.	
test	s on filtrate	
(a)	To about 1 cm³ of the solution, a few drops of dilute nitric acid and about 1 cm³ of aqueous potassium iodide was added.	[2]
(b)	To about 1 cm ³ of the solution, sodium hydroxide solution and aluminium powder	
	were added. The mixture was heated. Any gases given off were tested with damp pH	
	indicator paper.	[3]
test	s on residue	
(c)	Dilute hydrochloric acid was added to the residue. The gas given off was tested with limewater.	rapid effervescence, limewater turns milky
	The solution was divided into two equal portions.	
	(i) To the first portion, aqueous sodium hydroxide was added a little at a time until in excess.	white precipitate, soluble in excess aqueous sodium hydroxide
1	(ii) To the second portion, aqueous ammonia solution was added a little at a time until in excess.	white precipitate, soluble in excess aqueous ammonia solution
	(d) Identify the gas given off in test (c).	
((e) Identify solid D .	[1]

[Total: 8]

The apparatus below was used to deposit a thin layer of chromium on a steel knife. 6 The knife was cleaned carefully and all grease removed before the process started.





(a)	V۱	that is the name of the process when metal objects are coated with other metals?	
			[1]
(b)	(i)	Suggest the identity of metal A .	
			[1]
	(ii)	Suggest the name of salt B .	
			[1]
(c)	G	ive two reasons why steel knives are coated with chromium.	
	1.		
	2.		[2]
		[Tota	l: 5]

For miner's

7 Iron rusts when in contact with air and water. You are provided with iron nails and three different samples of water:

> tap water, sea water, distilled water.

Plan an investigation to find out which sample of water causes iron to rust the fastest.
[6]
[Total: 6]

13

14

BLANK PAGE

Www.xtrapapers.com

BLANK PAGE

Www.xtrapapers.com

16

BLANK PAGE

Permission to reproduce items where third-party owned material protected by copyright is included has been sought and cleared where possible. Every reasonable effort has been made by the publisher (UCLES) to trace copyright holders, but if any items requiring clearance have unwittingly been included the publisher will be pleased to make amends at the earliest possible opportunity.