Centre Number

Candidate Number

Name

UNIVERSITY OF CAMBRIDGE INTERNATIONAL EXAMINATIONS International General Certificate of Secondary Education

DESIGN AND TECHNOLOGY

0445/01

Paper 1 Common Core

May/June 2005

1 hour 45 minutes

Additional Materials:

A3 Drawing paper

Standard drawing equipment

To be taken together with the optional paper for which you have been entered in one session of 2 hours 45 minutes.

READ THESE INSTRUCTIONS FIRST

Write your Centre number, candidate number and name on all the work you hand in. Write in dark blue or black pen in the spaces provided on the Question Paper. You may use a soft pencil for any diagrams, graphs or rough working. Do not use staples, paper clips, highlighters, glue or correction fluid.

Part A

Answer all questions.

Write your answers in the spaces provided on the question paper.

Part B

Answer **one** question.

Write or draw your answer on the A3 drawing paper provided.

At the end of the examination, fasten all your work securely together.

The number of marks is given in brackets [] at the end of each question or part question.

You may use a calculator.

If you have been given a label, look at the details. If any details are incorrect or missing, please fill in your correct details in the space given at the top of this page.

Stick your personal label here, if provided.

For Examiner's Use	
Part A	
Part B	
Total	

Part A

Answer all questions in the spaces provided.

1 Fig. 1 shows orthographic drawings of a small metal casting.

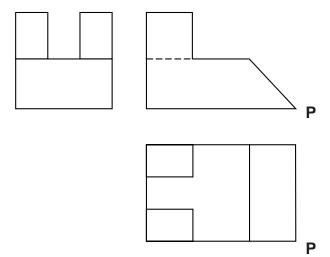


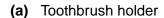
Fig. 1

Make a freehand isometric view of the casting in the space below. Point ${\bf P}$ has been drawn for you.



() () () ()		ery.	alth
	zards when using a wood turnin		[2]
(1)			
(2)			[2]
(b) Give the two safety	precautions that should be take	en to remove these haza	ards.
(1)			
(2)			[2]
Complete the table belo	ow showing fastenings, materials	s on which they are us	ed and tools
Fastening	Material	Tool	
		100.	
Nail	Wood		
	Steel	Spanner	
Rivet		Rivet set	
Screw	Wood		
			[4]
•	be converted into different forms following energy sources could		ricity.
(a) Coal			
			[2]
(b) Solar			
			[2]
(c) Water power			

Fig. 2(a) shows a toothbrush holder and Fig. 2(b) a chopping board. Give an application 5 material from which each could be made and the reason for your choice.



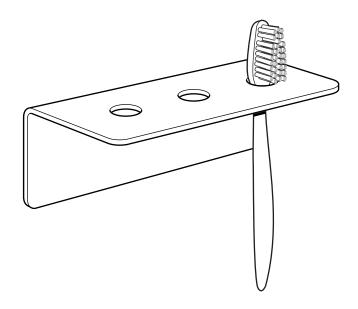


Fig. 2(a)

Material	 [1]
Reason	 [1]

(b) Chopping board

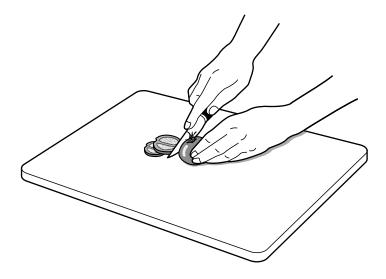


Fig.2(b)

Material	[1]
Reason	[1]

For Examiner's

6 Fig. 3 shows a square metal frame with a horizontal force acting on it. Add one additional member to the frame that would prevent it changing shape under conditions.

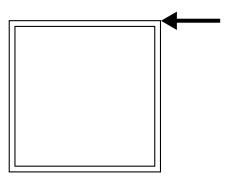


Fig.3

7 Fig. 4 shows **two** types of gear system that transfer rotary motion through 90°.

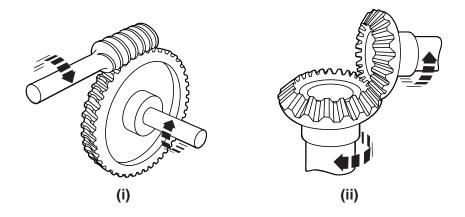
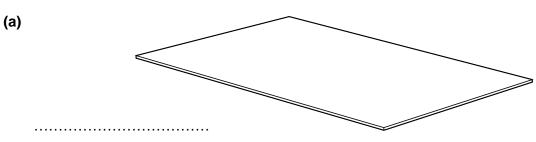
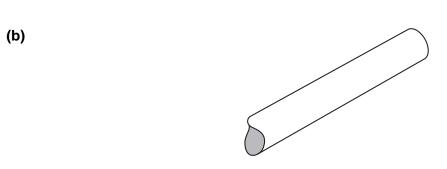


Fig. 4

(a)	Name the two types of gear system shown.
	(i)
	(ii)[2
(b)	Give one advantage of type (i) over type (ii).
	[2

Fig. 5 shows three forms of material. 8 Write the name of each form of material in the spaces provided.





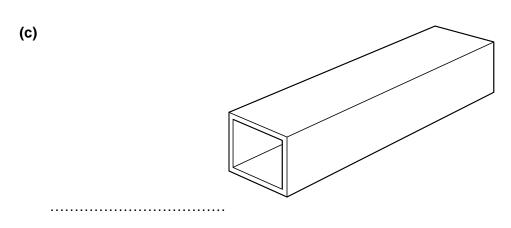


Fig.5

List four design specification points for an artefact that is to be used by pupils for carrying 9 sheets of drawing paper to school.

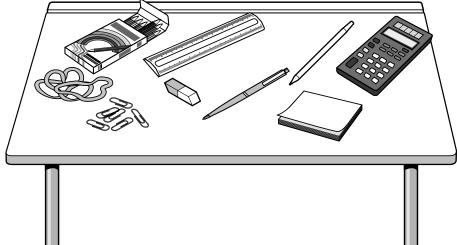
(1)		
(2)		
(3)		
(4)	[4	4]

10	Explain how resources can be managed so that there will always be a sufficient so timber in the world.	Bridge.C
		OH
	[4]	

Part B

Answer one question using the A3 paper provided.


11



Desks can soon become cluttered and items can be misplaced when there is nowhere to store the equipment being used.

A storage system for items similar to those shown in the drawing above would be very useful for most people.

- (a) List four points about the function of such a storage system that you consider to be important. [4]
- (b) List four points about the appearance of such a storage system that you consider to be important. [4]
- (c) Develop and sketch ideas for the storage system. [15]
- (d) Evaluate your ideas and justify why you have chosen one idea to develop more fully. [8]
- (e) Draw, using a method of your own choice, a full solution to your problem. [18]
- (f) Suggest suitable materials for your solution and give reasons for your choice. [4]
- (g) Outline a method used to manufacture one part of your solution in the school workshop. [7]




A chain of music shops is to promote the sale of a new compact disc produced by the group SMOOTH. They intend to have an advertising display in their shops.

A display is required that will stand on a shop counter in a range of positions and be made from card so that it can be folded easily and moved to different locations.

The display needs to hold just one CD.

- (a) List four points about the appearance of such a display that you consider to be important. [4]
- (b) List **four** ways by which card could be joined together to allow for easy folding and assembly. [4]
- (c) Develop and sketch ideas for the display. [15]
- (d) Evaluate your ideas and justify why you have chosen one idea to develop more fully. [8]
- (e) Draw, using a method of your own choice, a full solution to your problem. [18]
- (f) Explain how the use of computers could assist in the design of such a product. [4]
- (g) Use sketches and notes to describe a small item that could be given away in the shops to promote the sale of the new CD. [7]

xtrapapers.com

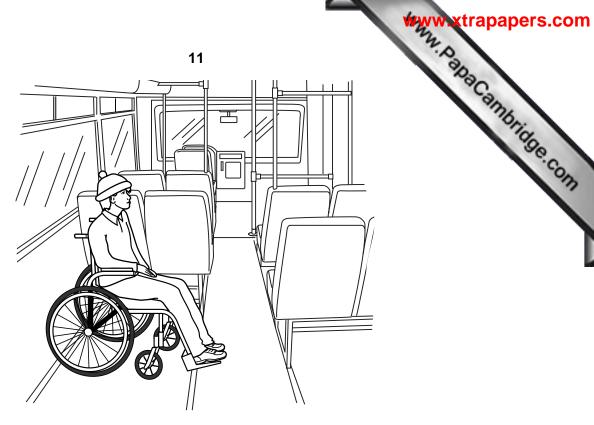


Young children enjoy playing with water.

A manufacturer is looking for ideas for toys that could either be propelled by water or use water to create some form of movement.

(a) List iour points about the function of such a toy that you consider to be important.	(a)	List four points about the function of such a toy that you consider to be important.	[4
--	-----	---	----

- (b) Describe, with notes or sketches, two mechanisms that could use water to provide movement. [4]
- (c) Develop and sketch ideas for the toy. [15]
- (d) Evaluate your ideas and justify why you have chosen one idea to develop more fully. [8]
- **(e)** Draw, using a method of your own choice, a full solution to your problem. [18]
- Suggest suitable materials for your solution and give reasons for your choice. [4]
- **(g)** Outline a method used to manufacture **one** part of your solution in the school workshop. [7]



[4]

[7]

People who have to use wheelchairs are becoming more mobile as public transport improves its services.

There is a danger of a wheelchair moving about on the bus even with its own brake locked.

A device is required that will hold a wheelchair in a fixed position while the bus is moving.

Suggest suitable materials for your solution and give reasons for your choice.

(g) Outline a method used to manufacture **one** part of your solution in the school workshop.

(a)	List four points about the function of such a device that you consider to be important.	[4]
(b)	List four points about the safe use of the device that you consider to be important.	[4]
(c)	Develop and sketch ideas for the device.	[15]
(d)	Evaluate your ideas and justify why you have chosen one idea to develop more fully.	[8]
(e)	Draw, using a method of your own choice, a full solution to your problem.	[18]

12

BLANK PAGE

Permission to reproduce items where third-party owned material protected by copyright is included has been sought and cleared where possible. Every reasonable effort has been made by the publisher (UCLES) to trace copyright holders, but if any items requiring clearance have unwittingly been included, the publisher will be pleased to make amends at the earliest possible opportunity.