

UNIVERSITY OF CAMBRIDGE INTERNATIONAL EXAMINATIONS International General Certificate of Secondary Education

NS ATTACHER OF THE PROPERTY OF

DESIGN AND TECHNOLOGY

0445/13

Paper 1 Design

May/June 2010

1 hour 15 minutes

Candidates answer on the pre-printed A3 Answer Sheets.

Additional Materials:

Standard drawing equipment

To be taken together with the optional paper for which you have been entered in one session of 2 hours and 15 minutes.

READ THESE INSTRUCTIONS FIRST

Write your Centre number, candidate number and name in the spaces on **both** printed Answer Sheets. Write in dark blue or black pen.

You may use a soft pencil for any diagrams, graphs or rough working.

Do not use staples, paper clips, highlighters, glue or correction fluid.

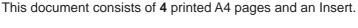
Answer **one** question.

Write/draw your answers in the spaces provided on the Answer Sheets.

You may use a calculator.

At the end of the examination, fasten all your work securely together.


The number of marks is given in brackets [] at the end of each question or part question.





Answer **one** question only on the A3 pre-printed answer sheets provided.


WWW. Papa Cambridge.com Design and Technology textbooks collect dust and often get damaged when being stored school workshop.



Design a storage system for about 20 textbooks of maximum size 300 mm × 220 mm × 20 mm. It should be possible to see the textbooks in the storage system.

- (a) List four additional points about the function of such a storage system that you consider to be important. [4]
- (b) Use sketches and notes to show two methods by which items such as storage systems can be fixed securely to walls. [4]
- (c) Develop and sketch ideas for the storage system. [12]
- (d) Evaluate your ideas and justify why you have chosen **one** idea to develop more fully. [8]
- (e) Draw, using a method of your own choice, a full solution to the problem. Include construction details and major dimensions. [12]
- (f) Suggest suitable specific materials for your solution and give reasons for your choice. [4]
- (g) Outline a method used to manufacture one part of your solution in the school workshop. [6]

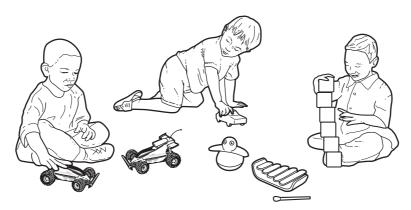
2 A teacher in a junior school needs to show how linear motion can be converted to roll



Design a simple 2D or 3D working desktop model to show how this conversion takes place.

- (a) List four additional points about the function of such a model that you consider to be important. [4]
- (b) Use sketches and notes to show **two** methods by which card or other lightweight materials can be fixed together to form moving joints. [4]
- (c) Develop and sketch ideas for the model. [12]
- (d) Evaluate your ideas and justify why you have chosen **one** idea to develop more fully. [8]
- (e) Draw, using a method of your own choice, a full solution to the problem. Include construction details and major dimensions. [12]
- (f) Suggest suitable specific materials for your solution and give reasons for your choice. [4]
- (g) Outline a method of producing a prototype of the model in the school graphics studio. [6]

3 Children enjoy playing with toys, particularly those that create movement or sound.



Design a simple pull-along toy that includes some form of mechanical movement or sound effect.

- (a) List **four** additional points about the function of such a toy that you consider to be important. [4]
- (b) Use sketches and notes to show **two** methods by which movement or sound could be created in toys. [4]
- (c) Develop and sketch ideas for the toy. [12]
- (d) Evaluate your ideas and justify why you have chosen **one** idea to develop more fully. [8]
- (e) Draw, using a method of your own choice, a full solution to the problem. Include construction details and major dimensions. [12]
- (f) Suggest suitable materials for your solution and give reasons for your choice. [4]
- (g) Outline a method used to manufacture one part of your solution in the school workshop. [6]

Permission to reproduce items where third-party owned material protected by copyright is included has been sought and cleared where possible. Every reasonable effort has been made by the publisher (UCLES) to trace copyright holders, but if any items requiring clearance have unwittingly been included the publisher will be pleased to make amends at the earliest possible opportunity.