	UNIVERSITY OF CAMBRIDGE INTERNATIONAL EXAMINATION International General Certificate of Secondary Education General Certificate of Education Ordinary Level	NS Harabares.com
CANDIDATE NAME		Of the
CENTRE NUMBER	CANDIDATE	
		0680/04 5014/02
Alternative to 0	Coursework	May/June 2007
Candidates an Additional Mate	swer on the Question Paper. erials: Ruler	1 hour 30 minutes

READ THESE INSTRUCTIONS FIRST

Write your Centre number, candidate number and name on all the work you hand in.

Write in dark blue or black pen.

You may use a soft pencil for any diagrams, graphs or rough working.

Do not use staples, paper clips, highlighters, glue or correction fluid.

DO NOT WRITE IN ANY BARCODES.

Answer all questions.

Study the appropriate Source materials before you start to write your answers. Credit will be given for appropriate selection and use of data in your answers and for relevant interpretation of these data. Suggestions for data sources are given in some questions. You may use the source data to draw diagrams and graphs or to do calculations to illustrate your answers.

At the end of the examination, fasten all your work securely together. The number of marks is given in brackets [] at the end of each question or part question.

Fo	r Examiner's Use

This document consists of 18 printed pages and 2 blank pages.



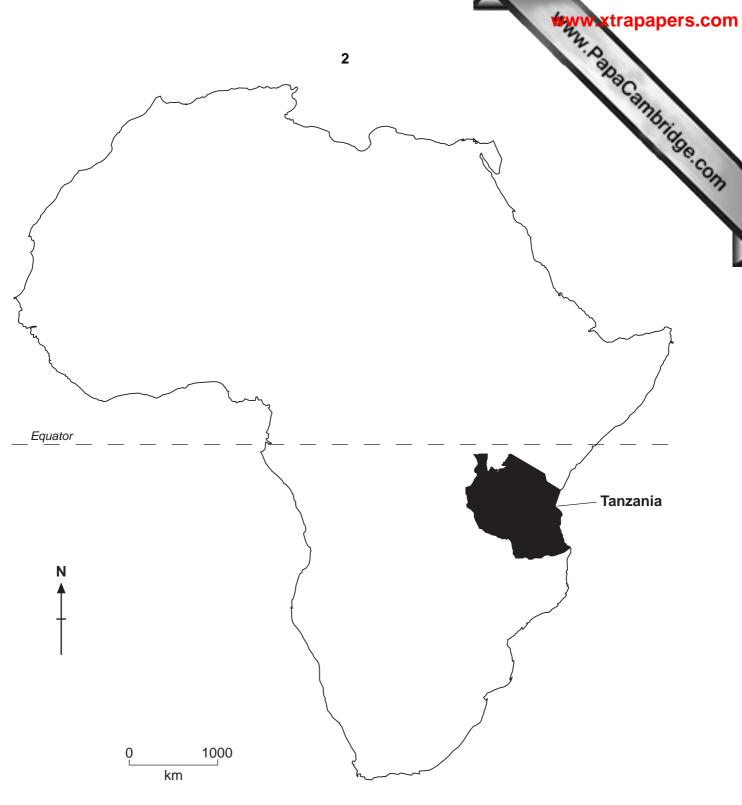


Fig. 1 Map of Africa

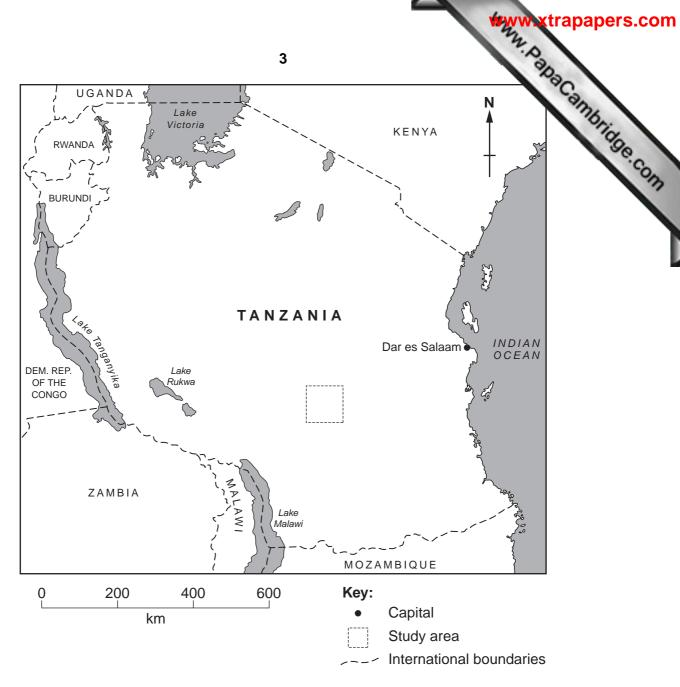


Fig. 2 Map of Tanzania

Tanzania is one of the poorest countries in the world. Farming employs 80% of the work force but crops occupy only 4% of the land area.

New policies have allowed real economic growth of 6% per year.

- Area: 945 087sq km
- Climate: Tropical in coastal regions ranging to temperate in the highlands
- Population: 37 500 000
- Population growth rate: 1.83%
- Children per woman: 5.06
- Languages: Kiswahili or Swahili (official), English (official)
- Currency: Tanzanian shilling (TZS), 1000TZS = 1US Dollar
- Exports: gold, coffee, cotton, processed goods
- Imports: consumer goods and machinery, crude oil
- Agricultural products: coffee, tea, cotton, tobacco, maize, beans, pyrethrum, cattle, sheep and goats.

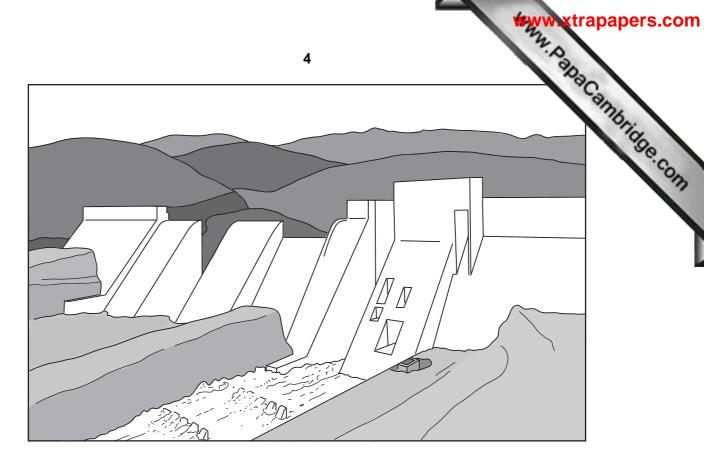


Fig. 3 Kihansi Dam

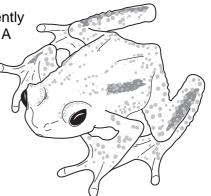
1 (a) The Kihansi Gorge Dam was a development project, recently completed by the government with the help of overseas aid. A survey of environmental impacts has found that the Kihansi spray toad is in danger of extinction as it only lives under the spray of the Kihansi waterfall. The dam has stopped nearly all the water passing over the waterfall.

Three different strategies have been suggested.

Strategy 1: Make no changes to the operations of the dam.

Strategy 2: Collect some spray toads and breed them in captivity in a zoo.

Strategy 3: Release more water from the dam so more water flows over the falls.



The Kihansi spray toad

	www.ktrap	apers.com
	5 Describe and explain the impact of each strategy on the spray toad.	For Examiner's
(i)	Describe and explain the impact of each strategy on the spray toad.	Use
		10rido
		Se.con
		1
	[3]	
(ii)	What should a government do before starting any large development project?	
	[1]	
(iii)	Do you think it is important to stop the spray toad becoming extinct?	
	Give a reason for your answer.	
	[1]	

Www.papacambridge.com (b) The world-wide trade in endangered species is controlled by CITES (Conver International Trade in Endangered Species). Tanzania has legally exported the led tortoise. The tortoises are collected from the wild and scientists have reported that the is not a sustainable activity.




Fig. 4 leopard tortoise (juvenile)

Explain why taking leopard tortoises from the wild is not a sustainable activity. (i)

.....[2]

The scientists suggested breeding the leopard tortoise in captivity so it could be exported legally in the future. Two trial farms were set up each with 30 tortoises.

	Farm A	Farm B
Enclosure	Brick wall and fenced. Sand, shade and water provided.	Brick wall and fenced. Sand, shade and water provided.
Incubation method	Natural (in sand)	Natural (in sand)
Diet	Cabbage, cut grass and papaya fruits	Natural vegetation
Tortoises at the start	30	30
Ratio of females to males	15 males 15 females	5 males 25 females
Juveniles for export after 18 months	31	180
Juvenile deaths after 18 months	8	9

	7 ful? Why do the scientists think it was	Examiner Use
successful?	17	Br:
Farm		900
	[3]	
The scientists needed more information	a before giving advice to the government. On one	
	n before giving advice to the government. On one ng two enclosures as shown in Fig. 6.	
of the farms a new trial was set up usin Enclosure X	ng two enclosures as shown in Fig. 6. Enclosure Y	
of the farms a new trial was set up usin Enclosure X 6 adult females adult males	ng two enclosures as shown in Fig. 6. Enclosure Y 16 adult females 4 adult males	
of the farms a new trial was set up usin Enclosure X 6 adult females adult males iet: natural vegetation	ng two enclosures as shown in Fig. 6. Enclosure Y 16 adult females	
of the farms a new trial was set up usin Enclosure X 6 adult females adult males	ng two enclosures as shown in Fig. 6. Enclosure Y 16 adult females 4 adult males	
of the farms a new trial was set up usin Enclosure X 6 adult females adult males iet: natural vegetation	ng two enclosures as shown in Fig. 6. Enclosure Y 16 adult females 4 adult males	
of the farms a new trial was set up usin Enclosure X 6 adult females adult males iet: natural vegetation	ng two enclosures as shown in Fig. 6. Enclosure Y 16 adult females 4 adult males	
of the farms a new trial was set up usin Enclosure X 6 adult females adult males Diet: natural vegetation and cabbage	ng two enclosures as shown in Fig. 6. Enclosure Y 16 adult females 4 adult males Diet: natural vegetation	
of the farms a new trial was set up usin Enclosure X 16 adult females 4 adult males Diet: natural vegetation	ng two enclosures as shown in Fig. 6. Enclosure Y 16 adult females 4 adult males	

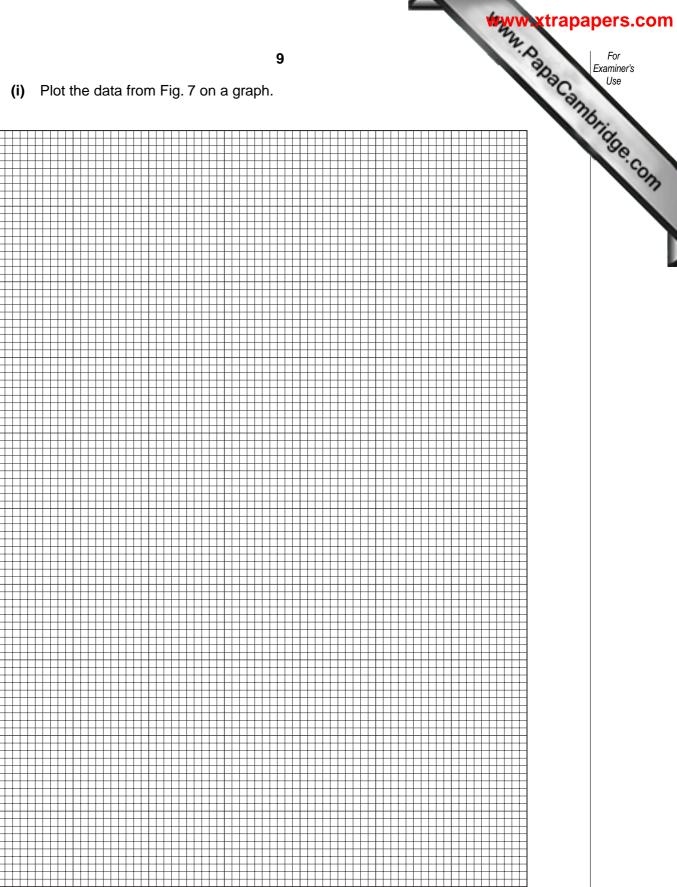
١.

Fig. 6

Some students measured the length of the juvenile tortoises in both enclosures each month. The results are shown in Fig. 7 on page 8.

For Examiner's Use Average length of juvenile tortoises (mm) Month Enclosure X Enclosure Y January 45 40 February 65 55 90 75 March 115 100 April 145 125 May 180 145 June

Fig. 7



(i) Plot the data from Fig. 7 on a graph.

[4]

	www.xtrapa	apers.com
	10	For Examiner's
(ii)	10 Using the graph, describe the differences in growth of juvenile tortoises b enclosures X and Y.	Use
		Age co
	[2]	12
(iii)	Which diet for the juveniles would you recommend to the farmer?	
	[1]	
(iv)	Suggest why new enclosures should be built each year.	
	[1]	
(v)	The students suggested that some wild adult leopard tortoises should be added to the enclosures every two years.	
	Explain how this would help sustain the tortoise farming.	
	[2]	

Www.papacambridge.com 2 In the nearby highlands many people live in small villages. They have successfully steep slopes for more than a hundred years. They have developed a method of cultiv that turns fields into a network of ridges and pits. This method gives a high yield of main and beans.

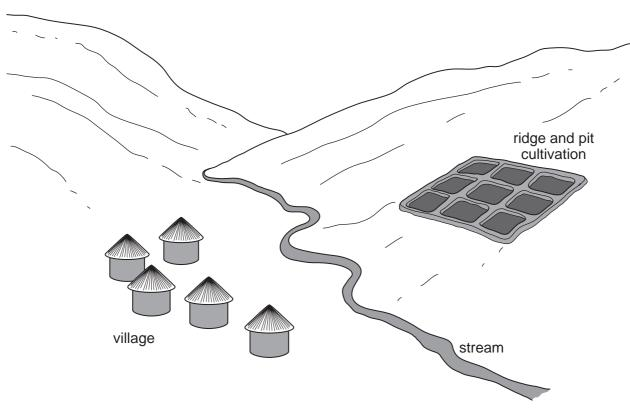
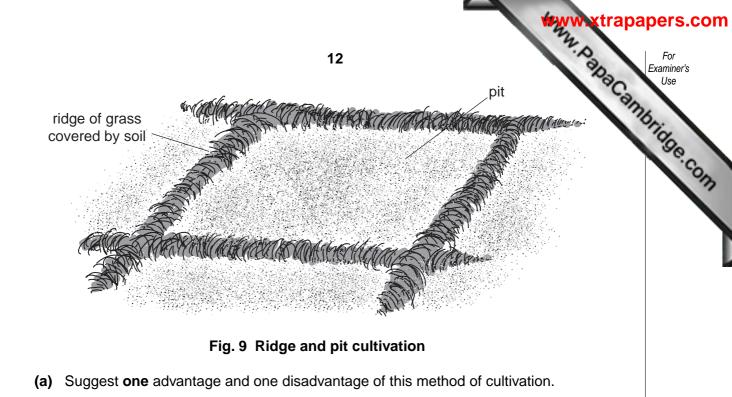


Fig. 8

The cultivation has the following steps.

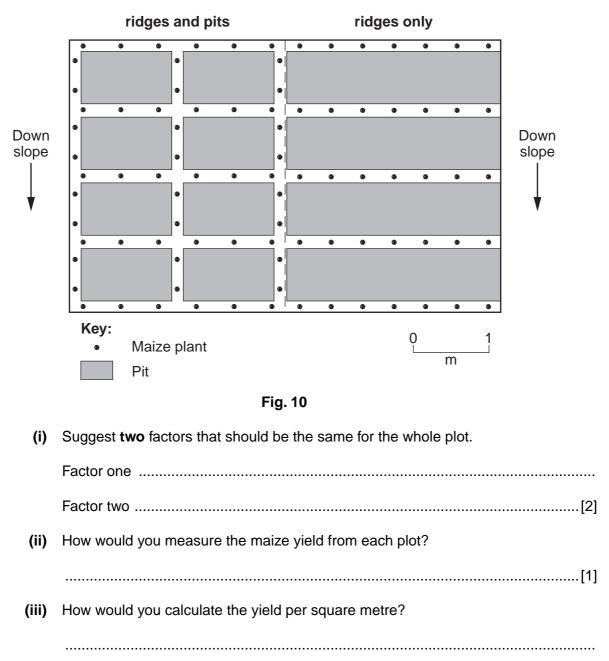
- 1. On the first day men cut the trees and grass.
- 2. On the second day men lay the grass in rows in two directions across the slope and down the slope.
- Women dig the pits and spread the soil to form ridges on top of the rows of grass. 3.
- Women plant the crops on the ridges. 4.

xtrapapers.com



WANN, Papacambridge.com (b) The villagers wanted to try another method of ridge cultivation used in another V try to increase their crop yield.

A plot of land was divided equally into either ridges and pits or ridges only. Maize w planted at 50 cm intervals on both plots. After harvesting the maize, beans were planted at 30 cm intervals.



.....[1]

(c) Samples of the crop of beans, that were planted after the maize, were taken. The mass in grams of each sample is shown in the table.

			www.xtrapapers.com
	14		For Examiner's
	ans, that were planted af a sample is shown in the	ter the maize, were take table.	en.
Sample 1 $ imes$ 1m	Ridge and pit	Ridge only	Se
1	945	560	COM
2	840	645	
3	810	605	
4	400	580	
5	755	610	
Total	3750	3000	



(i) Look at sample number 4 in Fig. 11. Suggest two possible explanations for the low yield in this ridge and pit sample.

First explanation Second explanation

-[2]
- (ii) Calculate the % increase in yield for the ridge and pit method compared to the ridge only method.

.....[2]

- (d) Local people know that the ridge and pit method of cultivation leads to good harvests most years but they have been told that the ridge method can fail during heavy rainfall.
 - (i) Describe what could happen if a ridge breaks near the top of a slope.

_____[2] (ii) How and why would this affect cultivation in the following year?[2]

15

cultivated slopes. They decided to divert the flow of water into an artificial channel they could look for more gold in the stream sediments. The gold was sold to buy for

(a) People from the village found gold in the stream bed between their village

3

Www.papacambridge.com and farm implements. Many local people spent less time farming because they were looking for gold. People came from other villages and used mercury to extract gold from the stream sediments. The following method was used. Sediments are crushed by hand labour Metallic mercury added The mercury gold amalgam is heated • Mercury vapour goes into the air Gold is recovered Some mercury is washed into the stream (i) Suggest the risks of using mercury to extract gold to miners the local environment[4] (ii) Some of the villagers are worried that when they stop finding gold they will be worse off than before. Explain how the villagers could be disadvantaged after the gold runs out.[3] (b) The villagers decided to keep some water flowing along the artificial channel. Describe how the villagers could make use of the artificial channel in the future.[2]

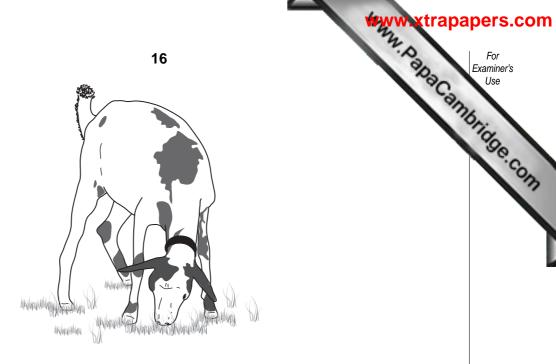


Fig. 12 African goat

(c) The villagers held a meeting to discuss the future. Some farmers keep goats as a source of meat, milk, skins and wealth. The hills are already intensively cultivated so the goats have to be kept on less fertile and drier lands. In some villages goats are tethered all year and in other villages only during the rains. The goats are kept in enclosures or goat houses at night.

They only have a limited area of suitable land for goats around the village. Two farmers were each asked to carry out a one-year trial keeping goats.

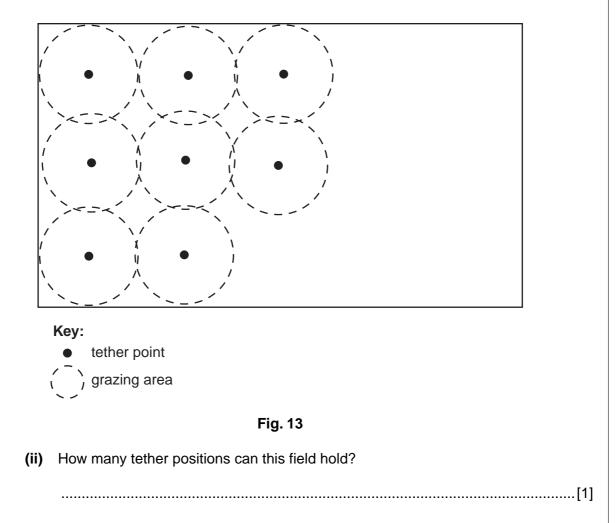
(i) Suggest two factors that should be kept the same by both farmers for this trial.

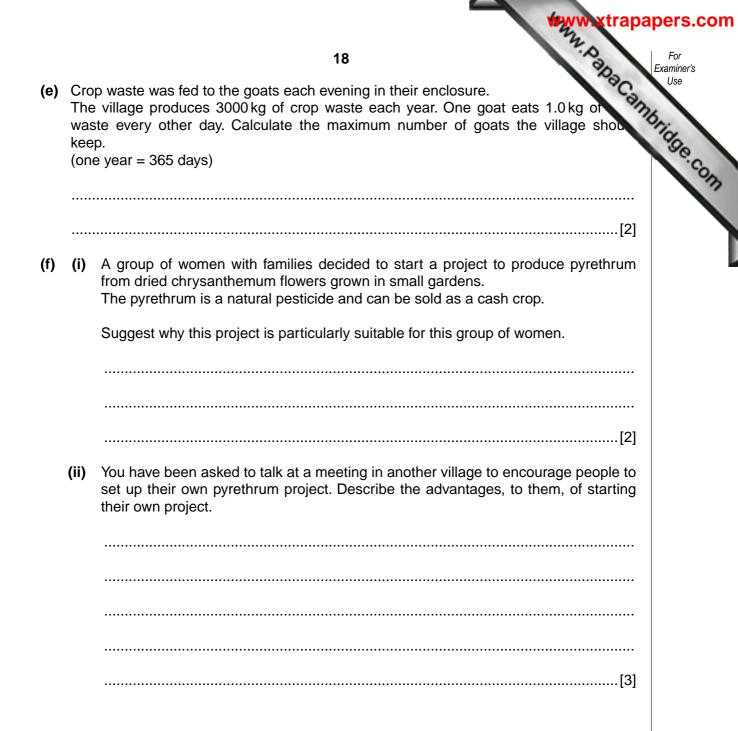
(ii) Describe how you would measure the success of the goats in this trial.

[3]

[1]

(d) (i) Complete the diagram below to show all the tether positions.







BLANK PAGE



BLANK PAGE

20

Permission to reproduce items where third-party owned material protected by copyright is included has been sought and cleared where possible. Every reasonable effort has been made by the publisher (UCLES) to trace copyright holders, but if any items requiring clearance have unwittingly been included, the publisher will be pleased to make amends at the earliest possible opportunity.

University of Cambridge International Examinations is part of the Cambridge Assessment Group. Cambridge Assessment is the brand name of University of