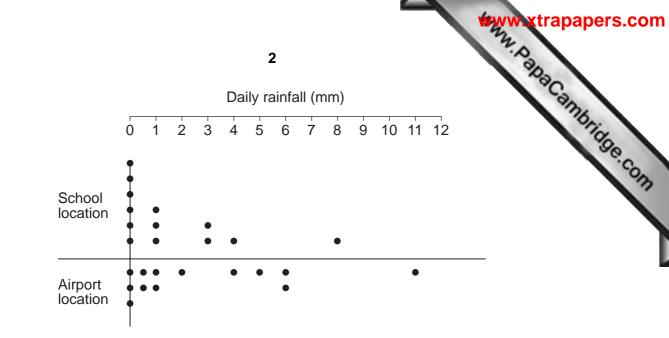
| 12 | Name | Candidate Number | Centre Number |
|-------------------|-------------|---------------------|---------------|
| AL EXAMINATIONS | | ITY OF CAMBRIDG | UNIVERS |
| lary Education | rtificate o | national General Ce | Inter |
| 0460/04 | | (| GEOGRAPH |
| | k | native to Coursewor | Paper 1 Alter |
| May/June 2004 | ĸ | | |
| 1 hour 45 minutes | | | |
| | | | INSERT |
| | | | |

READ THESE INSTRUCTIONS FIRST

This insert contains all the Figures and Tables referred to in the Questions.

Write your Centre number, candidate number and name in the spaces provided and attach it to your answer paper/answer booklet.



| | | at school ation | | at airport ation |
|------------------------------|------------------|--------------------|------------------|---------------------|
| Day | Rainfall (mm) | Wind direction | Rainfall (mm) | Wind direction |
| 1 | 1 | N | 1 | N |
| 2 | 0 | N | 0.5 | N |
| 3 | 0 | E | 0 | NE |
| 4 | 1 | NE | 2 | NE |
| 5 | 0 | N | 0.5 | NE |
| 6 | 0 | _ | 0 | _ |
| 7 | 8 | S | 11 | S |
| 8 | 9 | SW | 12 | S |
| 9 | 0 | NE | 1 | NE |
| 10 | 0 | — | 0 | _ |
| 11 | 3 | W | 5 | SW |
| 12 | 1 | S | 4 | S |
| 13 | 3 | SW | 6 | SW |
| 14 | 4 | SW | 6 | SW |
| Total | 30 | | 49 | |
| Average daily rainfall | 2.14 mm | | | |

Table 1 for Question 1

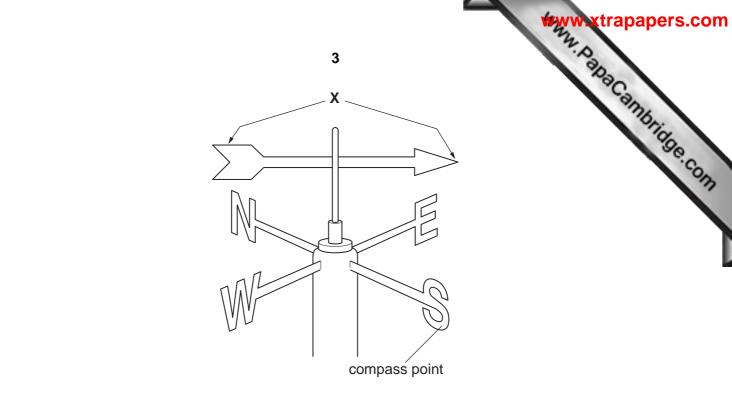


Fig. 3 for Question 1

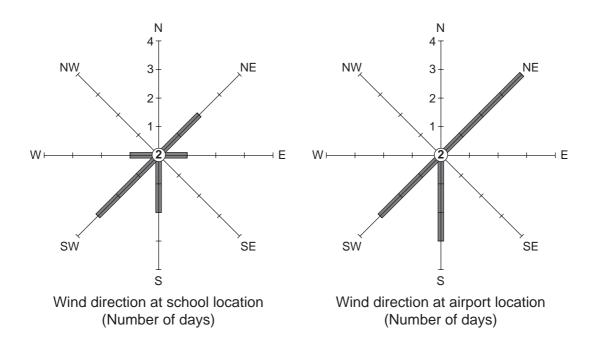
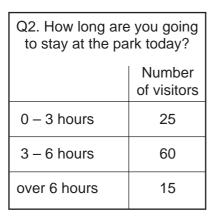


Fig. 4 for Question 1

| | 4 estionnaire Date: Weather: |
|---|------------------------------|
| Visitor Qu | estionnaire |
| Name of student: | Date: |
| Time: | Weather: |
| Q1 How long has it taken you to the Less than 30 – 60 30 mins. | |
| Q2 How long are you going to sta 0 – 3 hours 3 – 6 ho | |
| Q3 What is your opinion of the fa Please score the following fac (3 = good, 2 = satisfactory, 1 = Toile Litter bi Signposts to facilit Footpath sig Information about the ar | = poor) ets ins jns |
| Q4 | |
| Thank you for | r your co-operation |

Fig. 5 for Question 2





| 5 ts of 100 visitors questioned | d | Acilities 2 satisfactory 40 | abaCa. | |
|--|-----------|--------------------------------------|-----------|--|
| Q3. Opinions of park facilities | | | | |
| | 3 good | 2 satisfactory | 1 poor | |
| Toilets | 53 | 40 | 7 | |
| Litter bins | 42 | 56 | 2 | |
| Signposts to facilites | 18 | 52 | 30 | |
| Footpath signs | 12 | 49 | 39 | |
| Information about the area | 20 | 33 | 47 | |
| Average of scores in each catergory 3, 2 or 1 | 29 | 46 | 25 | |





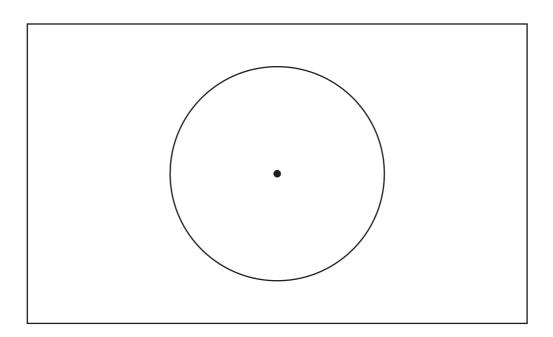


Fig. 6 for Question 2



BLANK PAGE



BLANK PAGE



BLANK PAGE

8