

CAMBRIDGE INTERNATIONAL EXAMINATIONS

Cambridge International General Certificate of Secondary Education

MARK SCHEME for the May/June 2015 series

0525 GERMAN (FOREIGN LANGUAGE)

0525/43

Paper 4 (Writing), maximum raw mark 50

This mark scheme is published as an aid to teachers and candidates, to indicate the requirements of the examination. It shows the basis on which Examiners were instructed to award marks. It does not indicate the details of the discussions that took place at an Examiners' meeting before marking began, which would have considered the acceptability of alternative answers.

Mark schemes should be read in conjunction with the question paper and the Principal Examiner Report for Teachers.

Cambridge will not enter into discussions about these mark schemes.

Cambridge is publishing the mark schemes for the May/June 2015 series for most Cambridge IGCSE[®], Cambridge International A and AS Level components and some Cambridge O Level components.

® IGCSE is the registered trademark of Cambridge International Examinations.

Mark Scheme Cambridge IGCSE – May/June 2015

General Marking Principles 1

1.1 Crossing out:

- Www.papacambridge.com (a) If a candidate changes his/her mind over an answer and crosses out an attempt, award a mark if the final attempt is correct.
- (b) If a candidate crosses out an answer to a whole question but makes no second attempt at it, mark the crossed out work.
- **1.2** For Questions 2 and 3, if the candidate has written an answer in the space provided for that purpose, you should ignore anything written anywhere else, unless:
 - (i) there is an indication from the candidate that other material should be considered
 - (ii) the candidate has continued their answer outside the space provided
 - (iii) there is no answer in the space provided
- **1.3** Annotation used in the Mark Scheme and/or Marking:
 - (a) tc = 'tout court' and means that on its own the material is not sufficient to score the mark.
 - (b) BOD = Benefit of the Doubt and is used to indicate material considered by the Examiner and judged to be more correct than incorrect: the benefit of the doubt is given to the candidate and the mark is awarded.

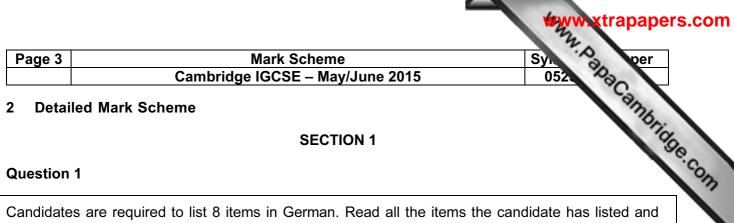
1.4 No response and '0' marks

Award NR (No Response):

- If there is nothing written at all in the answer space or •
- If there is only a comment which does not in any way relate to the question being asked (e.g. 'can't do' or 'don't know') or
- If there is only a mark which isn't an attempt at the question (e.g. a dash, a question mark).

Award 0:

- If there is any attempt that earns no credit. This could, for example, include the candidate copying all or some of the question, or any working that does not earn any marks, whether crossed out or not.
- **1.5 Optional guestions:** you must mark all guestions attempted by the candidate. Where a question has not been attempted then a NR must be entered. (For Question 3 only, after marking the question(s) the candidate has answered, NR is populated automatically when you click on 'Complete'.) Where the candidate attempts more than one of the alternatives in Question 3, scoris will automatically only aggregate the candidate's best result.



2 **Detailed Mark Scheme**

SECTION 1

Question 1

Candidates are required to list 8 items in German. Read all the items the candidate has listed and award marks as follows:

- Select the most correct items up to a maximum of 5
- Award 1 mark for each correct item up to a maximum of 5

NB the pictures provided on the question paper are only suggestions. Accept any stationery item which the candidate might get.

Generic mark scheme for Question 1

- Answers should be marked for communication. Tolerate inaccuracies, provided the message is clear:
- (a) 'If in doubt, sound it out': if you read what the candidate has written, does it sound like the correct answer?
- (b) Look-alike test: does what the candidate has written look like the correct answer?
- (c) Ignore any article.

Session-specific instructions for Question 1: Sie sind im Schreibwarengeschäft. Was kaufen Sie? Machen Sie eine Liste von 8 Dingen auf Deutsch.

The following are examples. Accept any item which the candidate might buy in a stationery . shop.

ACCEPT	Refuse
Bleistift	
Briefmarken	Brief
Buch	Buche
Farbstift	
Füller	
Heft	
Klebstift	
Kugelschrieber/Kuli	
(Lineal – in example, do not accept as answer)	
Papier	

 Page 4
 Mark Scheme
 Syn
 per

 Cambridge IGCSE – May/June 2015
 052
 054
 054

 Radiergummi/Gummi
 052
 054
 054
 054

 Spitzer
 055
 054
 054
 054
 054

 Stift
 1
 054
 054
 054
 054
 054
 054
 054
 054
 054
 054
 054
 054
 054
 054
 054
 054
 054
 054
 054
 054
 054
 054
 054
 054
 054
 054
 054
 054
 054
 054
 054
 054
 054
 054
 054
 054
 054
 054
 054
 054
 054
 054
 054
 054
 054
 054
 054
 054
 054
 054
 054
 054
 054
 054
 054
 054
 054
 054
 054
 054
 054
 054
 054
 054
 054
 054
 054
 054
 054
 054
 054
 054
 054
 054
 054
 054
 054
 054
 0

[Total for Question 1: 5 marks]

Question 2

Candidates are required to answer the question. Read the whole answer and award marks as follows:

- Communication: award a mark out of 10, according to the instructions in 2.1
- Language: award a mark out of 5, according to the instructions in 2.2.

2.1: award a mark out of 10 for Communication

Generic mark scheme for Communication (Question 2) 1 tick per item communicated (covering the 4 points) up to a maximum of 10

- (i) Place the appropriate 'numbered' tick as close as possible to each relevant communication point.
- (ii) Award ticks flexibly across the tasks for each piece of relevant information conveyed, up to a maximum of 10. HOWEVER, each of the 4 tasks must be covered to get the 10 communication marks:
 - <u>If 1 of the tasks</u> is missing, the maximum communication mark is 9.
 - If 2 of the tasks are missing, the maximum communication mark is 8 (and so on).
- (iii) Add up the ticks to give a mark out of 10 for Communication.
- (iv) For COMMUNICATION, be tolerant of verbs/tenses/spelling (for spelling, use 'rules' in Question 1: look alike, sound alike, etc.).
- (v) <u>LISTS</u> = a maximum of 3 marks for communication: lists of 1–3 items = 1 mark; lists of 4 items = 2 marks; lists of 5–6 items = 3 marks
 - Ich <u>habe</u> lange schwarze Haare, blaue Augen und einen kleinen Mund = 1 mark (1 verb = a list of 3)
 - ich <u>habe</u> lange, schwarze Haare (1), ich <u>bin</u> ganz klein (1), und ich <u>bin</u> hübsch (1)
 = 3 marks (3 verbs).
- (vi) Only reward each piece of information once, e.g. 'mein Haus ist super' cannot score both as description and reason for liking ('mein Haus ist super' and 'mein Garten ist super' can both be rewarded).
- (vii) Do not penalise factual errors.

[Total marks for Communication: 10]

trapapers.com

Page 5	Mark Scheme	Syn Syn oer
	Cambridge IGCSE – May/June 2015	052 20
Session-s Hobbys.	specific instructions for Communication marks (Question 2): Sie k	beschreiben annbh

Session-specific instructions for Communication marks (Question 2): Sie beschreiber Hobbys.

		30	
Accept		REFUSE General statements	
(a) Sagen Sie, was Sie in der Freizeit gern machen		General statements about freetime	
No need to include gern in the answer given			
REWARD:			
mention of hobbies/activities			
details about specific freetime activities			
(b) Sagen Sie, welche Sportarten Sie gut finden		General statement. Must include	
REWARD:		reference to specific	
 any comment on how he/she finds sport 		sport/activity.	
also allow reasons/explanations given			
(c) Sagen Sie, was Sie mit Ihrer Familie normalerweise am Wochenende machen		Refuse mere reference to what	
REWARD:		other family members do. Must include	
• any detail about what he/she/does with family at the weekend, e.g. activities, where they are done, how often, opinions about them, reasons for doing them, etc.		reference to candidate (e.g. wir).	
(d) Sagen Sie, welches neue Hobby Sie in der Zukunft haben möchten und warum	Tick 4		
As long as either is given, consider the task to be complete			
REWARD:			
 any detail about plans for a new hobby in the future, e.g. name/description of hobby, where, with whom, etc. 			
Accept reasons given for these choices.			
ACCEPT: reason for choice of hobby with or without use of <i>weil</i> . ACCEPT: use of suitable adjective as a form of reason.			

Page 6	

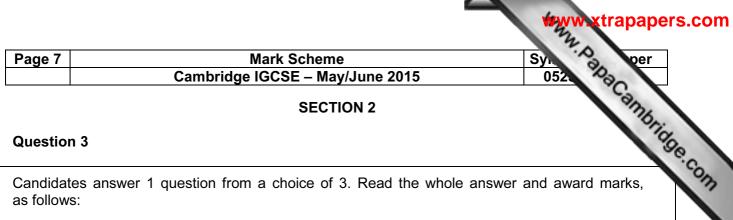
Mark Scheme Cambridge IGCSE – May/June 2015

2.2: award a mark out of 5 for Language

Generic mark scheme for Language (Question 2):

	Mark SchemeSylCambridge IGCSE – May/June 2015052
	2.2: award a mark out of 5 for Language
m	ark scheme for Language (Question 2):
	Mark Scheme Syn Cambridge IGCSE – May/June 2015 052 2.2: award a mark out of 5 for Language ark scheme for Language (Question 2): d a mark out of 5 for Language, according to the Grade descriptors in the table below on using mark schemes with Grade descriptors (last page of mark scheme)):
	Grade descriptors for Language (Question 2)
	Straightforward vocabulary and structure. The style of writing is basic, but reasonably coherent. Use of a limited range of verbs, generally successful. More accuracy than inaccuracy.
	Basic vocabulary and structure. Some awareness of verb usage, but inconsistent. The writing is sufficiently accurate for meaning to be conveyed.
	Very basic vocabulary and structure. Little awareness of verb usage (e.g. infinitives regularly used instead of finite verbs). Despite regular errors, the writing often conveys some meaning.
	A few phrases or short sentences are accurate enough to be comprehensible. Very simple sentence structure.
	Disjointed words or short phrases, one or two of them accurate enough to be comprehensible.
	One or two disjointed words or short phrases may be recognisable.

[Total for Question 2: 15 marks]



Question 3

Candidates answer 1 question from a choice of 3. Read the whole answer and award marks, as follows:

- Communication: award a mark out of 10, according to the instructions in 3.1
- award a mark out of 8 for Verbs, according to the instructions in 3.2 Language: award a mark out of 12 for Other linguistic features, according to the instructions in 3.3.

<u>3.1 – award a mark out of 10 for Communication</u>

Generic mark scheme for Communication (Question 3):

Place up to 2 'numbered' ticks as close as possible to each relevant communication point (see tables below for details):

- (i) There are 5 relevant communication points per question, each worth a maximum of 2 marks.
- (ii) For each relevant communication point, use the appropriate numbered tick and place up to 2 of these ticks as close as possible to each relevant communication point (see session-specific tables for further guidance).

2 ticks	Message clearly communicated*. Minor errors (adjective endings, use of prepositions etc.) are tolerated.
1 tick	Communication of some meaning is achieved, but the message may be ambiguous or incomplete.**
0 ticks	Nothing of worth communicated.

*in the appropriate time frame

**irrespective of time frame, attempt at an appropriate verb is made, verb may be incorrect but recognisable

(iii) Add up the ticks to give a mark out of 10 for Communication.

[Total marks for Communication: 10]

		1.1
Page 8	Mark Scheme	Syn oer
	Cambridge IGCSE – May/June 2015	052 20

Generic guidance on awarding ticks for Communication

age 8		lark Scheme GCSE – May/June 2	Syl Syl per 2015 052
neric a	uidance on awarding ticks		a a a a a a a a a a a a a a a a a a a
-	I: Beschreiben Sie, was Sie r		1
-			
Candid	ate's response	Ticks for Communication	Reason for mark
Ja ich n	nit meiner Familie gemacht.	0	Nothing of worth communicated.
Wir bin gemacl	einen Ausflug in die Berge nt.	1	Some meaning conveyed – use of 'bin' makes message ambiguous (Is it <i>wir</i> or <i>ich</i> ?.
Wir hab Berge.	oen einen Ausflug in die	0	Message not communicated. Attempt has been made at appropriate time frame but no attempt at appropriate verb
	een einen Ausflug in die gemachen.	1	Appropriate choice of verb, verb recognisable in its form but incorrect (still communicates some meaning)
	pe einen Ausflug in die gemacht.	1	Appropriate choice of verb, verb recognisable in its form but incorrect (still communicates some meaning)
	pe einen Ausflug in die gemachen.	1	Appropriate choice of verb, verb recognisable in its form but incorrect (still communicates some meaning)
Wir eine gemach	en Ausflug in die Berge nt.	1	Appropriate choice of verb, verb recognisable in its form but incorrect (still communicates some meaning)
Vir eine gemach	en Ausflug in die Berge nen.	1	Appropriate choice of verb, verb recognisable in its form but incorrect (still communicates some meaning)
Vir hab	pe ein neues Auto.	1	Appropriate choice of verb, verb recognisable in its form but incorrect (still communicates some meaning)
Wir ma Berge.	chen einen Ausflug in die	1	Appropriate choice of verb, verb recognisable in its form but incorrect (in its time frame) (ambiguous but still communicates some meaning)
	e mit meiner Familie einen in die Berge gemacht.	2	Message clearly communicated.
	e einen Ausflug in die gemachtt.	2	Minor error is tolerated

rapapers.com

		www.xtrapa
M	lark Scheme	Syl Syl pe
Cambridge I	GCSE – May/June :	2015 052 23
2: Beschreiben Sie einen Tag rs schwierig und warum?	g, an dem Sie viel	Sport getrieben haben. Was w
idate's response	Ticks for Communication	Reason for mark
el Sport getrieben haben.	0	nothing of worth communicated.
Schwimmen was schwierig.	0	Meaning not conveyed (<i>was</i> doesn't communicate message in German)
Schwimmen war für mich aders schwierig.	1	Some meaning is conveyed but the message is incomplete (no reason is given).
Schwimmen war für mich ders schwierig, weil das er so kalt war.	2	Message clearly communicated.
	Cambridge I • 2: Beschreiben Sie einen Tagers schwierig und warum? rs schwierig und warum? idate's response el Sport getrieben haben. Schwimmen was schwierig. Schwimmen war für mich aders schwierig. Schwimmen war für mich aders schwierig. Schwimmen war für mich aders schwierig, weil das	Cambridge IGCSE – May/June2: Beschreiben Sie einen Tag, an dem Sie vielrs schwierig und warum?idate's responseTicks for Communicationidate's responseTicks for Communicationel Sport getrieben haben.0Schwimmen was schwierig.0Schwimmen war für mich aders schwierig.1Schwimmen war für mich aders schwierig, weil das2

Syl

Page 10	

Mark Scheme Cambridge IGCSE – May/June 2015

Session-specific guidance for Communication marks (Question 3):

3 steps to award Communication marks:

- Www.papacambridge.com 1) Check against Communication task (table) > Has the task been attempted? (no attempt no Comm. tick)
- 2) Find the best attempt at the task
- 3) In that task, is the message clear (2 ticks) or ambiguous/(unclear) (1 tick) or absent (0 ticks)? (see table above)

Question 3(a): Sie waren gestern Abend mit Ihren Freunden im Kino. Leider gab es einige Probleme. Sie schreiben einen Brief an Ihren Brieffreund/an Ihre Brieffreundin, um den Abend zu beschreiben.

	Accept	Refuse	Mark
Tick 1, Tick 2	Explanation as to whether the candidate normally <u>likes</u> going to the cinema and why		2+2
	For 2 Comm Insist on present tense. Allow anything sensible, e.g. reference to a specific place. No need to insist on inclusion of <i>weil</i> . Allow opinion in the form of description with adjective (e.g. <i>Die Filme</i> <i>im Kino sind normalerweise fantastisch</i>).		
Tick 3	Account of why the candidate went to the cinema yesterday evening For 2 Comm Insist on past tense. Allow anything sensible. No need to insist on inclusion of <i>weil</i> .		2
Tick 4	Description of problems at the cinema For 2 Comm Insist on past tense. Allow anything sensible. Allow opinion in the form of description with adjective (e.g. <i>Der Film</i> <i>war schlecht</i>).	I had two problems at the cinema	2
Tick 5	Description of what the candidate would like to do next weekendReward for communication Nächstes Wochenende möchte ich +infinitive (ie do not insist on use of werden for future reference).Reward for communication the use of the future tense, e.g. Ich werdenächstes Wochenende nach London fahren.Allow a present tense verb + future time phrase, e.g. NächstesWochenende sehe ich bei mir fern.Allow other appropriate phrases, such as Nächstes Wochenende habeich vor zu + infinitive/Nächstes Wochenende plane ich, etc.Tolerate gehen for fahrenTolerate nett for schön as description for a place		2

www.xtrapapers.com

Page 11	Mark Scheme	Syn Ser
	Cambridge IGCSE – May/June 2015	052 28

Question 3(b): Sie versuchen gut mit Ihren Nachbarn auszukommen. Schreiben Sie en Artikel für die Schülerzeitung.

	Accept	Refuse	Mai
Tick 1	Reasons why it's important for the candidate to have good neighbours Allow anything sensible (reference to company, activities together, etc.). No need to insist on inclusion of <i>weil</i> . Adjectives can convey the meaning.		2
Tick 2, Tick 3	Account of a day when the candidate helped a neighbour For 2 Comm ticks insist on past tense. Allow anything sensible.		2+2
Tick 4	Neighbours' opinions about <u>candidate's family</u> Allow anything sensible. Allow reason for opinion with or without use of <i>weil</i> . Accept use of suitable adjective as a form of reason.	Candidate's family's opinions/ Opinion about neighbours	2
Tick 5	Account of what should be done in the future for elderly neighboursReward for communication the use of modal verb +infinitive to express future intention eg In der Zukunft sollen wir + infinitive.Reward for communication the use of the future, e.g. In der Zukunft werde ich + infinitive.Allow a present tense verb + future time phrase, e.g. Wenn ich älter bin, helfe ichAllow other appropriate phrases, such as In der Zukunft habe ich vorzu + infinitive/In der Zukunft plane ich etc.		2

Question 3(c): Als Sie letztes Wochenende auf einem Straßenfest waren, haben Sie einen neuen Freund kennengelernt.

	Accept	Refuse	Mark
Tick 1	Description of where/how the candidate met his/her new friend For 2 Comm ticks Insist on past tense. Allow anything sensible. Accept accounts of what may have happened.	Repetition of the question	2
Tick 2	Description of what the candidate and his/her new friend did next For 2 Comm ticks Insist on past tense Allow anything sensible		2

Page 12	Mark Scheme S		er
	Cambridge IGCSE – May/June 2015	052 23	
Tick 4	Description of the new friend's opinions on the music at the street festival and reasons for opinions Allow anything sensible. For reasons, no need to insist on inclusion of <i>weil</i> . Allow reasons in the form of description with suitable adjective. Accept 'wir/unser' (ie include candidate with friend)	Candidate's opinions about the music (unless friend is included)	Abridge.
	Account of what the candidate and his/her new friend plan to do together in the future Reward for communication <i>Nächste Woche möchten wir</i> + infinitive (i.e. do not insist on use of <i>werden</i> for future reference). Reward for communication the use of the future tense with <i>werden</i> , e.g. <i>Wir werden nächste Woche</i> + <i>infinitive</i> . Allow a present tense verb + future time phrase, <i>e.g. Nächste</i> <i>Woche treffen wir uns in der Stadt</i> . Allow other appropriate phrases, such as <i>Nächste Woche habe ich</i> <i>vor zu</i> + <i>infinitive/Nächste Woche planen wir, etc.</i>		2

· – · ··

~~ 4 -

. .

..

Page 13

Mark Scheme

Cambridge IGCSE – May/June 2015

3.2 – award a mark out of 8 for Accurate use of verbs

Generic mark scheme for Accurate use of verbs (Question 3):

- Www.PapaCambridge.com Place a tick above the first occurrence of each correct verb, up to a maximum of 18 ticks (i) (details of how to award ticks are provided below).
- (ii) Convert the total number of ticks to a mark out of 8 using the Conversion table below.

Conversion table for Accurate use of verbs (Question 3)

Number of ticks	Mark
18+	8
16,17	7
14,15	6
12,13	5
10,11	4
8,9	3
6,7	2
4,5	1
0,1,2,3	0

[Total marks for Accurate use of verbs: 8]

xtrapapers.com

Syl

- Awarding ticks for Accurate use of verbs (Question 3)
 - both subject and verb must be correct for the verb to score a tick
 - \triangleright Subject (=subject noun or pronoun including article or possessive) + any finite verb
 - Disregard adjectives, relative clauses, qualifiers and modifiers when looking at the 'subject'
 - Minor spelling errors in the subject will be tolerated
 - Capitalisation of nouns will be considered under Other linguistic features
 - ignore inaccuracies in the use of umlauts except where lack/addition of umlaut creates another word, e.g. Accept: wir mussen (could not mean anything else), but do not accept ich mochte where ich möchte is required (word means something different).
 - verb must be in the appropriate tense to score a tick (see session-specific tables on tenses)

NB: exclude letter etiquette from verb ticks (Hallo, Wie geht es dir?) consider under OLF. Do not award a verb tick where an accurate verb form is used in a sentence that conveys no meaning.

Mark Scheme

Cambridge IGCSE – May/June 2015

Examples:

Subject with verb

Page 14	Mark Scheme Cambridge IGCSE – May/June 201	Syl. 30 per 15 052 BBC Anno-1460 Note
Subject with verb	No tick	Note
lch bin (✓)		
Ich spiele (\checkmark)	Ich spielt (no tick)	verb form must be correctly spelt
Der Mann kommt (v	✓) Den Mann kommt (no tick)	subject must be correct
Ich bin gegangen (v	✓) Ich habe gegangen (no tic	ck) insist on correct auxiliary

With reflexive verbs

Tick	No tick	Note
lch wasche mich (✓)	Ich wasche sich (no tick)	insist on correct reflexive pronoun
	Ich wasche mich das Auto (no tick)	'waschen' should not be used reflexively in this statement

With separable verbs

Tick	No tick	Note
lch lege ein Foto bei (✓)	Ich beilege ein Foto (no tick)	prefix needs to be separated where appropriate for the verb to score
Ich lege bei ein Foto (✓)		Prefix does not need to be in the correct syntactic position for the verb to score. Consider word order in OLF.
Ich habe mitgemacht (✓)	Ich habe gemitmacht (no tick)	prefix needs to be separated where appropriate for the verb to score

ver 052 052 052 052

Syı. 0521

Page 15	

Mark Scheme Cambridge IGCSE – May/June 2015

Word order

word order			
Tick	No tick	Note	
lch bin <u>geflogen</u> gestern. (✓)		Note Tolerate incorrect word order for compound tenses as long as communication is not impeded, (consider under Other linguistic features)	
Jeden Tag ich fahre mit dem Bus. (✓)		Tolerate wrong word order when main verb is not in position 2 for verb tick.	
Ich habe gesonnt mich. (✓)		Tolerate incorrect word order, consider under OLF	
Wenn das Wetter schön ist (✓), wir gehen immer in den Park. (✓)		Tolerate wrong word order in sub-clauses for verb tick. Annotate for extra ling. features.	
Wer bist du (?) (✓)	Wer du bist (?) (no tick)	inversion required with question word	

Compound tenses

Tick	No tick	Note
lch habe gekauft (✓)	Ich hat gekauft. (no tick)	auxiliary must be correct
Wir sind gefahren. (✓)	Wir haben gefahren. (no tick)	auxiliary must be correct
lch werde singen. (✓)		future credited as compound tense, so no extra tick for infinitive
Er würde ein neues Auto kaufen. (✓)		conditional credited, so no extra tick for infinitive
Wir werden mit dem Bus fahren. (✓)		1 tick for compound tense
Wir werden fahren mit dem Bus. (✓)		Tolerate incorrect word order for compound tenses as long as communication is not impeded, (consider under <i>Other linguistic features</i>)

ww.xtrapapers.com

per

Page 16	Mark Scheme	Syl Syl	b
	Cambridge IGCSE – May/June 2015	052 23	

Single auxiliary with multiple past participles

Tick	No tick	Note	onig
Wir haben gesungen und getanzt. (✓) (✓)		Wir haben gesungen = Wir haben getanzt = ti	

Verbs with negative

Tick	No tick	Note
Sie spielen nicht (✓)		tick is awarded for the correct
Sie nicht spielen (✓)		verb and subject; the negative is considered for reward in 'Other linguistic features', hence credit for the verb is unaffected by any error in position of the negative

Correct verb within meaningless statement

Tick	No tick	Note
Der Tag war lang (✓)	Der Tag war klug (<i>no</i> <i>tick</i>)	do not reward a correct verb in a meaningless statement

Infinitive/Modal constructions

Tick	No tick	Note
lch kann (✓) gut spielen. (✓)		
lch kannst (<i>no tick</i>) gut spielen. (✓)		incorrect verb form but correct infinitive
lch kann (✓) spielen (✓) gut.		Tolerate infinitive in incorrect position, Consider word order in <i>Other linguistic</i> <i>features</i>
Ich will (\checkmark) spiele. (<i>no tick</i>)		incorrect spelling of infinitive
Er hat versucht (✓) fit zu bleiben. (✓)		
Er hat versucht (✓) fit bleiben. (<i>no tick</i>)		<i>zu</i> is omitted, hence infinitive cannot be credited
Ich möchte (✓) zu studieren. (no tick)		<i>zu</i> is incorrectly added, hence infinitive cannot be credited

0045

Page 17 Mark Scheme Cambridge IGCSE – May/June 2015

Reward only the first occurrence of a verb, e.g.

- Ich mag (\checkmark) Schwimmen. Ich mag (*no tick*) auch Tennis.
- Ich mag (✓) Schwimmen. Ich mag (no tick) Tennis nicht. •
- Hier gibt es (\checkmark) Berge und Flüsse. Es gibt auch (*no tick*) ... •

However,

Www.PapaCambridge.com Ich mag (\checkmark) Schwimmen und mein Bruder mag (\checkmark) Tennis – 2 different persons of the • verb

Syl

- Mein Bruder mag Schwimmen (\checkmark) und meine Schwester mag (*no tick*) Tennis both . third person usage
- Sie ist (\checkmark) unglücklich, es ist (*no tick*) nicht gut both third person usage •

Register

Reward Language if incorrect register (du) is used as long as this is consistently done. (But note that incorrect register will be penalised under Other Linguistic Features.) If candidates' register is inconsistent within the context, i.e. if they write an inappropriate mixture of du and Sie within the same context, go with the most frequently used and only tick those for Language (if otherwise correct).

Session-specific tables on tenses for VERB TICKS

 Only answers in the correct tense can score VERB TICKS. The following tenses are appropriate/ correct in answers to Qu 3 to score verb ticks:

Task	Expected Tense
Sagen Sie, ob Sie gern ins Kino gehen und warum	Present Tense
Erzählen Sie, warum Sie gestern Abend ins Kino gegangen sind	Past Tense (Perfect or Simple Past)
Beschreiben Sie, was für Probleme es im Kino gab.	Past Tense (Perfect or Simple Past)
Sagen Sie, was Sie nächstes Wochenende vorhaben	Future or Present Tense

3b)

Task	Expected Tense
Erklären Sie, warum es für Sie so wichtig ist, gute Nachbarn zu haben.	Present Tense
Beschreiben Sie einen Tag an dem Sie einen Nachbarn geholfen haben	Past Tense (Perfect or Simple Past)
Erklären Sie, was die Nachbarn über Ihre Familie denken	Present Tense
Sagen Sie, was man in der Zukunft für ältere Nachbarn tun kann	Future, Conditional or Present Tense

www.xtrapapers.com
N.D
052 Paper
and an

Page 18	Mark Scheme	
	Cambridge IGCSE – May/June 2015	

.

3c)	3
Task	Expected Tense
Erzählen Sie, wie Sie diesen neuen Freund kennengelernt haben.	Past Tense (Perfect or Simple Past
Beschreiben Sie, was Sie mit diesem Freund danach gemacht haben.	Past Tense (Perfect or Simple Past)
Sagen Sie, wie Ihr Freund die Musik auf dem Straßenfest gefunden haben <u>und</u> warum.	Past Tense (Perfect or Simple Past) Or Present Tense
Sagen Sie, was Sie mit diesem Freund in der Zukunft unternehmen werden	Future or Present Tense

Page 19

Mark Scheme

Cambridge IGCSE – May/June 2015

3.3 – award a mark out of 12 for Other linguistic features

Generic mark scheme for Other linguistic features (Question 3):

Www.PapaCambridge.com Award a mark out of 12 for Other linguistic features, according to the Grade descriptors in the (i) table below (please see Note on using mark schemes with Grade descriptors (last page of mark scheme):

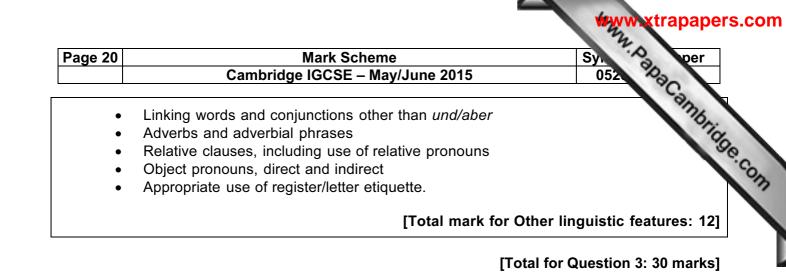
Grade descriptors for Other linguistic features (Question 3)

11–12	 Uses a wide range of structures effectively; produces longer, fluent sentences with ease. Highly accurate at this level, though not necessarily faultless. Makes effective use of a wide range of vocabulary fully appropriate to the task.
9–10	 Attempts a range of structures with a good degree of success. More complex language usually error-free. Uses a variety of relevant vocabulary at this level.
7–8	 In control of simple structures. Varied success with more complex structures. Accuracy is fairly consistent throughout. Errors may occur when more ambitious language is attempted. Has sufficient vocabulary to add some interest to the writing.
5–6	 Attempts more than basic structures. On balance, the work is more accurate than inaccurate. Straightforward vocabulary relevant to the task.
3–4	 Reliant on basic structures. Some examples of correct language. Meaning usually conveyed. Basic vocabulary.
1–2	A few phrases or short sentences are accurate enough to be comprehensible. Very simple sentence structure.
0	One or two disjointed words or short phrases may be recognisable.

- (ii) Consider the extent to which the following are used correctly and appropriately when assessing the candidate's control of structures:
 - Use of capital/lower-case letters in nouns and pronouns
 - Use of nouns (case agreement and use of determiners)
 - Use of prepositions, followed by case agreement
 - Adjectives (including comparatives and superlatives), possessives and demonstratives
 - Word order (inversion, verb position in relative/subordinate clauses, verb position in compound tenses, word order with direct/indirect objects, word order with separable and reflexive verbs and time/manner/place)
 - Subordinate clauses (use of wenn, weil, dass, als, seit, etc.)
 - Negatives (nicht, nie, weder...noch, use of kein)

PA CAMBRIDGE

w xtrapapers.com



Note on using mark schemes with Grade descriptors

It is important that you award marks positively. In order to ensure that you reward achievement rather than penalise failure or omissions, you should start at the bottom of the mark scheme and work upwards through the descriptors when awarding marks.

You should adopt a 'best fit' approach. You must select the set of descriptors provided in the mark scheme that most closely describes the quality of the work being marked. As you work upwards through the mark scheme, you will eventually arrive at a set of descriptors that fits the candidate's performance. When you reach this point, you should always then check the descriptors in the band above to confirm whether or not there is just enough evidence to award a mark in the higher band.

For example, when marking Question 3 you may find that a candidate uses a variety of relevant vocabulary but has varied success with more complex structures. In such cases, you will need to award a mark that takes into account both the strengths and weaknesses of the piece of work.

To select the most appropriate mark within each set of descriptors, use the following guidance:

- If most of the descriptors fit the piece (and after you have considered the band above), award the top mark in the band.
- If there is just enough evidence (and you had perhaps been considering the band below), award the lowest mark in the band.

Note on irrelevant material

In the case of a deliberately evasive answer which consists entirely of irrelevant material exploited in defiance of the rubric, a score of 0 is given. These are extremely rare. The genuine attempt to answer the question which fails due to a misunderstanding of the rubric will normally lose Communication marks but will score for Language. You should consult your Team Leader.