

UNIVERSITY OF CAMBRIDGE INTERNATIONAL EXAMINATIONS International General Certificate of Secondary Education

GREEK

Paper 3 Speaking and Listening Role Play Booklets One – Nine TEACHERS' NOTES

TIONS 0543/03 1 March – 30 April 2011

Approx. 15 minutes

No Additional Materials are required.

READ THESE INSTRUCTIONS FIRST

Each candidate's Speaking and Listening Examination must consist of the following **three** parts:

Part One of the examination is two role plays, one Speaking role play and one Listening role play. The role play situations are set out on pages 17–28 of this booklet and must be followed carefully by the teacher/Examiner. The teacher/Examiner must play his/her role as prescribed by CIE in order that candidates are given the opportunity to attempt all tasks. Extra tasks must not be created. Candidates should study the situation for fifteen minutes and then be prepared to act the roles assigned to them and respond to the parts played by the teacher/Examiner.

Part Two of the examination starts with a presentation by the candidate on a topic of his/her choice. The teacher/Examiner must allow the candidate to speak for 1–2 minutes on his/her prepared topic and then follow this up with specific spontaneous questions related to the topic. This section of the examination should last **about five minutes** in total.

Part Three of the examination is a spontaneous conversation of a more general nature and should last **about five minutes**.

In the interests of candidates, Centres must adhere to the stipulated timings for the Topic Presentation/Conversation and General Conversation.

Both role plays and conversations should be marked by the Centre according to the instructions, and a sample recorded for external moderation.

This document consists of 30 printed pages and 2 blank pages.



		www.xtrapapers.com
	2	4.D2
	Contents	"aCan
1 2 3 4 5 6 7 8 9	ISTRATIVE ARRANGEMENTS Examination period Appointment of teacher/Examiner Materials for the Speaking and Listening examination Recorded sample Two types of mark sheet are provided Despatch of materials to CIE for External moderation Arrangements for the examination Conduct of the examination Recording of candidates	Pag Pag 3 3 3 4 4 4 5 5 6
10	Internal moderation	7
Tes Tes Tes	TURE OF THE EXAMINATION sts 1 and 2: Role Plays st 3: Topic Presentation/Conversation st 4: General Conversation tening/Comprehension	8 8 9 10 11
Tab	NG INSTRUCTIONS ble A – Test 1: Role Play A (Speaking) ble B and Table C – Test 2: Role Play B (Listening)	12 13 14

Table D – Tests 3 and 4: Topic Presentation/Conversation and General Conversation15Table E – Tests 3 and 4: Topic Conversation and General Conversation16

ROLE PLAYS

Each candidate role play booklet contains two role plays. The list below gives details of the pages on which the role play booklets appear in this booklet.

	Role Play A	Role Play B
BOOKLET ONE	Page 17	Page 20
BOOKLET TWO	Page 17	Page 23
BOOKLET THREE	Page 17	Page 26
BOOKLET FOUR	Page 18	Page 20
BOOKLET FIVE	Page 18	Page 23
BOOKLET SIX	Page 18	Page 26
BOOKLET SEVEN	Page 19	Page 20
BOOKLET EIGHT	Page 19	Page 23
BOOKLET NINE	Page 19	Page 26

THE WORKING MARK SHEET

THE COVER SHEET FOR MODERATION SAMPLE

ADMINISTRATIVE ARRANGEMENTS

1 Examination period

Www.papaCambridge.com The Speaking and Listening examination takes place before the main examination period between 1 March and 30 April for the June examination. Each Centre decides on a convenient period within these dates for its Speaking and Listening examinations.

It is important that dates given for the completion of the Speaking and Listening examination and the despatch of recordings and mark sheets to CIE (see paragraph 6) are adhered to in order to allow sufficient time for moderation.

2 Appointment of teacher/Examiner

Each Centre selects its own teacher/Examiner to conduct and assess the Speaking and Listening examination for its candidates. This is normally a teacher from within the Languages department, but could be someone local from outside the Centre. CIE is not responsible for any fees agreed.

In the interests of standardisation there will be only one teacher/Examiner per Centre. Where a Centre wishes to use additional teacher/Examiners because it has a large number of candidates, permission to do so **must** be sought from the IGCSE Languages Group at CIE before the start of each Speaking and Listening examination period. Permission to use more than one teacher/Examiner will only be granted on the understanding that teacher/Examiners at the Centre work together to ensure a common approach to the conduct of the Speaking and Listening examination and the application of the mark scheme. The sample the Centre submits to CIE should include the work of each teacher/Examiner and a Speaking and Listening Examination Working Mark Sheet should be submitted for each teacher/Examiner, with candidate names and numbers clearly entered. Please see paragraph 10 (Internal Moderation) for further details.

3 Materials for the Speaking and Listening examination

Confidential test materials (Teachers' Notes Booklet and Role Play Booklets) are despatched approximately two to three weeks before the assessment period. These should be opened four working days before the Centre's assessment starts and studied carefully by the teacher/Examiner before conducting his/her first Speaking and Listening examination. Teacher/Examiners who have prepared their own roles fully and are confident in what they are doing are better able to help candidates who experience any difficulty. Once the materials have been opened, the tests must be completed as soon as is realistically possible. Once the Centre has completed its Speaking and Listening examinations, the materials remain confidential and must be kept in a secure place by the Centre until the end of the examination period (i.e. until 30 April for the June examination).

Recorded sample 4

ch teacher/Examines: idates. In order to allow CIE to check accurately the standard of assessment, each teacher/ must record and send to CIE a sample from each Centre at which he or she examines:

- Centres entering 1–16 candidates must send the recordings of all candidates.
- Centres entering 17 or more candidates must send:
 - (i) the recordings of the first 10 candidates according to candidate number

and

(ii) the recordings of 6 candidates across the ability range, e.g. 2 good, 2 middling, 2 weak. The candidates selected should be representative of the range of marks awarded by the Centre and should be spread as evenly as possible across that range. If possible, the recordings of the strongest and the weakest candidates at the Centre should be included, with the other recordings spaced at equal intervals in between.

NB. Centres entering 17 or more candidates must send a total of 16 recordings: the category (ii) candidates must be chosen from candidates who do not fall into category (i). In Centres with just over 17 candidates, CIE accepts this may mean that the category (ii) candidates are not fully representative of the range.

The recording should be carried out in accordance with the instructions headed 'Recording of Candidates' (see paragraph 9). The recording must be sent to CIE together with the Moderator copy of the completed MS1 mark sheet and copies of the completed Speaking and Listening Examination Working Mark Sheet and Cover Sheet for Moderation Sample (see pages 30 and 31).

Two types of mark sheet are provided 5

- (a) The Speaking and Listening Examination Working Mark Sheet is provided in this booklet (see page 30) and should be photocopied as required. It is a working document to be completed during each candidate's Speaking and Listening examination. Candidates must be marked as they are being examined and not afterwards from a recording. The marks for each section of the examination must be entered in detail as specified in the Marking Instructions. All additions must be carefully checked.
- (b) The total marks must then be transferred to the computer-printed Internal Assessment Mark Sheet (MS1) or to CAMEO for Centres submitting marks electronically.

6 **Despatch of materials to CIE for External Moderation**

- (a) Mark sheets and recordings are to be returned to CIE once all the Speaking and Listening examinations have been completed. The deadline for receipt by CIE of these items is 15 May for the June examination. Centres must not wait until the end of the assessment period before despatching them.
- (b) (i) The Board copy of the completed Internal Assessment Mark Sheet (MS1) must be returned to CIE in the separate envelope provided.
 - (ii) The following items must be sent, to reach CIE by no later than 15 May for the June examination:

- Www.Papacambridge.com a copy of the completed Speaking and Listening Examination Working Mark Sheet
- a copy of the completed Cover Sheet for Moderation Sample
- the recorded sample
- Teacher-marked role play booklets for all candidates
- details of Internal Moderation procedures (only for Centres permitted to use more than one teacher/Examiner).
- (c) Copies of both types of mark sheet are to be retained by the Centre in case of postal losses or delays.

7 Arrangements for the examination

- (a) Quiet conditions: Centres should ensure well in advance of the Speaking and Listening examination that a suitably guiet room will be available. Rooms which are too close to a playground, recreation room or noisy classroom are to be avoided. It is essential to exclude unnecessary background noise, e.g. lawn-mowers, phones. Notices must be displayed to prevent interruptions from people entering the room unaware that an examination is in progress.
- (b) Invigilation: examination conditions must prevail in the area where the Speaking and Listening examination takes place, including the space set aside for a candidate to study the role play situations. Adequate supervision must be provided to ensure that each candidate can study alone and in silence and that candidates leaving the interview room do not communicate with those waiting to enter. Candidates are not allowed to bring any notes for use during their preparation time. Nor are they allowed to make notes.
- (c) The examination room: Centres should ensure that a suitably-sized, e.g. not too big, room will be available. Candidates must be examined singly. No other person should be present during the examination with the exception of another teacher/Examiner or an Officer from CIE. In those cases where it is necessary for a second teacher/Examiner to be present during the Speaking and Listening examination, only one teacher/Examiner must conduct each examination.

The teacher/Examiner should be positioned so that they face the candidates when they enter the room, with a table between themselves and the candidates. Candidates should not be positioned where they can see what the teacher/Examiner is writing on the mark sheets as this can be distracting.

Teacher/Examiners must not smoke in the interview room or in the presence of candidates. Smokers should arrange for breaks in the timetable as necessary.

Conduct of the examination 8

(a) Teacher/Examiners should do their best to put candidates at their ease, e.g. by smiling when they enter the room, and indicating where they should sit. A good teacher/Examiner will usually send a candidate out of the interview room smiling, no matter how good or bad the performance has been. However, the use of expressions such as 'very good', which candidates may interpret as a comment on performance, should be avoided.

Www.papacanbridge.com (b) In addition, teacher/Examiners should not walk about or distract candidates in a (e.g. by doodling or fiddling with papers, etc.); should always appear interested, eva mundane matters; should never show undue surprise, impatience or mockery; and should never correct a candidate.

9 **Recording of candidates**

The Centre is responsible for supplying blank cassettes/CDs for the recording of its moderation sample: these will not be supplied by CIE. The Centre is also responsible for supplying recording equipment (e.g. cassette recorder and microphone). All recording equipment, including cassettes/CDs, must be of as high a standard as possible to ensure that moderation samples are clearly audible. In order to ensure that recording levels are satisfactory for both candidates and teacher/Examiner, the equipment to be used must be tested in situ some time before the actual examination, ideally with one of the candidates.

If at all possible, external microphones should be used so that separate microphones can be used for the candidate and the teacher/Examiner. If only one microphone is used it should be placed nearer to the candidate than to the teacher/Examiner. With a softly-spoken candidate the microphone should be placed even nearer to the candidate before the start of the examination.

Moderation samples must be recorded at normal speed onto either C90 audiocassettes or standard format CDs. Mini cassettes and mini CDs must not be used. Where Centres make use of digital recording software, each candidate's file must be saved individually and saved as .mp3 so that it can accessed for the purposes of moderation.

If C90 cassettes are used, these are 45 minutes per side and therefore 6 Speaking and Listening examinations should fit on each cassette, 3 on each side. An audio CD will record approximately 80 minutes of sound/5 candidates.

The recording must not be stopped once a candidate's examination has started.

Each cassette/CD must be introduced by the teacher/Examiner, as follows:

- 'Cassette/CD number ...
- Centre number e.g. GR 215
- Centre name e.g. King's College, Athens
- Syllabus number 0543
- Syllabus name IGCSE Greek
- Name of Examiner e.g. Mr R Peters
- Date e.g. March 2nd 2011'

Each candidate must be introduced by the teacher/Examiner, as follows:

'Candidate number e.g. 047 Candidate name e.g. Jane Williams Role Play Booklet e.g. Number 4'

After the last recording on side A of a cassette the teacher/Examiner must announce 'No more recordings on this side. Recording continues on side B'. Cassettes must be wound on to the end before turning over or starting a new cassette.

After the last candidate on each cassette/CD, the teacher/Examiner must announce 'end of cassette/CD number ...'; and after the last candidate on the last cassette/CD 'end of examination'.

Cassettes

Www.papaCambridge.com Each cassette box must be clearly labelled with syllabus name, syllabus/component Centre name/number and candidate name/number in recording order. Labels are prov CIE for this purpose. In addition each cassette must be labelled with syllabus/component nu and Centre number.

CDs

Each CD sleeve must be labelled with syllabus name, syllabus/component number, Centre name/number and candidate name/number in recording order. Each CD must be labelled with syllabus/component number and Centre number. CD-friendly marker pens must be used to label CDs as the use of biro, for example, may make the contents of the CD unreadable.

Each recorded file on the CD must be clearly named using the following convention:

Centre number candidate number syllabus number component number.

Before cassettes/CDs are despatched, spot checks must be made to ensure that every candidate is clearly audible. Cassettes must then be rewound to the start of side 1.

If for any reason the cassette/CD has failed to record or there are problems with the audibility of the recordings, the Centre must contact CIE Customer Services immediately to seek advice.

10 Internal moderation

Where Centres with large numbers of candidates request permission from CIE to use more than one teacher/Examiner to conduct and assess the Speaking and Listening examination for their candidates, this will be granted on the understanding that the following procedures are put in place. The purpose of these procedures is to ensure that marks submitted by the Centre are consistent for all candidates, irrespective of which teacher/Examiner conducted and assessed the examination:

- The teacher/Examiners conducting and assessing Speaking and Listening examinations at the Centre must work together to ensure a common approach to the conduct of the Speaking and Listening examination and the application of the mark scheme.
- One teacher/Examiner at the Centre must take responsibility for the standardisation of the • marking of teacher/Examiners at the Centre. This person must ensure that all candidates taking the 0543/3 Speaking and Listening examination at the Centre are judged against the same standards and that a valid rank order of candidates for the Centre as a whole is produced. Standardisation can take various forms, but the initial marking of each candidate must be done as the test is being conducted and not on the basis of a recording.
- The Speaking and Listening examinations of all candidates at the Centre must be recorded. • A recorded sample for External Moderation should then be produced according to the instructions in paragraph 4 (Recorded sample), with the additional requirement that the sample should, as far as possible, include equal numbers of recordings from each teacher/Examiner used at the Centre. A Speaking and Listening Examination Working Mark Sheet should be submitted for each teacher/Examiner, with candidate names and numbers clearly entered.
- The final column on the Working Mark Sheet (Internal and/or External Moderation) must be used to record the results of Internal Moderation and details of the Centre's Internal Moderation procedures must be enclosed with the materials for External Moderation.

STRUCTURE OF THE EXAMINATION

Tests 1 and 2: Role Plays (about 5 minutes) 30 marks

e should be used each candidate one le Play A (Speaking) (a) A number of alternative role play booklets are supplied by CIE, and these should be used random during each session of examining. The teacher/Examiner gives each candidate on booklet containing two role play situations (Role Play A and Role Play B). Role Play A (Speaking) consists of five tasks (numbered 1-5 in the role play booklet). Role Play B (Listening) consists of up to ten tasks. Candidates must be examined in both role play situations in the booklet they have been given and must complete all the tasks specified in their booklet. Having given the first candidate 15 minutes to prepare his/her two situations, the teacher/Examiner should hand a different booklet to the second candidate to prepare while the first candidate is being examined.

Candidates may not make written notes during their preparation time. They must take the role play booklet they have prepared into the examination room and must hand this to the teacher/Examiner once the examination is over so that the teacher/Examiner can later mark the responses on Role Play B. Please ensure that each candidate writes their Centre number, candidate number and name on the front of their booklet before handing it in.

Teacher/Examiners should note that although the timing for the role plays is given as 5 minutes, the actual time it takes to complete them will often be less and will vary from candidate to candidate.

Test 1: Role Play A (Speaking)

(b) The role of the teacher/Examiner is specified on pages 17-19 of this booklet. Usually, the teacher/Examiner has to initiate the dialogue. The teacher/Examiner is to assume the role of a well-disposed native speaker with no knowledge of the candidate's first language.

Teacher/Examiners are asked to prepare the Role Play A situations carefully and ensure that they play their role as prescribed by CIE in order that candidates are given the opportunity to attempt all the required tasks. The teacher/Examiner must not create extra tasks, nor must s/he omit tasks.

- (c) Each situation must be carried out in full. If the candidate cannot handle one of the tasks set, the teacher/Examiner should not leave too long a pause but should lead the candidate on to the next task.
- (d) Should a candidate miss out a task, the teacher/Examiner should try to guide him/her back to it, in as natural a way as possible, e.g. by repeating or rephrasing a question if the candidate fails to complete the task at the first attempt or gives an ambiguous response. It does not matter to Moderators that this may lead to tasks occurring in a different order, as long as they are all attempted. However, teacher/Examiners must ensure that when rephrasing a task they do not change its nature, e.g. if the task requires the candidate to produce a particular vocabulary item and this is in fact supplied by the teacher/Examiner, no credit can be given.

For mark scheme, see Table A of the Marking Instructions.

Test 2: Role Play B (Listening)

(e) The role of the teacher/Examiner is specified on pages 20-28 of this booklet. Usually, the candidate has to initiate the dialogue and must ask the teacher/Examiner the guestions provided in the role play booklet. After listening to the teacher/Examiner's response to each question, the candidate must tick the appropriate box(es) or complete the notes provided in the role play booklet.

Www.papacambridge.com (f) The teacher/Examiner is to assume the role of a well-disposed native speaker with of the candidate's first language. Teacher/Examiners must ensure that they response candidate's questions exactly as prescribed by CIE in order that all candidates are give opportunity to attempt all the required tasks. The teacher/Examiner must not create extra ta nor must s/he omit tasks.

Should a candidate miss out a task, the teacher/Examiner should try to guide him/her back to it, in as natural a way as possible. It does not matter to Moderators that this may lead to tasks occurring in a different order, as long as they are all attempted.

In Role Play B candidates are permitted to ask the teacher/Examiner to repeat the response to a question. In such cases, the response must be repeated exactly as it appears in this booklet: it must not be re-worded in any way.

(g) There are 5 marks available for Listening/Comprehension (see Table B) and each candidate's mark should be noted on the Speaking and Listening Examination Working Mark Sheet during the examination.

Once all the Speaking and Listening examinations have been completed, the teacher/Examiner should mark each candidate's written responses to the Role Play B tasks. The mark schemes are provided in Table C. The mark out of 10 should be noted on the front of the role play booklet before being transferred to the Speaking and Listening Examination Working Mark Sheet. All role play booklets must be sent to CIE together with the recorded sample.

For mark schemes, see Table B and Table C of the Marking Instructions.

Test 3: Topic Presentation/Conversation (about 5 minutes) 30 marks

- (a) This part of the examination starts with a one to two minute presentation by the candidate on a topic of their choice which they will have prepared in advance. The teacher/Examiner will follow up the presentation with specific questions on the topic bringing the total time for the Topic Presentation and Topic Conversation to approximately 5 minutes.
- (b) It is not expected that all candidates within a Centre will prepare the same topic. Candidates must be encouraged to choose a topic in which they have a personal interest. Suitable subjects might be, for example: 'School life', 'Hobbies and pastimes' (general or specific), 'My country', 'Life in another country', 'My ambitions', 'Holidays'. Topics dealing with politics or social and economic issues are ambitious for this level of achievement and may disadvantage candidates if they do not possess the linguistic skills and maturity of ideas which such topics necessitate. Candidates should not be allowed to present 'Myself' or 'My life' as topics as these can often pre-empt the General Conversation section.
- (c) Candidates may use illustrative material, e.g. photographs, if this seems appropriate to their topic, but are not allowed to use written notes of any kind.
- (d) The teacher/Examiner must allow the candidate to speak for one to two minutes uninterrupted on their chosen topic before starting the Topic Conversation. Where a candidate has been talking for two minutes and shows no sign of finishing their Topic Presentation, the teacher/Examiner must interrupt and start the Topic Conversation.
- (e) In the Topic Conversation, candidates should be able to respond to the teacher/Examiner's questions in a spontaneous and natural manner. It is the extent to which candidates can manipulate their prepared material according to the needs of the teacher/Examiner that determines their marks: candidates must not be allowed to deliver a prepared monologue or a series of obviously prepared replies.

Www.papacambridge.com (f) The teacher/Examiner must try to extend the candidate as far as possible by give opportunity to provide opinions and justifications and use a variety of tenses. Candidate not show that they are able to convey past and future meaning cannot be awarded a man Satisfactory band or above on Scale (b) (see Table D of the Marking Instructions). In ord extend the candidate as far as possible, the teacher/Examiner should probe, explore, ask explanations, enlargements, descriptions (how? when? why? tell me a bit more about...etc.).

For mark scheme, see Table D of the Marking Instructions.

Test 4: General Conversation (about 5 minutes) 30 marks

(a) (a) The teacher/Examiner must indicate to the candidate the point of transition from Topic Conversation to General Conversation.

It can be helpful to ease the candidate into the General Conversation either by starting out from a point of interest noted earlier, or by asking a couple of general 'starter' questions relating to the candidate's everyday life.

Questioning in the General Conversation must not cover the same material as the Topic Conversation, e.g. if the candidate has talked about Sport in the Topic Conversation, it is not appropriate for the teacher/Examiner to return to this topic in the General Conversation.

The General Conversation must last the stipulated 5 minutes for each candidate. Some candidates may dry up after a few minutes, but it is important to persevere with the conversation (e.g. by complete changes of subject), so that they are given every opportunity to do themselves justice.

(b) The teacher/Examiner should aim to cover at least two or three of the Defined Content Topics in this section of the examination (these are listed in the Curriculum Content section of the syllabus booklet). Examples of suitable topics are school (subjects, number of periods, times, games, etc.), home, town, journey to and from school, free time (evenings, weekends), holidays, hobbies. All candidates can reasonably be expected to have the command of vocabulary and idiom necessary to discuss these topics.

Precise factual information or knowledge is not required, and candidates should not be penalised for lack of such knowledge. The teacher/Examiner should be ready to pass on guickly to another topic if candidates are obviously out of their depth. Care should be taken to avoid questions which might cause embarrassment, e.g. where a candidate has only one parent. (Centres are requested to supply such information to the teacher/Examiner in advance.)

- (c) Candidates are expected to give natural replies to questions so their answers need not be in the form of complete sentences. However, candidates whose conversation consists largely of monosyllabic or disjointed replies cannot gain much credit for such a performance, and it is therefore the teacher/Examiner's responsibility to avoid questions inviting answers of simply 'yes' or 'no'. Instead, the teacher/Examiner must use a variety of question types and interrogative adverbs, ranging from a basic level of simple questions which demand short predictable responses, e.g. when? how many? how long? with whom? with what? how? etc. to more searching questions such as why? tell me about... what do you think about?
- (d) Questions should be adjusted to the candidate's ability. However, as in the Topic Conversation, the teacher/Examiner must try to extend the candidate as far as possible by giving them the opportunity to provide opinions and justifications and use a variety of tenses (themes could be past visits to other countries, plans for the future, etc.). Candidates who do not show that they are able to convey past and future meaning cannot be awarded a mark in the Satisfactory band or above on Scale (b) (see Table D of the Marking Instructions). More able candidates may not be able to do themselves justice if the more stretching questions are avoided.

- Www.papacambridge.com (e) Candidates should be prompted and encouraged where necessary and long silences avoided. However, a candidate should not be interrupted unless it is clear that he or she complete the answer. Incorrect answers should never be corrected, nor answers supplied none are given. Questions should be rephrased (rather than repeated) in an attempt to mainta the dialogue.
- (f) The use of vocabulary or phrases from the candidate's first language should be avoided, except in the case of particular institutions e.g. names of examinations, types of school, etc.
- (g) The teacher/Examiner must avoid talking too much themselves and limiting the amount of time available to the candidate to show what they can do. The onus is on the candidate to show that he or she can converse adequately in the language, but at the same time it is up to the teacher/Examiner to make sure that the candidate is given every opportunity to do so by following up any opening given.

For mark scheme, see Table D of the Marking Instructions.

Listening/Comprehension 10 marks

At the end of the examination, based on the candidate's overall performance in the Topic and General Conversation sections, the teacher/Examiner awards a mark out of 10 for Listening/Comprehension.

For mark scheme, see Table E of the Marking Instructions.

xtrapapers.com

MARKING INSTRUCTIONS

to be photoco Use the Speaking and Listening Examination Working Mark Sheet (see page 30: to be photoco as required).

Test 1 Role Play A (Speaking). 15 marks. Use Table A.

Enter the mark for each task in the five columns 1–5 of the Speaking and Listening Examination Working Mark Sheet.

Test 2 Role Play B (Listening). 15 marks. Use Table B and Table C.

- Enter the mark (maximum 5) for Listening/Comprehension (Table B) in column 6. (i)
- (ii) Enter the mark (maximum 10) for the written responses (Table C) in column 12 once all the Speaking and Listening examinations have been completed.

Test 3 Topic Presentation/Conversation. 30 marks. Use Table D.

- (i) A mark out of 15 on Scale (a) Responsiveness. Enter the mark in column 7.
- (ii) A mark out of 15 on Scale (b) Linguistic content. Enter the mark in column 8.

Test 4 General Conversation. 30 marks. Use Table D.

Mark as for Test 3 using Table D. Enter marks out of 15 in columns 9 and 10.

Listening/Comprehension (Tests 3 and 4). 10 marks. Use Table E.

Enter the mark (maximum 10) in column 11.

Add the marks and enter the total, in large figures, in the column headed Total Mark. Please double check the addition as even small errors create problems.

Marking: General Principles

- 1 Teacher/Examiners are urged to use the full range of marks, bearing in mind that it is not necessary for a candidate to be of native speaker standard in order to be given maximum marks within any single category.
- 2 The general approach is a positive one and marks should be awarded based on what the candidate can do rather than deducted for errors.
- Above all else, teacher/Examiners should be consistent in their marking. The moderation 3 process allows for adjustments to be made to consistently harsh or consistently generous marking. Where teacher/Examiners are unsure of the mark to award, they should err on the side of generosity.

TABLE A – Test 1: Role Play A (Speaking) (15 Marks)

In this part of the examination the teacher/Examiner plays the part of a patient and wellforeigner with no knowledge of the candidate's first language.

Www.PapaCambridge.com The role play tests the ability of the candidates to communicate needs, information, requests, etc, in plausibly life-like situations. Intelligibility is therefore more important than grammatical or syntactic accuracy. However, verbal communication only is assessed: credit is not given for gestures, facial expressions or other non-verbal forms of communication.

Candidates are required to give natural responses, not necessarily in the form of full sentences. The use of appropriate register and correct idiom is rewarded.

Each of the five tasks to be performed in Role Play A (Speaking) will be assessed on the scale below. Marks may not be awarded for the completion of tasks other than those specified by CIE in the Role Play Booklets/Teachers' Notes Booklet, nor for tasks that are omitted.

An accurate utterance which not only conveys the meaning but which is expressed in native idiom and appropriate register. Minor errors (adjective endings, use of prepositions, etc) are tolerated. The utterance is intelligible and the task of communication is achieved.	
The language used is not necessarily the most appropriate to the situation and may contain inaccuracies which do not obscure the meaning.	2
Communication of some meaning is achieved, but the native speaker would find the message ambiguous or incomplete.	1
The utterance is unintelligible to the native speaker.	0

- NB 1 If there are two elements in a task and only one is completed, then a maximum of one mark only may be awarded.
 - 2 When awarding marks, teacher/Examiners should start at the bottom of the mark scheme and work upwards:
 - 0 = nothing of worth communicated
 - 1 = partial communication
 - 2 = all points communicated but with some linguistic inaccuracies meaning clear
 - 3 = meaning clear and accurately conveyed.
 - **3** Short utterances, if appropriate, can be worth three marks.

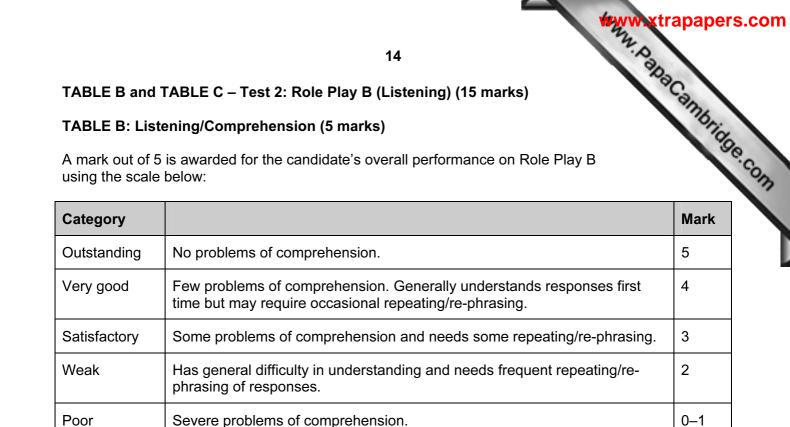


TABLE C: Responses to tasks (10 marks)

Question no.	Role Plays 1, 4, 7	Role Plays 2, 5, 8	Role Plays 3, 6, 9
1	В	A	С
2	19, 31	22, 26	21, 19
3	С	А	В
4	A, D	B, E	C, F
5	С	А	В
6 (a)	С	А	В
6 (b)	A	С	В
7	16 4 85	07 9 24	1 65 93

TABLE D – Tests 3 and 4: Topic Presentation/Conversation and General Conversation marks)

Each of Tests 3 and 4 is marked on two scales:

- s of immediacy of topic. Responsiveness. This assesses the candidate's response in terms of immediacy of Scale (a) reaction/response, fluency of response, presentation of material in the topic.
- Scale (b) Linguistic content. This assesses the linguistic content of the candidate's answers in terms of the complexity, accuracy and range of structures, vocabulary and idiom.

Category		Mark
Outstanding	 (a) A spontaneous interchange between candidate and Examiner. Responds confidently to all question types. Fluent. Not necessarily of native speaker standard. (b) Very accurate use of structures, vocabulary and idiom with occasional errors in more complex language. Not necessarily of native speaker standard. 	14–15
Very good	 (a) Can respond satisfactorily to both straightforward and unexpected questions. (b) Wide range of mostly accurate structures, vocabulary and idiom. 	12–13
Good	 (a) Has no difficulty responding to straightforward questions and responds fairly well to unexpected ones, particularly when they are re-phrased. (b) Good range of generally accurate structures, varied vocabulary. 	10–11
Satisfactory	 (a) Responds satisfactorily to straightforward questions but has difficulty responding to some unexpected ones and needs some re-phrasing. Fairly fluent, but some hesitation. (b) Adequate range of structures and vocabulary. Can convey past and future meaning; some ambiguity. 	
Weak	 (a) Has difficulty responding to even straightforward questions, but still attempts an answer. (b) Shows elementary, limited vocabulary and faulty manipulation of structures. 	4–6
Poor	(a) Has great difficulty in replying to the questions.(b) Shows very limited range of structures and vocabulary.	0–3

TABLE E – Tests 3 and 4: Topic Conversation and General Conversation (1 x 10 ma

Listening/Comprehension (10 marks)

10 ma A mark out of 10 is awarded based on the candidate's overall performance in the Topic Conversatio and the General Conversation.

Category		Mark
Outstanding	No problems of comprehension. A spontaneous interchange between candidate and Examiner.	9–10
Very good	Generally understands questions first time, but may require occasional re-phrasing.	7–8
Good/Satisfactory	Understands straightforward questions but has difficulty with some unexpected ones and needs some re-phrasing.	5–6
Weak	Has difficulty even with straightforward questions and needs frequent repeating/re-phrasing of responses.	3–4
Poor	Frequently fails to understand the questions.	0–2

For Role Play Cards One, Two, Three. Role Play A (Speaking)

Α

Υποψήφιος/ α: ο εαυτός σου Εξεταστής/ ρια: σερβιτόρος/σερβιτόρα σε ελληνική ταβέρνα

g) α Βρίσκεσαι στην Κέρκυρα για διακοπές. Είναι βράδυ και κάθεσαι για φαγητό σε μια ταβέρνα στην παραλία.

- Πες: «Καλησπέρα σας. Είσαστε έτοιμος/έτοιμη να παραγγείλετε;». E
- Υ Χαιρέτισε τον σερβιτόρο/τη σερβιτόρα και πες ότι είσαι έτοιμος/έτοιμη να παραγγείλεις.
- Πες: «Για κύριο πιάτο απόψε έχουμε μόνο φρέσκο ψάρι στα κάρβουνα και χοιρινές E μπριζόλες. Τι προτιμάτε;».
- Υ Διάλεξε ένα από τα δύο πιάτα που αναφέρει ο σερβιτόρος/η σερβιτόρα, λέγοντας ότι έφαγες το άλλο το προηγούμενο βράδυ.
- Е Πες «Ωραία! Θα θέλατε κάτι άλλο από τον καταλόγο; Ορεκτικό ή ποτό;».
- Υ Ζήτησε μια σαλάτα και κάτι να πιείς.
- E Πες «Εντάξει! Και σε όλους τους πελάτες απόψε προσφέρουμε στο τέλος δωρεάν πολύ νόστιμους λουκουμάδες. Είναι τα γενέθλια του ιδιοκτήτη!».
- Υ Άκουσε τον σερβιτόρο/τη σερβιτόρα και αντίδρασε δείχνοντας ευχαρίστηση.
- Ε Πες: «Έρχονται όλα σε δέκα λεπτά.».
- Υ Ευχαρίστησε τον σερβιτόρο/τη σερβιτόρα και κάνε μια ερώτηση για τον τρόπο πληρωμής (επιταγή; πιστωτική κάρτα;).
- Απάντησε κατάλληλα και κλείσε τον διάλογο. E

For Role Play Cards Four, Five, Six. Role Play A (Speaking)

Α

Υποψήφιος/ α: ο εαυτός σου Εξεταστής/ ρια: υπεύθυνος/υπεύθυνη μουσείου

Anna Anna Cambridge Com Βρίσκεσαι στην Αθήνα και θέλεις να επισκεφθείς το καινούριο μουσείο της Ακρόπολης. Μιλάς στο τηλέφωνο με τον υπεύθυνο/την υπεύθυνη του μουσείου για να πάρεις πληροφορίες.

- Е Πες: «Μουσείο Ακρόπολης, καλημέρα σας. Πώς μπορώ να σας βοηθήσω;».
- Υ Χαιρέτισε τον υπεύθυνο/την υπεύθυνη και ρώτησε πότε είναι ανοικτό το μουσείο.
- Πες: «Το μουσείο είναι ανοικτό κάθε μέρα, αλλά υπάρχουν εισιτήρια μόνο για Τετάρτη ή Ε Πέμπτη. Ποια μέρα θα έρθετε;».
- Y Διάλεξε τη μέρα που θα επισκεφθείς το μουσείο.
- Πες «Τα εισιτήρια είναι 10 ευρώ για ενήλικες και για όσους δεν μένουν στην Ελλάδα. Για Ε όλα τα άτομα κάτω των 18 χρονών, η είσοδος είναι δωρεάν.».
- Υ Ανάφερε την ηλικία σου και από πού είσαι.
- E Πες: «Ωραία! Και κάτι άλλο. Υπάρχουν αυτόματοι ξεναγοί, αλλά όχι για όλες τις γλώσσες; Ποια γλώσσα σας ενδιαφέρει;».
- Υ Δώσε μια κατάλληλη απάντηση στον υπεύθυνο/στην υπεύθυνη.
- Ε Πες «Εντάξει τότε. Περισσότερες πληροφορίες υπάρχουν στο διαδίκτυο.».
- Ευχαρίστησε τον υπεύθυνο/την υπεύθυνη και κάνε μια ερώτηση για το πώς θα πας στο μουσείο Υ (σταθμός μετρό; λεωφορείο;).
- Απάντησε κατάλληλα και κλείσε τον διάλογο. E

For Role Play Cards Seven, Eight, Nine. Role Play A (Speaking)

Α

Υποψήφιος/ α: ο εαυτός σου Εξεταστής/ ρια: πωλητής/πωλήτρια σε κατάστημα παπουτσιών

ng) www.xtrapapers.com Περνάς το καλοκαίρι σου στο σπίτι φίλων στη Λεμεσό. Το σαββατοκύριακο σε κάλεσαν σ' ένα γάμο γι' αυτό βγαίνεις για ψώνια. Μπαίνεις σε ένα κατάστημα παπουτσιών για να αγοράσεις ένα ζευγάρι παπούτσια.

- Ε Χαιρέτισε τον υποψήφιο/την υποψήφια και πες: «Πώς μπορώ να σας βοηθήσω;».
- Y Χαιρέτισε τον πωλητή/την πωλήτρια. Μετά εξήγησε ότι θα πας σε ένα γάμο.
- Πες «Άρα χρειάζεστε ένα καλό ζευγάρι παπούτσια. Υπάρχουν δύο σχέδια, ένα με 45 ευρώ Ε και το άλλο με 80 ευρώ.».
- Υ Άκουσε τον υπάλληλο/την υπάλληλο και πες ποιο ζευγάρι θα ήθελες να δοκιμάσεις.
- Ε Πες «Μάλιστα. Τι μέγεθος και τι χρώμα, παρακαλώ;».
- Υ Ανάφερε το μέγεθος και το χρώμα.
- E Πες: «Δυστυχώς αυτό το χρώμα δεν υπάρχει στην τιμή που θέλετε.». Μετά ανάφερε δύο άλλα διαφορετικά χρώματα που υπάρχουν και ρώτησε τον/την τι προτιμά.
- Υ Δώσε μια κατάλληλη απάντηση.
- Ε Ρώτησε τον υποψήφιο/την υποψήφια αν είναι εντάξει.
- Πες ότι σου αρέσει το σχέδιο και μετά κάνε μια ερώτηση για τον τρόπο πληρωμής (επιταγή; Υ πιστωτική κάρτα;).
- Απάντησε κατάλληλα και κλείσε τον διάλογο. Е

For Role Play Cards One, Four, Seven. Role Play B (Listening)

20

В

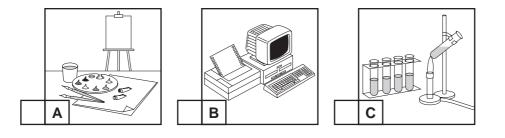
Υποψήφιος/ α: ο/η υπάλληλος σε γραφείο εύρεσης εργασίας Εξεταστής/ ρια: άντρας/γυναίκα που ψάχνει για δουλειά

Www.PapaCambridge.com Ζεις για λίγο καιρό στην Ελλάδα και εργάζεσαι σε ένα γραφείο που βοηθά άτομα που ψάχνουν για δουλειά. Ένας άντρας/μια γυναίκα έρχεται στο γραφείο και ζητά τη βοήθειά σου για να βρει κάπου να εργαστεί. Μιλάς μαζί του/της και κρατάς σημειώσεις, ώστε να μπορέσεις να τον/τη βοηθήσεις.

Ρώτησέ τον/την τις πιο κάτω ερωτήσεις. Σημείωσε √ στα σωστά κουτιά και κράτησε σημειώσεις.

Εσύ θα αρχίσεις το διάλογο.

- Υ Καλημέρα σας. Πώς μπορώ να σας βοηθήσω;
- Καλημέρα σας. Λέγομαι (αναφορά ονόματος) και ψάχνω για δουλειά. Προτιμώ κάτι Ε που να έχει σχέση με τους υπολογιστές. Μπορείτε να με βοηθήσετε, σας παρακαλώ;
 - Ο άντρας/η γυναίκα ζητά μια εργασία που να έχει να κάνει με: 1



[1]

Y Βεβαίως μπορούμε να σας βοηθήσουμε. Καθίστε, παρακαλώ. Πέστε μου πρώτα την ηλικία σας και πότε μπορείτε να αρχίσετε δουλειά.

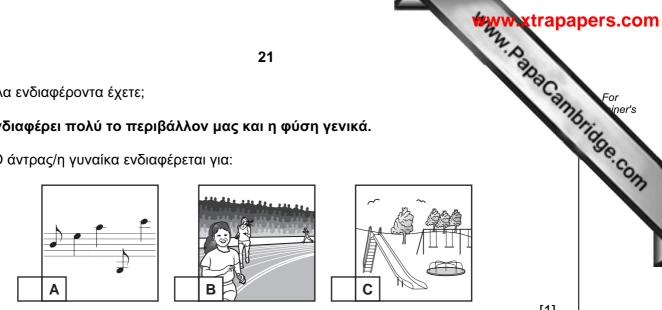
Ε Είμαι 19 χρονών και μπορώ να αρχίσω εργασία μετά τις 31 Μαΐου.

2 Ο άντρας/η γυναίκα είναι χρονών και μπορεί να αρχίσει εργασία

μετά τις Μαΐου.

[2]

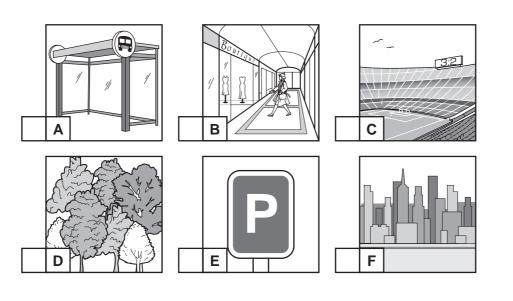
- Υ Τι άλλα ενδιαφέροντα έχετε;
- Е Με ενδιαφέρει πολύ το περιβάλλον μας και η φύση γενικά.
 - 3 Ο άντρας/η γυναίκα ενδιαφέρεται για:



[1]

[2]

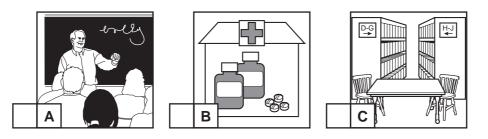
- Υ Υπάρχουν αρκετές θέσεις εργασίας που έχουν να κάνουν με τα ενδιαφέροντά σας. Σε τι περιοχή ακριβώς σας ενδιαφέρει να εργαστείτε; (Σημείωσε √ σε 2 κουτιά.)
- Δεν θα έχω αυτοκίνητο κι έτσι θα προτιμούσα κάπου που να βολεύει τη Ε συγκοινωνία. Επίσης κάπου που να υπάρχει πράσινο.



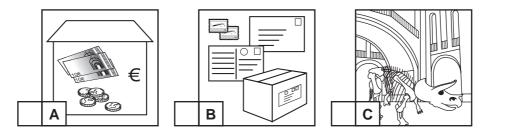
- Υ Τι ωράριο προτιμάτε;
- Е Προτιμώ να εργάζομαι μόνο βραδινές ώρες.



- Υ Έχετε εργαστεί πουθενά τα τελευταία δύο χρόνια;
- κ βιβλιοθήκη Ναι. Τα δύο τελευταία χρόνια εργαζόμουν βοηθός πληροφορικής σε μια βιβλιοθήκη Е Τα καλοκαίρια δούλευα προσωρινά σε μια τράπεζα.
 - 6 (a) Ο άντρας/η γυναίκα εργαζόταν βοηθός σε ένα/μια:



(b) Τα καλοκαίρια εργαζόταν προσωρινά σε:



- Υ Πέστε μου, παρακαλώ, τον αριθμό τηλεφώνου σας, για να επικοινωνήσω μαζί σας μόλις βρεθεί κάτι κατάλληλο για σας.
- Ε Το τηλέφωνό μου είναι 01632 419 785. Ευχαριστώ πολύ για τη βοήθειά σας. Γεια σας.
 - 7 Αριθμός τηλεφώνου:



[1]

[1]

[1]

For Role Play Cards Two, Five, Eight. Role Play B (Listening)

В

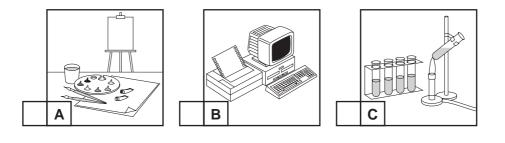
Υποψήφιος/ α: ο/η υπάλληλος σε γραφείο εύρεσης εργασίας Εξεταστής/ ρια: άντρας/γυναίκα που ψάχνει για δουλειά

Www.PapaCambridge.com Ζεις για λίγο καιρό στην Ελλάδα και εργάζεσαι σε ένα γραφείο που βοηθά άτομα που ψάχνουν για δουλειά. Ένας άντρας/μια γυναίκα έρχεται στο γραφείο και ζητά τη βοήθειά σου για να βρει κάπου να εργαστεί. Μιλας μαζί του/της και κρατάς σημειώσεις, ώστε να μπορέσεις να τον/τη βοηθήσεις.

Ρώτησέ τον/την τις πιο κάτω ερωτήσεις. Σημείωσε √ στα σωστά κουτιά και κράτησε σημειώσεις.

Εσύ θα αρχίσεις το διάλογο.

- Y Καλημέρα σας. Πώς μπορώ να σας βοηθήσω;
- Καλημέρα σας. Λέγομαι (αναφορά ονόματος) και ψάχνω για δουλειά. Προτιμώ κάτι Ε που να έχει σχέση με την τέχνη. Μπορείτε να με βοηθήσετε, σας παρακαλώ;
 - 1 Ο άντρας/η γυναίκα ζητά μια εργασία που να έχει να κάνει με:



[1]

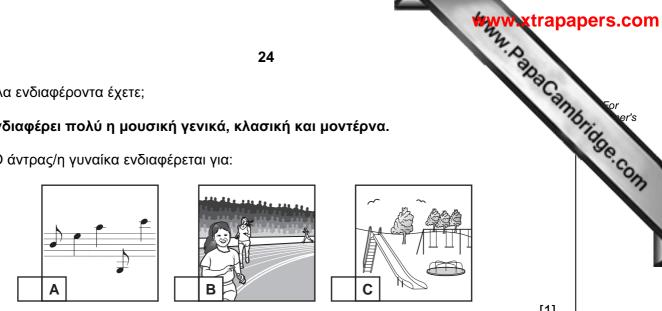
wxtrapapers.com

- Υ Βεβαίως μπορούμε να σας βοηθήσουμε. Καθίστε, παρακαλώ. Πέστε μου πρώτα την ηλικία σας και πότε μπορείτε να αρχίσετε δουλειά.
- Ε Είμαι 22 χρονών και μπορώ να αρχίσω εργασία μετά τις 26 Μαΐου.
 - 2 Ο άντρας/η γυναίκα είναι χρονών και μπορεί να αρχίσει εργασία

μετά τις Μαΐου.

[2]


- Υ Τι άλλα ενδιαφέροντα έχετε;
- Е Με ενδιαφέρει πολύ η μουσική γενικά, κλασική και μοντέρνα.
 - 3 Ο άντρας/η γυναίκα ενδιαφέρεται για:



[1]

[2]

- Υ Υπάρχουν αρκετές θέσεις εργασίας που έχουν να κάνουν με τα ενδιαφέροντά σας. Σε τι περιοχή ακριβώς σας ενδιαφέρει να εργαστείτε; (Σημείωσε √ σε 2 κουτιά.)
- Е Θα έχω αυτοκίνητο κι έτσι θα προτιμούσα κάπου που να υπάρχει χώρος στάθμευσης. Επίσης κάπου που να υπάρχουν πολλά καταστήματα.



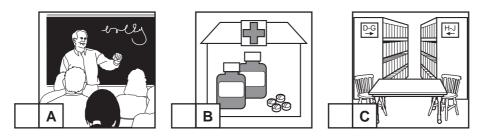
Υ Τι ωράριο προτιμάτε;

4

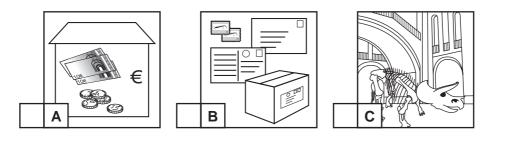
Е Προτιμώ να εργάζομαι πρωινές ώρες.



- Υ Έχετε εργαστεί πουθενά τα τελευταία δύο χρόνια;
- Www.papaCambridge.com Ναι. Τα δύο τελευταία χρόνια εργαζόμουν βοηθός καθηγητή τέχνης Е πανεπιστήμιο. Τα καλοκαίρια δούλευα προσωρινά σε ένα μουσείο.
 - (a) Ο άντρας/η γυναίκα εργαζόταν βοηθός σε ένα/μια: 6



(b) Τα καλοκαίρια εργαζόταν προσωρινά σε:



- Υ Πέστε μου, παρακαλώ, τον αριθμό τηλεφώνου σας, για να επικοινωνήσω μαζί σας μόλις βρεθεί κάτι κατάλληλο για σας.
- Ε Το τηλέφωνό μου είναι 07703 915 246. Ευχαριστώ πολύ για τη βοήθειά σας. Γεια σας.
 - 7 Αριθμός τηλεφώνου:



[1]

[1]

[1]

For Role Play Cards Three, Six, Nine. Role Play B (Listening)

26

В

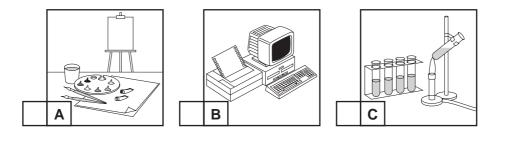
Υποψήφιος/ α: ο/η υπάλληλος σε γραφείο εύρεσης εργασίας Εξεταστής/ ρια: άντρας/γυναίκα που ψάχνει για δουλειά

Www.PapaCambridge.com Ζεις για λίγο καιρό στην Ελλάδα και εργάζεσαι σε ένα γραφείο που βοηθά άτομα που ψάχνουν για δουλειά. Ένας άντρας/μια γυναίκα έρχεται στο γραφείο και ζητά τη βοήθειά σου για να βρει κάπου να εργαστεί. Μιλας μαζί του/της και κρατάς σημειώσεις, ώστε να μπορέσεις να τον/τη βοηθήσεις.

Ρώτησέ τον/την τις πιο κάτω ερωτήσεις. Σημείωσε √ στα σωστά κουτιά και κράτησε σημειώσεις.

Εσύ θα αρχίσεις το διάλογο.

- Y Καλημέρα σας. Πώς μπορώ να σας βοηθήσω;
- Καλημέρα σας. Λέγομαι (αναφορά ονόματος) και ψάχνω για δουλειά. Προτιμώ κάτι Ε που να έχει σχέση με την επιστήμη. Μπορείτε να με βοηθήσετε, σας παρακαλώ;
 - 1 Ο άντρας/η γυναίκα ζητά μια εργασία που να έχει να κάνει με:



[1]

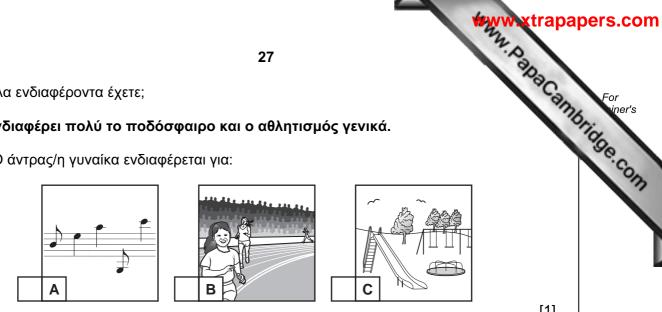
wxtrapapers.com

- Υ Βεβαίως μπορούμε να σας βοηθήσουμε. Καθίστε, παρακαλώ. Πέστε μου πρώτα την ηλικία σας και πότε μπορείτε να αρχίσετε δουλειά.
- Ε Είμαι 21 χρονών και μπορώ να αρχίσω εργασία μετά τις 19 Μαΐου.
 - 2 Ο άντρας/η γυναίκα είναι χρονών και μπορεί να αρχίσει εργασία

μετά τις Μαΐου.

[2]

- Υ Τι άλλα ενδιαφέροντα έχετε;
- Е Με ενδιαφέρει πολύ το ποδόσφαιρο και ο αθλητισμός γενικά.
 - 3 Ο άντρας/η γυναίκα ενδιαφέρεται για:




Y Υπάρχουν αρκετές θέσεις εργασίας που έχουν να κάνουν με τα ενδιαφέροντά σας. Σε τι περιοχή ακριβώς σας ενδιαφέρει να εργαστείτε; (Σημείωσε √ σε 2 κουτιά.)

[1]

[2]


Μου αρέσει η κίνηση έτσι θα με ενδιέφερε κάπου στο κέντρο. Επίσης κάπου που να Ε υπάρχει κοντά γήπεδο.

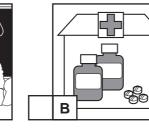


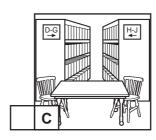
- Y Τι ωράριο προτιμάτε;
- Ε Προτιμώ να εργάζομαι απογευματινές ώρες.



- Υ Έχετε εργαστεί πουθενά τα τελευταία δύο χρόνια;
- Ναι. Τα δύο τελευταία χρόνια εργαζόμουν βοηθός στο φαρμακείο ενός νοσοκομείο Е Τα καλοκαίρια δούλευα προσωρινά σε ένα ταχυδρομείο.
 - (a) Ο άντρας/η γυναίκα εργαζόταν βοηθός σε ένα/μια: 6



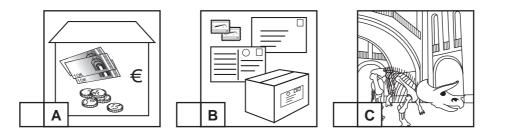




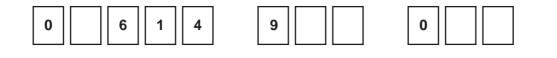
[1]

[1]

(b) Τα καλοκαίρια εργαζόταν προσωρινά σε:



- Υ Πέστε μου, παρακαλώ, τον αριθμό τηλεφώνου σας, για να επικοινωνήσω μαζί σας μόλις βρεθεί κάτι κατάλληλο για σας.
- Ε Το τηλέφωνό μου είναι 01614 965 093. Ευχαριστώ πολύ για τη βοήθειά σας. Γεια σας.
 - 7 Αριθμός τηλεφώνου:



[1]



BLANK PAGE

Centre Number Centre Name Centre Number Role Role Play A Role Play B Compre- Compre- Compre- Compre-<	Topic/Topic conversation (max 30) 7 8 15 15	June Conversation Listening/ Comprehension 11 10 10	5		
R.P. Role Topic/Topic General R.P. (Listening) Conversation Conversation R.P. (max 15) (max 30) (max 30) Le Booklet Mark (max) 3 3 3 3 5 15 15 15 no. Candidate name Mark (max) 3 3 3 5 15	Topic/Topic conversation 7 8 15 15 15			-	
$ \begin{array}{c c c c c c c c c c c c c c c c c c c $	(max 30) (max 30) 7 8 9 15 15 15	(max 10) 11 10	Role Play B (Listening) <i>Written</i> responses		
Task Task 1 2 3 4 5 6 7 8 9 no. Candidate name Mark (max) 3 3 3 3 3 5 15	7 8 15 15 15 15	2 2	(max 10) Total	Internal and/or	
Inore Mark (max) 3	15 15 16 17	9	_		
			10 100	Moderation	
					30
					_
					AND NO
					www.
					apa
Name of teacher completing this form (in CAPITALS)	Signature	Date		THE	Cannu

Www.PapaCambridge.com 31 IGCSE Greek (0543) June 2011: Cover Sheet for Moderation Sar A copy of this cover sheet must be completed by the Centre and enclosed with the Mod documentation and recorded sample to be despatched to CIE. Centre name: Centre number: 1 Tick to confirm that the required moderation documents are enclosed: (i) Moderator copy of MS1 or printout of Internal Marks Report from CAMEO. (ii) Copy of completed Working Mark Sheet(s) (WMS).* (iii) Teacher-marked Role Play Booklets for all candidates (not just those in the sample). (* One WMS per Examiner in Centres using more than one Examiner) If any other documents are enclosed for CIE's attention, please list them below: 2 Tick to confirm that documentation has been checked for arithmetical and transcription errors: (i) Addition of marks on WMS has been checked and Total Mark is correct for each candidate. (ii) Total Mark for each candidate has been correctly transferred to the MS1 or CAMEO. 3 Tick to confirm that the recording quality of Moderation samples has been checked: All sample recordings are clearly audible. Samples are recorded on standard size CDs/cassettes and recorded at normal speed. Digital recordings only: each candidate saved individually and files saved as .mp3. 4 Tick to confirm that the correct number of candidates has been submitted for moderation: For Centres with 16 or fewer candidates, the following are enclosed: Recordings of the complete Speaking and Listening test for all candidates. For Centres with 17 or more candidates, the following are enclosed: (i) Recordings of the complete Speaking and Listening test for 6 candidates across the AND range (ii) Recordings of the complete Speaking and Listening test for the first 10 candidates by candidate number. 5 CENTRES USING MORE THAN 1 EXAMINER – tick to confirm Internal Moderation procedures: Internal moderation carried out and details of Internal Moderation procedures enclosed.

Materials checked by:

(name)	Da

ite:

(signature)



Permission to reproduce items where third-party owned material protected by copyright is included has been sought and cleared where possible. Every reasonable effort has been made by the publisher (UCLES) to trace copyright holders, but if any items requiring clearance have unwittingly been included, the publisher will be pleased to make amends at the earliest possible opportunity.

University of Cambridge International Examinations is part of the Cambridge Assessment Group. Cambridge Assessment is the brand name of University of