

# UNIVERSITY OF CAMBRIDGE INTERNATIONAL EXAMINATIONS International General Certificate of Secondary Education

Ortage Con



CANDIDATE NAME					
CENTRE NUMBER			CANDIDATE NUMBER		

#### **CAMBRIDGE INTERNATIONAL MATHEMATICS**

0607/02

Paper 2 (Extended)

October/November 2010

45 minutes

Candidates answer on the Question Paper

Additional Materials:

Geometrical Instruments

## **READ THESE INSTRUCTIONS FIRST**

Write your Centre number, candidate number and name on all the work you hand in.

Write in dark blue or black pen.

Do not use staples, paper clips, highlighters, glue or correction fluid.

You may use a pencil for any diagrams or graphs.

DO **NOT** WRITE IN ANY BARCODES.

Answer all the questions.

#### CALCULATORS MUST NOT BE USED IN THIS PAPER.

All answers should be given in their simplest form.

You must show all the relevant working to gain full marks and you will be given marks for correct methods even if your answer is incorrect.

The number of marks is given in brackets [ ] at the end of each question or part question.

The total number of marks for this paper is 40.

For Examiner's Use

This document consists of 10 printed pages and 2 blank pages.



### Formula List

For the equation

$$ax^2 + bx + c = 0$$

$$x = \frac{-b \pm \sqrt{b^2 - 4ac}}{2a}$$

Curved surface area, A, of cylinder of radius r, height h.

Curved surface area, A, of cone of radius r, sloping edge l.

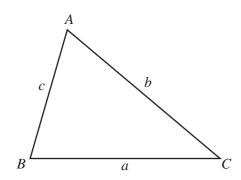
Curved surface area, A, of sphere of radius r.

Volume, V, of pyramid, base area A, height h.

Volume, V, of cylinder of radius r, height h.

Volume, V, of cone of radius r, height h.

Volume, V, of sphere of radius r.



$$x = \frac{-b \pm \sqrt{b^2 - 4ac}}{2a}$$

$$A = 2\pi rh$$

$$A = \pi r l$$

$$A = 4\pi r^2$$

$$V = \frac{1}{3}Ah$$

$$V = \pi r^2 h$$

$$V = \frac{1}{3}\pi r^2 h$$

$$V = \frac{4}{3}\pi r^3$$

$$\frac{a}{\sin A} = \frac{b}{\sin B} = \frac{c}{\sin C}$$

$$a^2 = b^2 + c^2 - 2bc \cos A$$

Area = 
$$\frac{1}{2}bc \sin A$$

# Answer all the questions.

1 (a) Simplify  $\sqrt{75}$ .

Answer(a)	[2]

**(b)** Find the value of  $log_{10}1000$ .

2 Factorise completely.

$$2ac - 5bc + 6a - 15b$$

3 The gradient of the line joining the points (2, 1) and (6, a) is  $\frac{3}{2}$ .

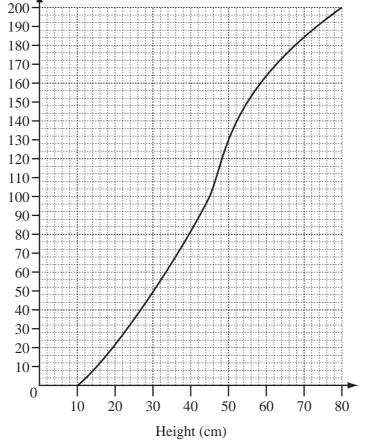
Find the value of *a*.

Answer 
$$a =$$
 [3]

The cumulative frequency curve shows the heights of 200 plants measured correct to the 4 centimetre.







- (a) Use the graph to find
  - (i) the median,

Answer(a)(i) [1]

(ii) the interquartile range.

Answer(a)(ii) [2]

**(b)** Find the percentage of plants with heights greater than 50 cm.

% [2]

		•	,		0			
5	A c	uboid has a square base of side x cm and a heigh	nt of $y$ cm.		1	S.C.		
	A cuboid has a square base of side x cm and a height of y cm.  Find, in terms of x and y,							
	(a)	the volume of the cuboid,						
			Answer(a)		cm <sup>3</sup>	[1]		
	<b>(b)</b>	the total surface area of the cuboid.						
			Answer(b)		cm <sup>2</sup>	[2]		
6		distance between towns $A$ and $B$ is 50 km. bearing of $A$ from $B$ is 210°.						
	(a)	Sketch the positions of A and B showing clearly	y the angle o	f 210°.				
		North						
	(b)	Calculate how far west $A$ is from $B$ .				[1]		
			Ansv	wer(b)	km	[2]		

$$\mathbf{7} \qquad \mathbf{a} = \begin{pmatrix} 3 \\ -2 \end{pmatrix} \qquad \qquad \mathbf{b} = \begin{pmatrix} -2 \\ 5 \end{pmatrix}$$

When  $2\mathbf{a} + k\mathbf{b} = \begin{pmatrix} -2 \\ 16 \end{pmatrix}$  find the value of k.

Answer	[3]
Answer	 ردا

8 
$$f(x) = 2x - 1$$
  $g(x) = 3x^2 + 1$ 

Find

(a) 
$$g(2)$$
,

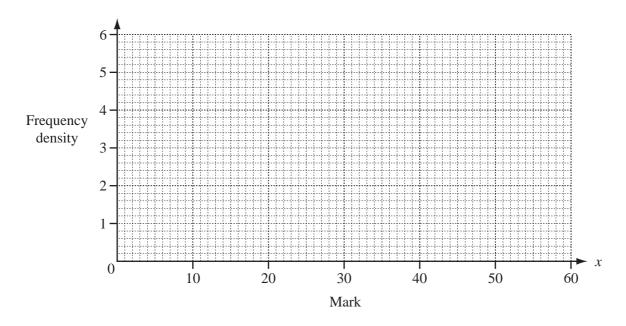
**(b)** g(f(x)),

(c) the inverse function  $f^{-1}(x)$ .

9 The table shows the marks (x) gained by 100 students in an examination.

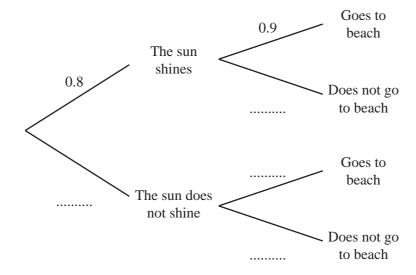
e table shows t	the marks (x) gai	ned by 100 stude	7 nts in an examin	ation.	WWW.xtrap	For iner's
Mark (x)	$0 \le x < 10$	$10 \le x < 20$	$20 \le x < 40$	$40 \le x < 45$	$45 \le x < 60$	Ste. C.
Frequency	20	10	10	30	30	NA STATE OF THE ST

Use this information to draw a histogram on the grid below.



[2]

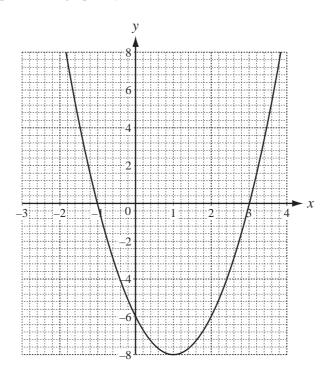
- 10 In Hurghada the probability that the sun will shine on any day is 0.8. If the sun shines, the probability Ahmed will go to the beach is 0.9. If the sun does not shine, the probability he will go to the beach is 0.5.
  - (a) Complete the tree diagram.



**(b)** Find the probability that Ahmed will go to the beach on a given day.

*Answer(b)* [2]

11 The diagram shows part of the graph of y = f(x), where  $f(x) = ax^2 + bx - 6$ .



Find the values of a and b.

Answer $a =$	
--------------	--

$$b =$$
 [3]

Which of the following functions are shown by the graphs below? In each case k > 1.

Write the correct letter under each graph.

$$\mathbf{A} \quad y = \frac{k}{x}$$

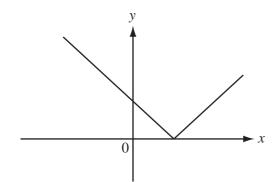
$$\mathbf{B} \quad y = |x + k|$$

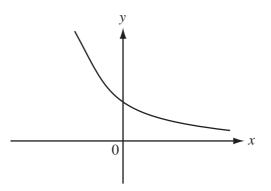
$$\mathbf{C} \qquad y = k^x$$

$$\mathbf{D} \quad y = |x - k|$$

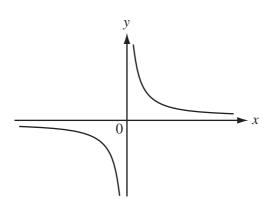
$$\mathbf{E} \qquad y = k^{-x}$$

$$\mathbf{F} \qquad y = \frac{x}{k}$$





.....



.....

11

**BLANK PAGE** 

12

**BLANK PAGE** 

Www.xtrapapers.com

Permission to reproduce items where third-party owned material protected by copyright is included has been sought and cleared where possible. Every reasonable effort has been made by the publisher (UCLES) to trace copyright holders, but if any items requiring clearance have unwittingly been included, the publisher will be pleased to make amends at the earliest possible opportunity.