



### **Cambridge Assessment International Education**

Cambridge International General Certificate of Secondary Education

CANDIDATE NAME			
CENTRE NUMBER	CANDIDATE NUMBER		

# **CAMBRIDGE INTERNATIONAL MATHEMATICS**

0607/11

45 minutes

Paper 1 (Core) May/June 2019

Candidates answer on the Question Paper.

Additional Materials: **Geometrical Instruments** 

#### **READ THESE INSTRUCTIONS FIRST**

Write your Centre number, candidate number and name on all the work you hand in.

Write in dark blue or black pen.

Do not use staples, paper clips, glue or correction fluid.

You may use an HB pencil for any diagrams or graphs.

DO NOT WRITE IN ANY BARCODES.

Answer all the questions.

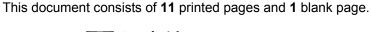
#### CALCULATORS MUST NOT BE USED IN THIS PAPER.

All answers should be given in their simplest form.

You must show all the relevant working to gain full marks and you will be given marks for correct methods even if your answer is incorrect.

The number of marks is given in brackets [ ] at the end of each question or part question.

The total number of marks for this paper is 40.





# Formula List

Area, $A$ , of triangle, base $b$ , height $h$ .	$A = \frac{1}{2}bh$
Area, $A$ , of circle, radius $r$ .	$A=\pi r^2$
Circumference, $C$ , of circle, radius $r$ .	$C = 2\pi r$
Curved surface area, $A$ , of cylinder of radius $r$ , height $h$ .	$A = 2\pi rh$
Curved surface area, $A$ , of cone of radius $r$ , sloping edge $l$ .	$A = \pi r l$
Curved surface area, $A$ , of sphere of radius $r$ .	$A=4\pi r^2$
Volume, $V$ , of prism, cross-sectional area $A$ , length $l$ .	V = Al
Volume, $V$ , of pyramid, base area $A$ , height $h$ .	$V = \frac{1}{3}Ah$
Volume, $V$ , of cylinder of radius $r$ , height $h$ .	$V = \pi r^2 h$
Volume, $V$ , of cone of radius $r$ , height $h$ .	$V = \frac{1}{3}\pi r^2 h$
Volume, $V$ , of sphere of radius $r$ .	$V = \frac{4}{3}\pi r^3$

# Answer all the questions.

1	Write 36 247 correct to the nearest thousand.
	[1]
2	Write down three multiples of 12.
3	
	$A \longrightarrow B$
	$C \longrightarrow D$
	The diagram shows a circle centre O and three lines, OA, AB and CD.
	Write down the line that is
	(a) a chord,
	[1]
	(b) a tangent.
	[1]

4	701	•	1 11			•	•
4	I he cost	111	dollare	Ot a	tovi	IOHTHAY	7 10
-	The cost.	111	uonais.	OI a	цалі	ioui ne	v is

 $2 \times (\text{number of kilometres travelled}) + 10.$ 

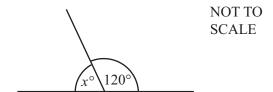
Find the cost of a taxi journey of 30 kilometres.

\$	[2	]

5 Change 2.4 metres into millimetres.

mm [1
-------

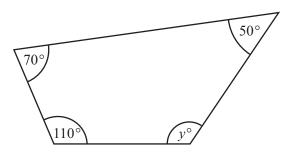
6 (a)



Find the value of x.

x =		[1	

**(b)** 

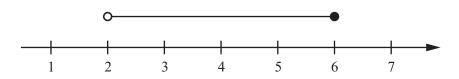


NOT TO SCALE

Find the value of *y*.

$$y =$$
 [1]

© UCLES 2019



Write down all the integers that satisfy the inequality shown on this number line.

[1]

**8** (a) Work out  $\frac{3}{8}$  of 16.

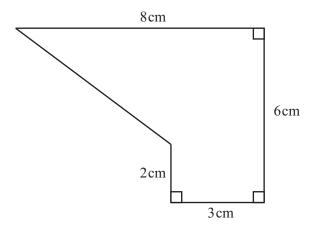
	[1]
••••••	

**(b)** Write  $\frac{1}{20}$  as a percentage.

(c) Write  $\frac{1}{8}$  as a decimal.

[1
----

9



NOT TO SCALE

Work out the area of this shape.

cm<sup>2</sup> [3]

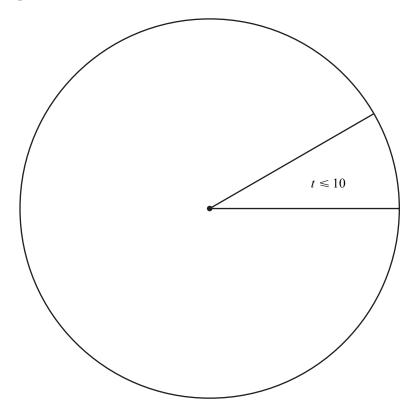
10 Huda is drawing a pie chart for the times, in minutes, that 60 students take to travel to school.

Time (t minutes)	Frequency	Angle (degrees)
<i>t</i> ≤ 10	5	30
$10 < t \le 15$	15	
$15 < t \le 20$	10	
t > 20	30	

(a) Complete the table to show the sector angles in the pie chart.

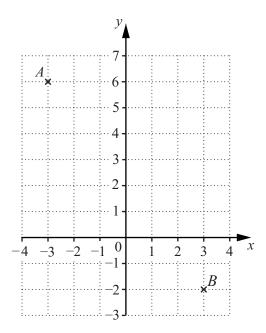
[2]

**(b)** Complete the pie chart to show this information.



[2]

© UCLES 2019 0607/11/M/J/19



A is the point (-3, 6) and B is the point (3, -2).

Find the co-ordinates of the midpoint of AB.

(		)	[2]
(	,	<i>)</i>	LZ.

12 Solve 2x < 8.

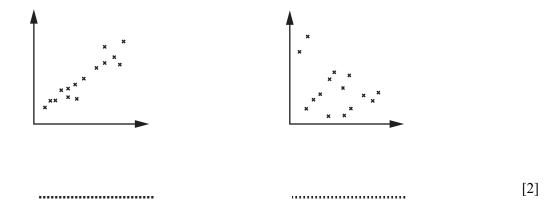
																							ı	7	1	
																							-	Γ.	•	

13  $2^7 = 128$ 

Find the value of  $2^8$ .



14 Write down the type of correlation shown in each of these scatter diagrams.

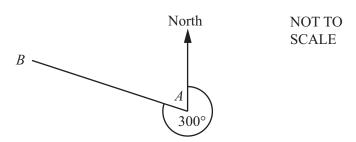


15 
$$f(x) = x^2 + 1$$

Work out the values of x when f(x) = 26.

$$x =$$
 or  $x =$  [2]

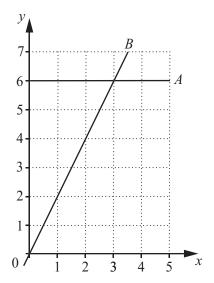
16



The bearing of B from A is  $300^{\circ}$ .

Find the bearing of A from B.

[2]



(a) Write down the equation of line A.

[1]

**(b)** Find the equation of line B.

[2]

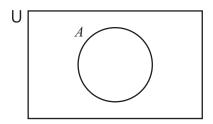
18 Solve the simultaneous equations.

$$x + y = 3$$
$$x - 4y = 13$$

$$x =$$

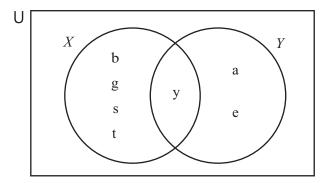
$$y =$$
 [2

19 (a) On the Venn diagram shade the region represented by A'.



[1]

**(b)** 



The Venn diagram shows two sets X and Y.

 $U = \{a, b, e, g, s, t, y\}$ 

A letter is chosen at random.

Write down the probability that it is in set Y but not in set X.

[1]

© UCLES 2019 0607/11/M/J/19

20	A is the point $(-3, 4)$ and B is the point $(2, 2)$
	Find the vector $\overrightarrow{AB}$ .

)	[2]

21	The graph of $y = f(x)$ is translated by the vector	$\left( -\right.$	·2\ 0	
	Write down the equation of the new graph.			

$$y =$$
 [1]

## **BLANK PAGE**

Permission to reproduce items where third-party owned material protected by copyright is included has been sought and cleared where possible. Every reasonable effort has been made by the publisher (UCLES) to trace copyright holders, but if any items requiring clearance have unwittingly been included, the publisher will be pleased to make amends at the earliest possible opportunity.

To avoid the issue of disclosure of answer-related information to candidates, all copyright acknowledgements are reproduced online in the Cambridge Assessment International Education Copyright Acknowledgements Booklet. This is produced for each series of examinations and is freely available to download at www.cambridgeinternational.org after the live examination series.

Cambridge Assessment International Education is part of the Cambridge Assessment Group. Cambridge Assessment is the brand name of the University of Cambridge Local Examinations Syndicate (UCLES), which itself is a department of the University of Cambridge.

© UCLES 2019 0607/11/M/J/19