



Cambridge International Examinations

Cambridge International General Certificate of Secondary Education

CANDIDATE NAME				
CENTRE NUMBER		CANDIDATE NUMBER		

CAMBRIDGE INTERNATIONAL MATHEMATICS

0607/11

Paper 1 (Core) October/November 2016

45 minutes

Candidates answer on the Question Paper.

Additional Materials: Geometrical Instruments

READ THESE INSTRUCTIONS FIRST

Write your Centre number, candidate number and name on all the work you hand in.

Write in dark blue or black pen.

Do not use staples, paper clips, glue or correction fluid.

You may use an HB pencil for any diagrams or graphs.

DO NOT WRITE IN ANY BARCODES.

Answer all the questions.

CALCULATORS MUST NOT BE USED IN THIS PAPER.

All answers should be given in their simplest form.

You must show all the relevant working to gain full marks and you will be given marks for correct methods even if your answer is incorrect.

The number of marks is given in brackets [] at the end of each question or part question.

The total number of marks for this paper is 40.

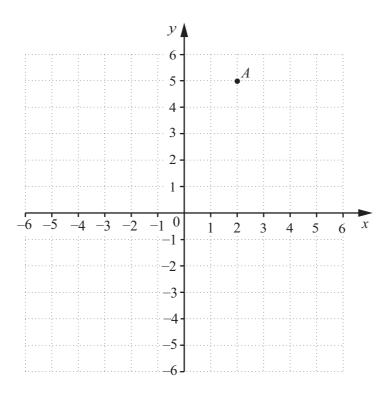


Formula List

Area, A , of triangle, base b , height h .	$A = \frac{1}{2}bh$
Area, A , of circle, radius r .	$A=\pi r^2$
Circumference, C , of circle, radius r .	$C = 2\pi r$
Curved surface area, A , of cylinder of radius r , height h .	$A = 2\pi rh$
Curved surface area, A , of cone of radius r , sloping edge l .	$A = \pi r l$
Curved surface area, A , of sphere of radius r .	$A=4\pi r^2$
Volume, V , of prism, cross-sectional area A , length l .	V = Al
Volume, V , of pyramid, base area A , height h .	$V = \frac{1}{3}Ah$
Volume, V , of cylinder of radius r , height h .	$V = \pi r^2 h$
Volume, V , of cone of radius r , height h .	$V = \frac{1}{3}\pi r^2 h$
Volume, V , of sphere of radius r .	$V = \frac{4}{3}\pi r^3$

Answer all the questions.

1

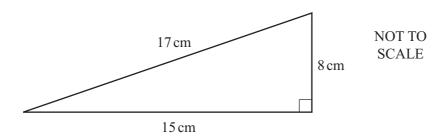


(a) Write down the co-ordinates of point A.

-		\ 1	F 1 7
1)	
•	,	, ,	-

(b) Plot the point (4, -2). Label this point B.

2



Find the perimeter of this triangle.

 cm	[1
 cm	[1

3 Write down all the factors of 35.

4	Insert one pair of brackets in each of the following statements to make them correct.
---	---

(a)
$$6 + 3 \times 4 - 12 = 24$$

[1]

(b)
$$6 + 3 \times 4 - 12 = -18$$

[1]

5 Work out
$$\frac{7}{10}$$
 of 250.

[1]

Work out how much rice this recipe uses for 10 people.

g [2]

7 (a) Change 7.2 kilograms into grams.

g [1]

(b) Change 86 000 cm³ into m³.

m³ [1]

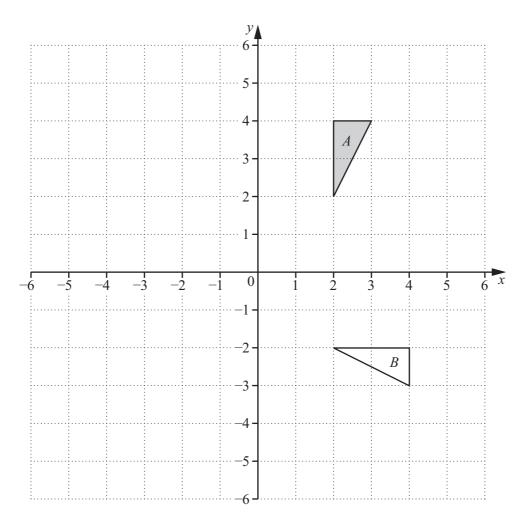
8	The	$c \cos t$, C , of renting a car	r for n days is		
			C = 20 + 12n .		
	(a)	Find the cost of renting	a car for 5 days.		
				\$	[1]
	<i>a</i> >	TIL C	#104		
	(b)	The cost of renting a ca	r was \$104.		
		Find the number of days	s for which the car was ren	ted.	
					[2]
9	Her	te are three sets A , B and	<i>C</i> .		
		$A = \{2, 5, 6, 7, 9, 16\}$	$B = \{5, 6, 7, 9\}$	$C = \{\text{even integers between 1 and 10}\}$	
	(a)	Write down all the poss	sible values for x when $x \in$	A and $x \notin B$.	
					[1]
	a >		- C		
	(b)	List the elements of Aa	∩ C.		
					[1]
10	(a)	Expand the brackets.			
	()	1	-3(x-2)		
					[1]
	(b)	Factorise completely.	6x - 10xy		
					[2]
					[4]

11 A line is parallel to y = 3x + 1. It passes through the point (0, 7).

Write down the equation of this line in the form y = mx + c.

$$y =$$
 [2]

12



(a) Reflect triangle A in the line x = -1.

[2]

(b) Describe the **single** transformation that maps triangle A onto triangle B.

© UCLES 2016 0607/11/O/N/16

13	The	list sho	ws the nu	umber of i	ce cream	s sold each	day by	a shop for	a 10 day	period.		
		75	62	93	82	109	89	76	87	96	494	
	(a)	Write o	down who	ether this t	type of d	ata is discr	ete or co	ntinuous.	Explain y	our answe	er.	
			b	ecause								
												[2]
	(b)		down whi		mean or	median is t	the most	suitable a	verage to	use for thi	is data.	
			b	ecause			•••••					
						***************************************	•••••					[2]
14	Sim	plify.										
		$\frac{x}{2}$	$+\frac{x}{3}$									
												[2]
15	Solv	ve the si	multanec	ous equatio	ons.							
						3x + 4y = 6x - 2y = 6x -						
								v —				
												[3]
								y =				r_ 1

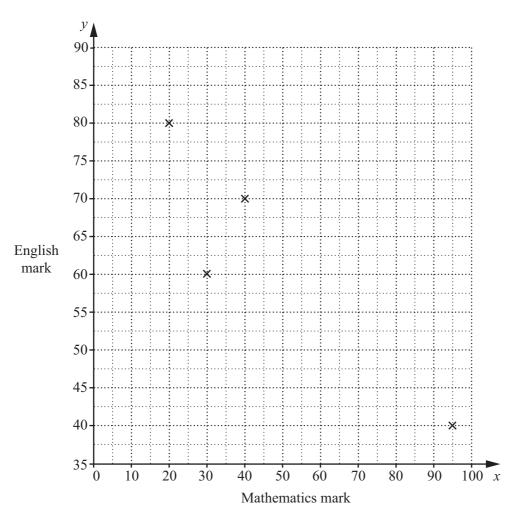
Question 16 is printed on the next page.

16 The table shows the mathematics mark, x, and the English mark, y, for each of nine students in a test.

Mathematics mark (x)	95	40	30	20	70	60	80	30	25
English mark (y)	40	70	60	80	45	40	45	75	85

(a) Complete the scatter diagram.

The first four points have been plotted for you.



[2]

(b) Write down the type of correlation shown on the scatter diagram.

[1]

(c) The mean mathematics mark is 50 and the mean English mark is 60.

Using this information, draw the line of best fit on your diagram.

[1]

Permission to reproduce items where third-party owned material protected by copyright is included has been sought and cleared where possible. Every reasonable effort has been made by the publisher (UCLES) to trace copyright holders, but if any items requiring clearance have unwittingly been included, the publisher will be pleased to make amends at the earliest possible opportunity.

To avoid the issue of disclosure of answer-related information to candidates, all copyright acknowledgements are reproduced online in the Cambridge International Examinations Copyright Acknowledgements Booklet. This is produced for each series of examinations and is freely available to download at www.cie.org.uk after the live examination series.

Cambridge International Examinations is part of the Cambridge Assessment Group. Cambridge Assessment is the brand name of University of Cambridge Local Examinations Syndicate (UCLES), which is itself a department of the University of Cambridge.

© UCLES 2016 0607/11/O/N/16