Centre Number	Candidate Number	Name	W. Pabo	
		NATIONAL EXAMINA		Cambri
PHYSICAL S	CIENCE		0652/06	
Paper 6 Alter	native to Practical			
		Octob	ber/November 2003	
	ver on the Question Pap aterials are required.	er.	1 hour	
rite in dark blue or blac ou may use a soft penc o not use staples, pape nswer all questions.	er, candidate number an ck pen in the spaces pro		er.	
ne number of marks is		he end of each question or	· · ·	
ne number of marks is			part question.	r's Use
ne number of marks is			· · ·	r's Use
ne number of marks is			For Examiner	r's Use
you have been given a	given in brackets [] at the		For Examiner	r's Use
you have been given a stails. If any details are ssing, please fill in you	given in brackets [] at the label, look at the incorrect or in correct details		For Examiner	r's Use
you have been given a stails. If any details are ssing, please fill in you the space given at the	given in brackets [] at the label, look at the incorrect or ir correct details top of this page.		For Examiner	r's Use
you have been given a stails. If any details are ssing, please fill in you	given in brackets [] at the label, look at the incorrect or ir correct details top of this page.		For Examiner 1 2 3 4	r's Use

Www.papacambridge.com 1 A student investigated the relationship between the volume of a beaker containing a candle and the time for which it continued to burn. She set up the apparatus as shown in the diagram, Fig. 1.1.

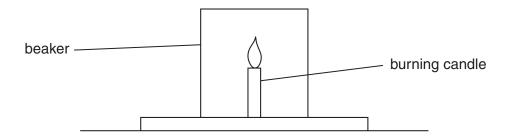
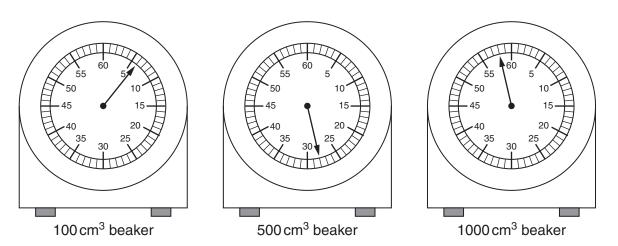


Fig. 1.1

The student lit the candle and placed a 100 cm³ beaker over it. She used a stopclock to find out how long the candle burned. She then repeated the experiment with beakers of volumes 500 cm³ and 1000 cm³.

The burning times for the candles are shown on the stopclocks in Fig. 1.2.





(a) Record the times in the table, Fig. 1.3.

volume of beaker/cm ³	time/s
100	
500	
1000	

Fig. 1.3

[3]

2

	www.xtrapa	apers.com
	3	For Examiner's
(b)	What is the relationship between the volume of the beaker and the burning timcandle? Explain your answer.	Use
	3 What is the relationship between the volume of the beaker and the burning time candle? Explain your answer. relationship	Tidde.c.
		om
	explanation[2]	
(c)	After the candle flame had gone out the student added limewater to the 100 cm ³ beaker. The limewater turned milky. Name the gas present in the beaker which caused the limewater to turn milky.	
	[1]	
(d)	The student also noted that a few droplets of a colourless liquid collected on the inside of the beaker as the candle was burning. What test could the student do to show that the liquid contained water and what is the result of this test?	
	test	
	result	
	[2]	
(e)	Explain how the products named in (c) and (d) were formed by the burning of the candle in air.	
	[2]	

4 2 A student was asked to find the mass of a metre rule using the apparatus shown in d_1 d_1 d_2 d_2 d_1 d_2 d_1 d_2 d_2 d_1 d_2 d_1 d_2 d_2 d_1 d_2 d_2 d_1 d_2 d_2 d_2 d_1 d_2 d_1 d_2 d_2 d_1 d_2 d_1 d_2 d_1 d_2 d_1 d_2 d_2 d_1 d_2 d_1 d_2 d_2 d_2 d_1 d_2 d_1 d_2 d_2 d_1 d_2 d_2 d_1 d_2 d_2 d_1 d_2 d_1 d_2 d_2 d_1 d_2 d_1 d_2 d_2 d_2 d_1 d_2 d_2 d_1 d_2 d_2 d_2 d_1 d_2 d_2 d_2 d_1 d_2 d_2 d_2 d_2



The student hung the 100 g mass from the 2 cm mark of the metre rule. She moved the position of the pivot until the rule balanced, see Fig. 2.1. She did this four more times with the mass hanging at the 4, 6, 8 and 10 cm marks. The position of the pivot changed each time the mass was moved. She recorded the position of the pivot in the table, Fig. 2.3.

(a) The positions of the pivot when the mass was hanging at 4 cm and 8 cm are shown in Fig. 2.2 Record these readings in the table, Fig. 2.3.

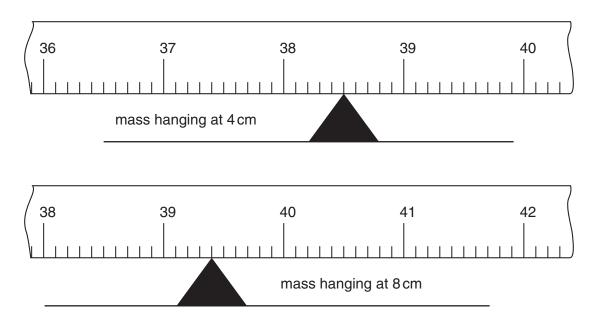


Fig. 2.2

position of mass/cm	position of pivot/cm
2	37.9
4	
6	39.1
8	
10	40.0

[2]

WWW.PapaCambridge.com 5 (b) The student calculated the mass of the metre rule using the formula below. shows the distance d_1 and d_2 . $mass = \frac{\boldsymbol{d}_1 \times 100}{\boldsymbol{d}_2}$ d_1 = position of pivot – position of mass $d_2 = 50 - \text{position of pivot}$ (i) Use data from Fig. 2.3 to calculate d_1 and d_2 when the position of the mass is 10 cm. **d**₁ = cm **d**₂ = cm [2] (ii) Calculate the mass of the metre rule using the values of d_1 and d_2 from (b)(i). mass of metre rule =[2] (c) How could the student use all five of the results to produce a more accurate value for the mass of the metre rule?[1] (d) Describe how the student could use the same apparatus to find the mass of a small rock.

Www.papacambridge.com 3 Three students each set up an experiment using the apparatus shown in the a Fig. 3.1.

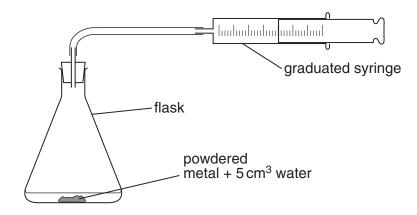
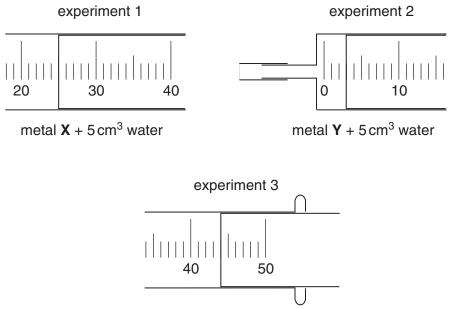


Fig. 3.1

- Each of the 100 cm^3 flasks contained a small mass of one of the metals X, Y or Z with 5 cm³ of water.
- At first, all the syringes were set at the 25 cm³ mark.
- The flasks were left for one week.
- The students recorded their results in the table, Fig. 3.3.
- (a) Fig. 3.2 shows the scales of the syringes after one week.



metal $\mathbf{Z} + 5 \, \mathrm{cm}^3$ water

Fig. 3.2

Reco	ord the readings of the syrir	7 nges in the table, Fig. 3	3.3.	
experiment number	flask contained	syringe reading on day 1/cm ³	syringe reading after one week/cm ³	
1	metal X + 5 cm ³ of water	25	20	3
2	metal $\mathbf{Y} + 5 \mathrm{cm}^3$ of water	25		
3	metal \mathbf{Z} + 5 cm ³ of water	25		

[3]

Fig. 3.3

(b) Suggest the names of the metals used in the experiments 1-3. Choose from the following list of metals. (there may be more than one correct answer each time)

	cald	ium	copper	iron	magnesium	zinc
	Ехр	lain yo	ur answer	S.		
	(i)	Metal	X could b	e		
		explar	nation			
						[1]
	(ii)	Metal	Y could b	e		
						[2]
	(iii)					
		explar	nation			
						[2]
(c)	Nan	ne the	gas made	by the r	eaction in expe	riment 3.
						[1]

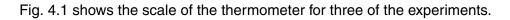
A student did an experiment to investigate the solubility of potassium nitrate in 4 different temperatures.

The student placed 7.0 g of potassium nitrate and 4.0 cm³ of water in a large test-tube.

- He heated the test-tube in a water bath until all the crystals had dissolved. •
- He allowed the test-tube to cool and gently stirred the contents with the thermometer.
- Www.papacambridge.com When he saw small shiny crystals in the solution, he recorded the temperature in the results table, Fig. 4.2.
- He added 1.0 cm^3 of water to the test-tube and stirred the mixture.

Then the steps shown above were repeated to find another temperature at which crystals began to appear.

He added 1.0 cm³ portions of water to the tube until the total volume of water was 12.0 cm³. Each time he found the temperature at which crystals began to appear.



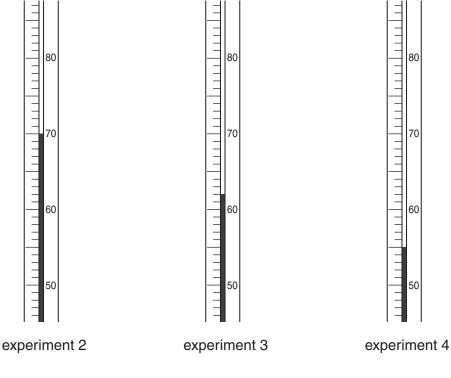


Fig. 4.1

(a) Read the thermometers in Fig. 4.1 and record the results in the table, Fig. 4.2.

(a) Read th	e thermometers in	9 Fig. 4.1 and reco	ord the results in the tabl	e, Fig. 4.2.
experiment number	total volume of water/cm ³	mass of potassium nitrate/g	mass of potassium nitrate per 100 cm ³ of water/g	temperature/°C
1	4.0	7.0	175.0	78
2	5.0	7.0		
3	6.0	7.0	117.0	
4	7.0	7.0	100.0	
5	8.0	7.0	87.5	50
6	12.0	7.0	58.3	38

Fig. 4.2

(b) Complete Fig. 4.2 by calculating the missing value for the mass of potassium nitrate in 100 g water. [1]

[3]

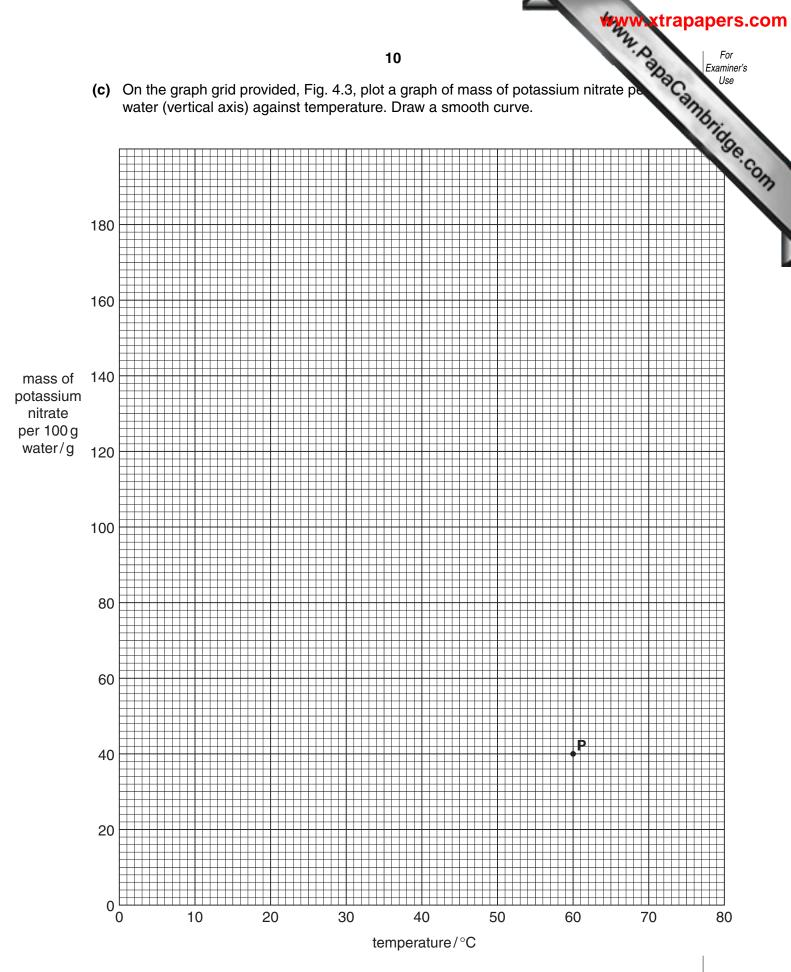


Fig. 4.3

	www.xtrapa	pers.com
	11 2.03	For Examiner's
(d)	A point P has already been marked on the graph grid. Study the graph a complete the following sentence about point P .	Use
	The point P represents a solution ofg potassium nitrate in	1990
	water at a temperature of°C. [1]	.com
(e)	The student wants to get solid potassium nitrate from the solution. Explain carefully how he can do this.	
		_
	[2]	

12

- Substanting 5 A student is given substance X, which is a mixture of a salt and a metal oxide. Subs is a black solid.
 - She does the following tests and writes her observations.
 - (a) Complete the table, Fig. 5.1, by writing the conclusions.

test	observation	conclusion	
 To a small amount of X, add 5 cm³ dilute nitric acid and warm. 	blue solution formed	[1]	
2. Warm a portion of X with 15 cm^3 water in a large test-tube. Filter the mixture and use 2 cm^3 of the filtrate for each of the tests 3–5.	black residue in filter paper and a colourless filtrate		
 To 2 cm³ of the filtrate from test 2, 5 cm³ hydrochloric acid was added. 	colourless solution, no bubbling seen	[1]	
 To 2 cm³ of the filtrate from test 2, a few drops of nitric acid were added, followed by silver nitrate solution. 	white precipitate	[1]	
 To 2 cm³ of the filtrate from test 2, about 1 cm³ aqueous sodium hydroxide was added. The mixture was warmed. 	pungent-smelling gas given off, turns red litmus blue	[1]	
6. About 10 cm ³ warm dilute nitric acid was poured on to the residue from test 2 . The filtrate was collected.	blue solution formed		

Fig. 5.1

(b) Suggest another test the student might use to confirm the presence of the gas from test 5.

What result can she expect for your test?

test result[2]

www.papacambridge.com (c) The student thinks that the filtrate from test 6 might contain copper ions. S adding ammonia solution to some of the filtrate. What will she see when she adds a few drops of ammonia solution, if copper is (i) present? (ii) What will she see when she adds an excess of ammonia solution, if copper is present?[3] (d) Suggest what substances are present in substance **X**.and[2]

14 6 Two students do an experiment to determine the speed of sound in air. The first student fires a gun at point X, 1000 metres away from the second student at point X point Y input C inp

microphone

input

В

radio

receiver

oscilloscope

input A



- A microphone on the gun picks up the sound. It sends a signal to a radio transmitter. This signal is sent to the radio receiver at point **Y**. The receiver sends **input A** to a cathode ray oscilloscope (c.r.o.).
- A dish at point **Y** reflects the sound to a microphone in the dish. This sends **input B** to the c.r.o.
- The sound of the gun travels through the air. When the second student hears the sound of the gun at point **Y**, he presses a switch to send **input C** to the c.r.o.
- (a) The inputs to the c.r.o. are pulses of energy.State how the energy travels from point X to point Y in each case.

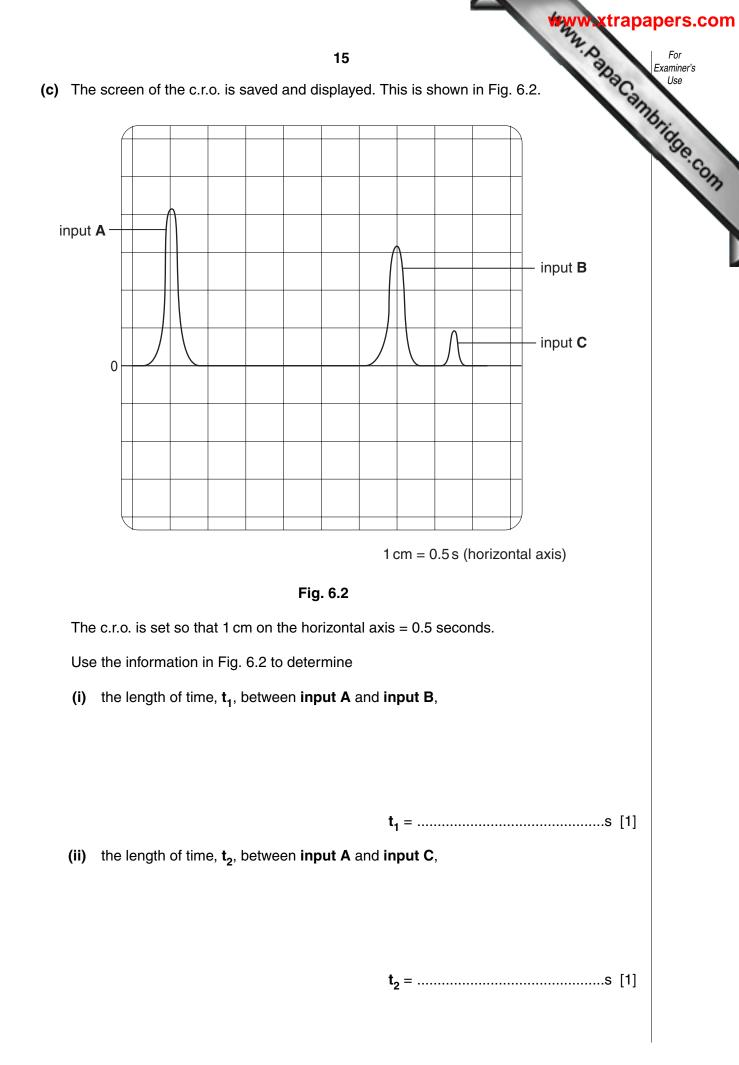
1000 metres

radio

transmitter

- (i) input A
- (ii) input B[2]
- (b) Explain why the microphone at point **Y** needs a reflector dish but the microphone at point **X** does not need one.

.....[1]



	www.xtrapa	apers.com
	16 ¹⁴ D	For Examiner's
(d)	Calculate the speed of sound in metres per second as it travels from point X to	Use
	(i) using t ₁ from (c)(i),	For Examiner's Use
	speed of sound =m/s [1]	
	(ii) using t ₂ from (c)(ii),	
(e)	speed of sound =m/s [1] Which result, (d)(i) or (d)(ii), for the speed of sound is more reliable? Explain your answer.	
(f)		
	[1]	