

## UNIVERSITY OF CAMBRIDGE INTERNATIONAL EXAMINATIONS International General Certificate of Secondary Education

VS VS CONTINUE CONTIN

| Ξ |  |
|---|--|
|   |  |
|   |  |
|   |  |
|   |  |
|   |  |
|   |  |
|   |  |
|   |  |
| i |  |
| = |  |

| CANDIDATE |
|-----------|
| NAME      |
|           |

| CENTRE |  |
|--------|--|
| NUMBER |  |

| CANDIDATE |
|-----------|
| NUMBER    |

0652/03

## PHYSICAL SCIENCE

Paper 3 (Extended)

October/November 2007 1 hour 15 minutes

Candidates answer on the Question Paper.

No Additional Materials are required.

## **READ THESE INSTRUCTIONS FIRST**

Write your Centre number, candidate number and name on all the work you hand in. Write in dark blue or black pen.

You may use a soft pencil for any diagrams, graphs, tables or rough working.

Do not use staples, paper clips, highlighters, glue or correction fluid.

DO **NOT** WRITE IN ANY BARCODES.

Answer all questions.

A copy of the Periodic Table is printed on page 16.

At the end of the examination, fasten all your work securely together.

The number of marks is given in brackets [ ] at the end of each question or part question.

| For Exam | For Examiner's Use |  |  |
|----------|--------------------|--|--|
| 1        |                    |  |  |
| 2        |                    |  |  |
| 3        |                    |  |  |
| 4        |                    |  |  |
| 5        |                    |  |  |
| 6        |                    |  |  |
| 7        |                    |  |  |
| 8        |                    |  |  |
| 9        |                    |  |  |
| 10       |                    |  |  |
| Total    |                    |  |  |

This document consists of 14 printed pages and 2 blank pages.



1 Fig. 1.1 shows the speed of a car as it moves along a straight, level track.

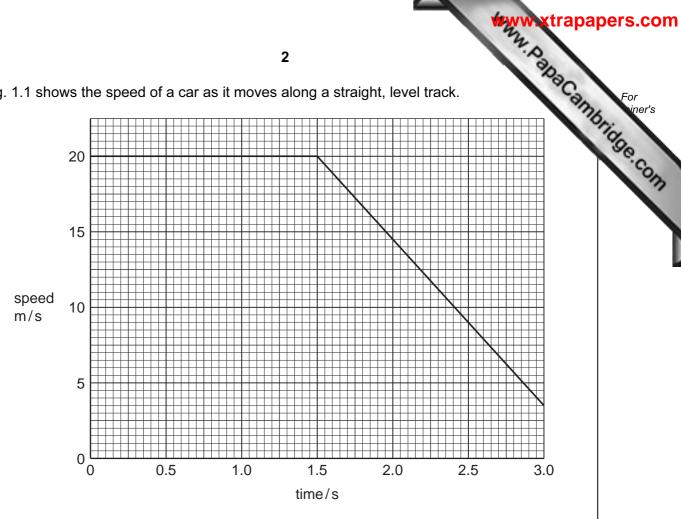


Fig. 1.1

(a) During the first 1.5 s the car travels at a constant speed. State the overall force on the car during this period of time.

**(b)** Calculate the acceleration of the car between 1.5 s and 3.0 s.

(c) The mass of the car is 1200 kg. Calculate the braking force on the car between 1.5 s and 3.0 s.

**2** Fig. 2.1 shows a view from above as a set of ripples move out from a point when a sthrown into a pond.

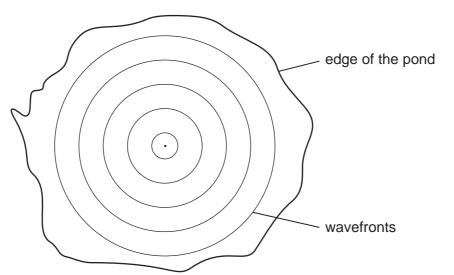


Fig. 2.1

- (a) (i) Mark on Fig. 2.1 one wavelength and label it  $\lambda$ .
  - (ii) A boy counts 12 waves hitting the bank in 5.0 s. Calculate the frequency of the waves.

(iii) The wavelength of the waves is 0.40 m. Calculate the speed at which the waves move.

- **(b)** The water is shallower near the bank and the waves slow down. Suggest what effect that this will have on
  - (i) the wavelength of the waves,

.....

(ii) the frequency of the waves.

[2]

3 A student reacts the same mass of calcium carbonate with excess of the same hydro acid solution at different temperatures.

At each temperature he measures the time taken for all of the calcium carbonate to react.

His results are shown in Fig. 3.1.

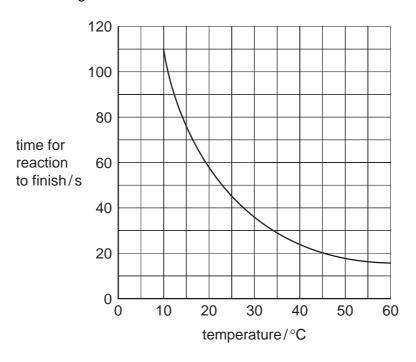


Fig. 3.1

| a) | (1)  | Describe the effect of change in temperature on the rate of this reaction. |     |
|----|------|--|-----|
|    |      |  | [2] |
|    | (ii) | State two other factors that may affect the rate of a reaction.            |     |
|    |      | 1  |     |
|    |      | 2  | [2] |

|     |       | www.xtrapape  | ers.co     |
|-----|-------|---|------------|
|     |       | 5 M. P.   |            |
| (b) | At a  | a higher temperature the particles have more energy to react.   | For xamine |
|     |       | 5 a higher temperature the particles have more energy to react. ergy may also be supplied by light. This happens in the process calle otosynthesis.  Plants use photosynthesis to make glucose. | Use        |
|     | (i)   | Plants use photosynthesis to make glucose.  | CON        |
|     |       | Name the reactants and the other product of photosynthesis.   |            |
|     |       | reactants   |            |
|     |       | and   |            |
|     |       | other product   |            |
|     |       | [3]   |            |
|     |       |   |            |
|     | (ii)  | What enables the energy from sunlight to be absorbed in this process?   |            |
|     |       | [1]   |            |
|     | (iii) | The process is speeded up by the presence of an enzyme.   |            |
|     |       | What is an enzyme?  |            |
|     |       |   |            |
|     |       | [2]   |            |
| (c) | Ene   | ergy from light is also used in photography.  |            |
|     |       | otographic film contains the compound silver bromide. When light falls on the film a otochemical reaction takes place.  |            |
|     | Silv  | ver metal is formed, creating a black area on the film.   |            |
|     | Wh    | at type of reaction have the silver ions undergone?   |            |
|     |       | [1]   |            |

**4** Fig. 4.1 shows a ray of light entering a parallel sided glass block.

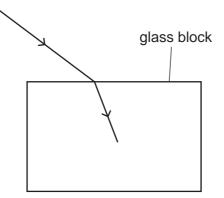


Fig. 4.1

(a) Complete the path of the light through and as it leaves the block. [1]

(b) Calculate the value of the angle of refraction if the glass has a refractive index of 1.54 and the angle of incidence is  $53.1^{\circ}$ .

Show your working.

angle of refraction = \_\_\_\_\_[4]

.....

use

explanation

**6** Fig. 6.1 shows a design for a battery charger, which is made up from a transform component **P**.

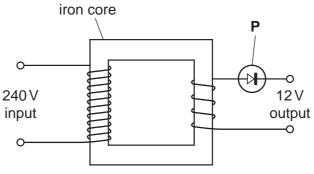


Fig. 6.1

|     |      | 1 19. 0. 1   |     |
|-----|------|--|-----|
| (a) | (i)  | Name component <b>P</b> .  |     |
|     | (ii) | Explain why <b>P</b> is needed in the circuit.   |     |
|     |      |  |     |
|     |      |  | [3] |
| (b) | Exp  | plain how the transformer converts an input voltage into a different output voltage.                 |     |
|     |      |  |     |
|     |      |  |     |
| (c) |      | e primary coil has 1800 turns.<br>culate the number of turns in the secondary coil.                  | [4] |
|     |      | number of turns =  | [3] |
| (d) |      | attery takes 3 hours to charge with an average current of 200 mA. culate the total charge delivered. |     |

charge = \_\_\_\_

[2]

Table 7.1 gives information about some of the elements in Group II of the Periodic Ta 7

| 7.1 gives informa | ation about some | <b>9</b><br>e of the elements | s in Group II of t  | ne Periodic Ta           | For Examine Use |
|-------------------|------------------|-------------------------------|---------------------|--------------------------|-----------------|
|                   |                  | Table 7.1                     |                     | `                        | Xamine<br>Use   |
| element           | atomic<br>number | formula of oxide              | melting point in °C | reaction with cold water | Se.Co.          |
| magnesium         | 12               | MgO                           | 649                 | slow                     |                 |
| calcium           | 20               | CaO                           | 839                 | steady                   |                 |
| strontium         | 38               | SrO                           | 769                 | rapid                    |                 |
| barium            | 56               | BaO                           | 725                 |                          |                 |

| (a) | Thr   | ree of these elements show a trend in a <b>physical</b> property.                                |     |  |  |  |  |  |
|-----|---|--|-----|--|--|--|--|--|
|     | (i)   | i) Describe this physical trend.   |     |  |  |  |  |  |
|     |   |  |     |  |  |  |  |  |
|     |   |  | [2] |  |  |  |  |  |
|     | (ii)  | Which element does not fit in with this trend?   |     |  |  |  |  |  |
|     |   |  | [1] |  |  |  |  |  |
| (b) | The   | e elements in Table 7.1 show a trend in a <b>chemical</b> property.                              |     |  |  |  |  |  |
|     | Des   | scribe this chemical trend.  |     |  |  |  |  |  |
|     |   |  |     |  |  |  |  |  |
|     |   |  | [2] |  |  |  |  |  |
| (c) | When a small piece of calcium is added to cold water, a steady stream of bubble given off. This is hydrogen gas.                    |  |     |  |  |  |  |  |
|     | When the reaction is completed, a test with Universal Indicator shows the water have a pH of 12. Calcium hydroxide has been formed. |  |     |  |  |  |  |  |
|     | (i)   | Write a balanced symbol equation for the reaction of calcium with cold water.                    |     |  |  |  |  |  |
|     |   |  | [2] |  |  |  |  |  |
|     | (ii)  | What does the test with Universal Indicator show about the properties of calciulation hydroxide? | ım  |  |  |  |  |  |
|     |   |  | [1] |  |  |  |  |  |
|     | (iii)   | What would you <b>see</b> when a small piece of barium is added to cold water?                   |     |  |  |  |  |  |
|     |   |  |     |  |  |  |  |  |
|     |   |  | [O] |  |  |  |  |  |

**8** Fig. 8.1 shows the structure of a cathode ray tube.

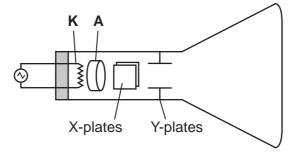


Fig. 8.1

| (a) | Explain how parts <b>K</b> and <b>A</b> produce cathode rays. |
|-----|---|
|     |   |
|     |   |
|     |   |
|     |   |
|     |   |
|     | ΓΑ  |
|     | [4  |

**(b)** Fig. 8.2 shows an experiment to measure the speed of sound. Two microphones are placed 8.0 m apart and connected to a cathode ray oscilloscope. A loudspeaker is placed in front of them.

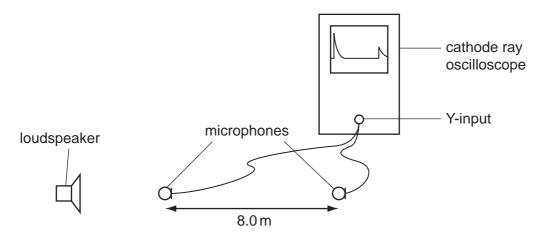


Fig. 8.2

The loudspeaker produces a sharp pulse of sound which is detected by the microphones and displayed on the cathode ray oscilloscope screen.

Fig. 8.3 shows the screen in more detail. The time base is set to 5 ms/square.

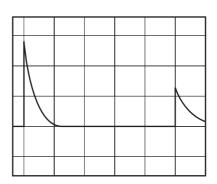


Fig. 8.3

| (i) | What is the ti | me interval | between the | pulses | received | from | the two | microphones | ;? |
|-----|----------------|-------------|-------------|--------|----------|------|---------|-------------|----|
|-----|----------------|-------------|-------------|--------|----------|------|---------|-------------|----|

time = \_\_\_\_\_

(ii) Calculate the speed of the sound.

speed = \_\_\_\_\_[3]

9 Copper(II) oxide reacts with dilute sulphuric acid according to the following equation.

$$CuO + H_2SO_4 \longrightarrow CuSO_4 + H_2O$$

A student uses this reaction to prepare crystals of copper(II) sulphate.

(a) To make sure that the crystals are pure, an excess of copper(II) oxide must be used.

crystals.

(i) Explain why an excess of copper(II) oxide must be used to ensure purity of the

(ii) The student uses 10.0 g of copper(II) oxide and 100 cm<sup>3</sup> of 1.0 mol/dm<sup>3</sup> sulphuric acid.

Show by calculation that the copper(II) oxide is in excess.

[A<sub>r</sub>: Cu, 64; O,16.]

[4]

(b) Describe how the student should carry out the preparation to obtain pure, dry crystals of copper(II) sulphate.

from a For taminer's Use

**10** Fig. 10.1 shows the apparatus used to identify the radioactive emissions from a isotopes

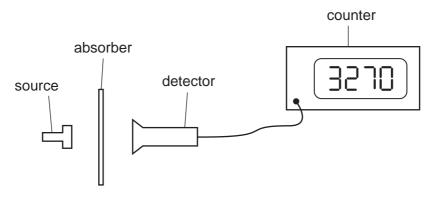


Fig. 10.1

Table 10.1 shows the count obtained in 2 minutes from an isotope of the element americium, using different absorbers.

**Table 10.1** 

| count with no absorber | count with paper absorber | count with aluminium absorber | count with<br>lead absorber |
|------------------------|---------------------------|-------------------------------|-----------------------------|
| 5854                   | 1649                      | 1644                          | 103                         |

| State, with reasons, the type or types of radiation emitted by the source. |
|--|
|  |
|  |
| [3]  |

14

**BLANK PAGE** 

Www.xtrapapers.com

## **BLANK PAGE**

| DATA SHEET | The Periodic Table of the Elements |
|------------|------------------------------------|
|            | Ĕ                                  |

|       |          |                 |                      |                                   |                                   |                                   |                                    |                                |   | *****  | Natrapapers.com  |
|-------|----------|-----------------|----------------------|-----------------------------------|-----------------------------------|-----------------------------------|------------------------------------|--------------------------------|---|--|--|
|       |          |                 |                      |                                   | 1                                 | 6                                 |                                    | 1                              |   |  | apa  |
| (     | 0        | 4 <b>He</b> ium | 20 <b>Ne</b> Neon 10 | 40<br><b>Ar</b><br>Argon          | 84 <b>Kr</b><br>Krypton<br>36     | 131<br><b>Xe</b><br>Xenon<br>54   | Radon<br>86                        |                                | Lu<br>Lutetium                                      | Lr<br>Lawrencium<br>103  | Sandhi   |
| 5     | =/       |                 | 19<br>Fluorine<br>9  | 35.5 <b>C 1</b> Chlorine          | 80<br><b>Br</b><br>Bromine<br>35  | 127 <b>I</b> lodine 53            | At<br>Astatine<br>85               |                                | 173<br><b>Yb</b><br>Ytterbium<br>70                 | Nobelium 102   | Se Con   |
| 5     | <b> </b> |                 | 16<br>Oxygen<br>8    | 32<br><b>S</b><br>Sulphur<br>16   | 79 Selenium 34                    | 128 <b>Te</b><br>Tellurium        | Po<br>Polonium<br>84               |                                | 169 <b>Tm</b> Thulium 69                            | <b>≥</b> ₽   |  |
| >     | >        |                 | 14 Nitrogen 7        | 31<br>Phosphorus                  | AS<br>Arsenic                     | Sb<br>Antimony<br>51              | 209<br><b>Bis</b><br>Bismuth<br>83 |                                | 167<br><b>Er</b><br>Erbium<br>68                    | Fm<br>Fermium  |  |
| 2     | 2        |                 | 12<br>Carbon<br>6    | 28<br><b>Si</b> iicon             | 73 <b>Ge</b> Germanium 32         | 119<br><b>Sn</b><br>Tin           | 207 <b>Pb</b> Lead                 |                                | 165<br><b>Ho</b><br>Holmium<br>67                   | ES<br>Einsteinium<br>99  | (r.t.p.).  |
| =     | =        |                 | 5 Boron 5            | 27<br><b>A1</b><br>Auminium<br>13 | 70 <b>Ga</b> Gallium 31           | 115<br><b>In</b><br>Indium<br>19  | 204 <b>T 1</b> Thallium            |                                | 162<br><b>Dy</b><br>Dysprosium<br>66                |  | oressure .   |
|       |          | l               |                      |                                   | 65<br><b>Zn</b><br>Zinc<br>30     | 112<br><b>Cd</b><br>Cadmium<br>48 | Hg<br>Mercury                      |                                | 159 <b>Tb</b> Terbium 65                            | <b>Bk</b><br>Berkelium<br>97   | ure and p  |
|       |          |                 |                      |                                   | 64 Copper 29                      | 108 <b>Ag</b> Silver 47           | 197<br><b>Au</b><br>Gold           |                                | 157<br><b>Gd</b><br>Gadolinium<br>64                | Curium<br>96   | temperat   |
| 2     |          |                 |                      |                                   | S9 Nickel 28                      | 106 Pd Palladium 46               | 195 <b>Pt</b> Platinum 78          |                                | 152<br><b>Eu</b><br>Europium<br>63                  | <b>Am</b>  | 3 at room  |
| dnoip |          |                 |                      |                                   | 59 <b>Cobalt</b> 27               | 103 <b>Rh</b> Rhodium 45          | 192 <b>Ir</b>                      |                                | Smarium 62  |  | The volume of one mole of any gas is 24 dm³ at room temperature and pressure (r.t.p.). |
|       |          | Hydrogen        |                      |                                   | 56<br><b>Fe</b><br>Iron           | Ruthenium 44                      | 190<br><b>Os</b><br>Osmium<br>76   |                                | Pm<br>Promethium<br>61                              | <b>Np</b><br>eptunium  | f any gas  |
|       | -        | 7-              |                      |                                   | Manganese 25                      | Tc Technetium 43                  | 186 <b>Re</b> Rhenium 75           |                                | Neodymium 60  |  | e mole o   |
|       |          |                 |                      |                                   | 52<br><b>Cr</b><br>Chromium<br>24 | 96 Mo Molybdenum 42               | 184 <b>W</b> Tungsten 7            |                                | Pr<br>Praseodymium<br>59                            |  | ume of or  |
|       |          |                 |                      |                                   | 51<br><b>V</b><br>Vanadium<br>23  | Nobium 41                         | 181 <b>Ta</b> Tantalum 7           |                                | 140 <b>Ce</b> Cerium P                              | 232 <b>Th</b> Thorium  | The voli   |
|       |          |                 |                      |                                   | 48 <b>Ti</b> Titanium 22          | 2r<br>Zronium<br>2ronium<br>40    | 178<br><b>Hf</b><br>Hafnium<br>72  |                                | <u>س</u>  |  |  |
|       |          |                 |                      |                                   | <b>Sc</b> Scandium 27             | 89 <b>×</b> Yttrium 39            | 139 <b>La</b> Lanthanum 57 * 77    | 227<br><b>Ac</b><br>Actinium † | eries<br>ies  | a = relative atomic mass  X = atomic symbol b = proton (atomic) number |  |
| =     | =        |                 | — &                  | 24 <b>Mg</b> Magnesium            | 40 <b>Calcium</b> 20 2            | Strontium 33                      | 137 <b>Ba</b> Barium 5:            | 226 <b>Ra</b> Radium           | *58-71 Lanthanoid series<br>190-103 Actinoid series |  |  |
| -     | _        |                 | 7 Lithium 4          | 23<br>Na<br>Sodium<br>11          | 39 <b>K</b> Potassium 20          | Rb Rubidium 38                    | 133 <b>Cs</b> Caesium 56           | Francium 88                    | 38-71 Lan   | Key x a  |  |

Permission to reproduce items where third-party owned material protected by copyright is included has been sought and cleared where possible. Every reasonable effort has been made by the publisher (UCLES) to trace copyright holders, but if any items requiring clearance have unwittingly been included, the publisher will be pleased to make amends at the earliest possible opportunity.