1 hour 15 minutes



UNIVERSITY OF CAMBRIDGE INTERNATIONAL EXAMINATIONS International General Certificate of Secondary Education

S *** Strapapers.com

*	
0	
4	
0	
N	
J٦	
μ	
4	
4	
0	
Н	

CANDIDATE NAME					
CENTRE NUMBER			CANDIDATE NUMBER		

0625/23 **PHYSICS**

Paper 2 Core October/November 2011

Candidates answer on the Question Paper.

No Additional Materials are required.

READ THESE INSTRUCTIONS FIRST

Write your Centre number, candidate number and name on all the work you hand in.

Write in dark blue or black pen.

You may use a soft pencil for any diagrams, graphs or rough working.

Do not use staples, paper clips, highlighters, glue or correction fluid.

DO NOT WRITE IN ANY BARCODES.

Answer all questions.

You may lose marks if you do not show your working or if you do not use appropriate units. Take the weight of 1 kg to be 10 N (i.e. acceleration of free fall = $10 \,\text{m/s}^2$).

At the end of the examination, fasten all your work securely together.

The number of marks is given in brackets [] at the end of each question or part question.

1 Fig. 1.1 shows the route OPQR taken by a car.

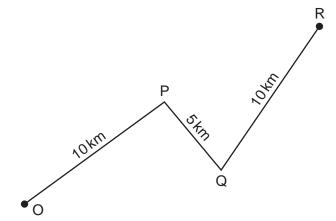


Fig. 1.1

Fig. 1.2 shows the speed-time graph for the car journey. The car starts from rest at O.

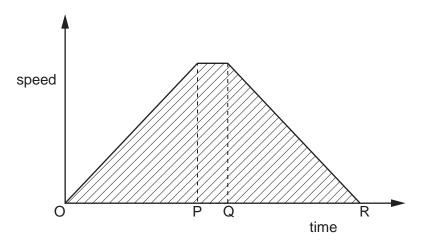


Fig. 1.2

(a)	Sta	ate the value of the distance represented by the shaded area.	
			[1]
(b)	Sta	ate what the car was doing during the interval	
	(i)	OP,	[1]
	(ii)	PQ,	[1]
	(iii)	QR	[1]
(c)		the average speed during the journey the same as, less than or mo eed shown on the graph?	re than the maximum
			[1]

[Total: 5]

2		ne very fine grains of powder are mixed with some water. The powder does mall drop of the mixture is put on a glass slide and viewed through a microscope. The powder grains are observed to be moving with a jerky, random motion.
	The	powder grains are observed to be moving with a jerky, random motion.
	(a)	What name is given to this movement of the powder grains?
		[1]
	(b)	Explain why the powder grains behave like this.
		[2]
		[Total: 3]

3 Fig. 3.1 shows a vertical strip made of springy metal, clamped at the top.

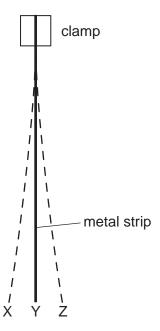


Fig. 3.1

(a)	The	strip is moved from position Y to position X.
	The	work done moving the strip is stored as energy in the strip.
	In w	hich form is this energy?
		[1]
(b)	The	strip is released from X and it initially oscillates between X and Z.
	In w	hich position does the strip have maximum kinetic energy?
		[1]
(c)		ime progresses, the frequency of the oscillation remains the same but the amplitude omes less.
	(i)	State what is meant by
		1. frequency,
		[2]
		2. amplitude.

	(ii)	What happens to the total energy of the strip as the amplitude decreases?	St.
(d)	Who	en the oscillations eventually cease, in which position does the strip come to rest?	'dde.com
()			[1]
		[Tota	I· 81

Matter exists in three states: solid, liquid and gas. 4

	www.xtrapape
	6
Ма	tter exists in three states: solid, liquid and gas.
	tter exists in three states: solid, liquid and gas. eam is coming out of a kettle of boiling water. When the steam strikes a cold jug, it man wet. In which of the three states is
(a)	In which of the three states is
	(i) the boiling water,
	(ii) the steam,
	(iii) the water on the jug?[3
(b)	All of the following words are names of things that could happen during a change of state.
	boiling, condensation, evaporation, melting, solidification
	State which of these is used to describe what happens to the steam to make the jug wet.
	[1]
(c)	When the steam hits the jug, what happens to the energy stored in the steam?
	[1]
	[Total: 5

tap is closed.

5 A flask with a tap has a volume of 200 cm³.

When full of air, the flask has a mass of 30.98 g.

The flask is connected to a vacuum pump, the air is pumped out and then the tap is closed.

The flask now has a mass of 30.72 g.

Calculate

(a) the mass of the air in the flask before connecting to the vacuum pump,

mass = g [2]

(b) the density of the air in the flask.

density =[4]

[Total: 6]

er unde Rad Cambanda Com

A boat is using echo-sounding equipment to measure the depth of the water unde illustrated in Fig. 6.1.

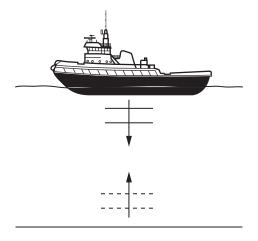


Fig. 6.1

(a) The equipment in the boat sends a short pulse of sound downwards and detects the echo

afte	er a time interval of 0.80s.
(i)	Describe how an echo is caused.
	[2]
(ii)	The speed of sound in water is 1500 m/s. Calculate the distance travelled by the sound in 0.80 s.
	distance travelled = m [3]
(iii)	State the depth of water under the boat.
	depth =m [1]

www.xtrapapers.com

(b) The boat is sailing away from the shore. The depth of water increases uniformly from the shore.

On Fig. 6.2, sketch a graph that shows how the time interval to hear the echo might character as the distance from the shore changes.

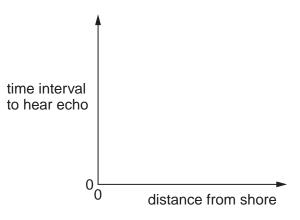



Fig. 6.2

[2]

[Total: 8]



7 (a) Fig. 7.1 shows a point object P above a horizontal plane mirror.



plane mirror

Fig. 7.1

On Fig. 7.1,

- (i) mark and label the position of the image of P, [2]
- (ii) draw a line showing how a ray of light travels from the object to the eye. [2]
- **(b)** A boy carefully writes HE CHECKED HIS BOOK on a piece of graph paper. He lays the paper on the table and then positions a vertical mirror as shown in Fig. 7.2.

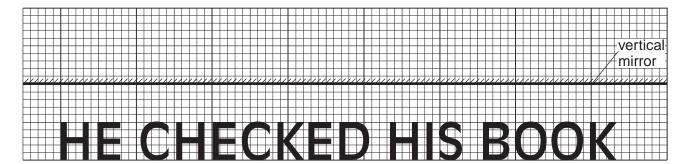


Fig. 7.2

Which word of the reflection of the sentence in the mirror looks different from that written on the paper?

**Www.xtrapapers.com (c) The two prisms shown in Fig. 7.3 are made of glass. A ray of red light enters each prism from the air, as shown. 45° 309 ray of ray of red red light light 60° 45°

Fig. 7.3

The critical angle for red light at the glass-air boundary is 42°.

On Fig. 7.3, complete the paths of the rays through the prisms and out into the air again. [5]

[Total: 10]

uses Randanda Conn

8 (a) A student tests to see whether certain materials conduct electricity. He uses Fig. 8.1 and connects the materials in turn in the gap between P and Q.

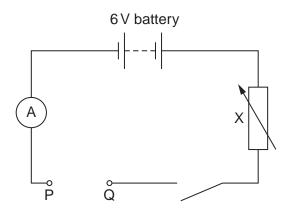


Fig. 8.1

(i)	What is the purpose of	component X in the circuit?	
(ii)		an tell if a certain material conducts electricity.	
(iii)	Which of the following reach material that is a g	naterials is a good conductor of electricity? Put a tood conductor.	tick alongside
	copper		
	glass		
	iron		
	nylon		
	perspex		[1]

(b) The student now connects a small heater in the gap in the circuit, as shown in wishes to determine the resistance of the heater.

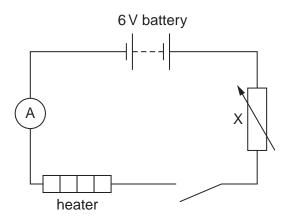


Fig. 8.2

(i) What other meter must he connect in the circuit, in order to determine the resistance?

[1]

(ii) On Fig. 8.2, draw this meter in the correct position in the circuit.

(c) Fig. 8.3 shows a radiant electric fire with 3 heating elements, each of which optemperature when 250V is connected across it.

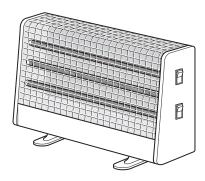


Fig. 8.3

(i) Fig. 8.4 shows an incomplete circuit diagram of the fire.

There are 2 switches. The top switch controls one heating element and the bottom switch controls two heating elements connected in parallel.

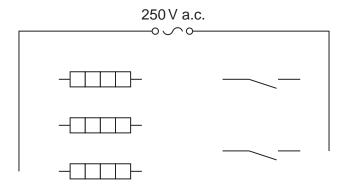


Fig. 8.4

Complete Fig. 8.4, showing all the electrical connections.

[2]

(ii) The current in one heating element is 2.5 A when it is connected to the 250 V supply. Calculate the resistance of the heating element.

esistance =		[4	.]	
-------------	--	----	----	--

(iii) All three heating elements are switched on. Which statement about the total resistance of the electric fire is correct? Tick one box.

no resistance	
smaller resistance than in (c)(ii)	
same resistance as in (c)(ii)	
larger resistance than in (c)(ii)	

[1]

9 (a) A girl has two metal bars,		(a) A gii	I has two	metal bars.	. 1	and	2.
---	--	-----------	-----------	-------------	-----	-----	----

(i)	When the girl holds one end of bar 1 near a magnet, she finds that it attracts b N pole and the S pole of the magnet.
	What does this tell you about bar 1?
	[2]
(ii)	When the girl holds one end of bar 2 near the magnet, it attracts the N pole of the magnet, but repels the S pole.
	What does this tell you about bar 2?
	[1]

(b) In another experiment, the girl uses two table-tennis balls A and B. Each is coated with a thin layer of conducting material. Ball A is mounted on an insulating stand and ball B is suspended from a thin nylon thread. The arrangement is shown in Fig. 9.1.

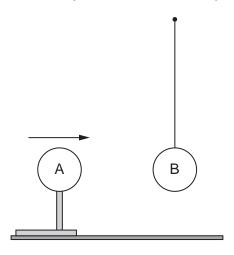


Fig. 9.1

Ball A is given a negative charge, and is slowly moved towards ball B until it touches.

Predict what is seen to happen.

[Total: 5]

10 A coil P is joined to a battery and a switch S. A similar coil Q is joined to a sensitive millivoltmeter G.

P and Q are placed end to end, as shown in Fig. 10.1.

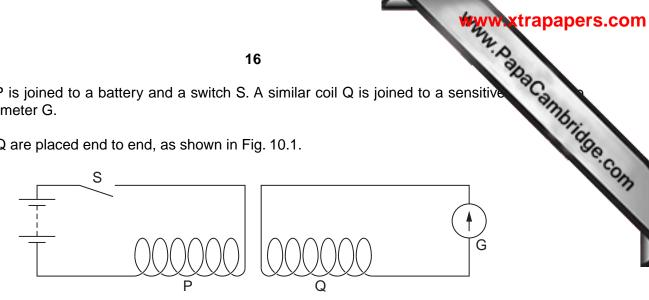


Fig. 10.1

(a)	Describe what is seen happening to the reading of G			
	(i)	as switch S is closed,		
			[2]	
	(ii)	as switch S is opened again.		
			[1]	
(b)	A so	oft iron bar, as long as the combined lengths of P and Q, is placed inside P and Q.		
	Stat	e what difference this makes to what is observed on G as S is closed.		
			[1]	
(c)	The	bar in (b) is removed and the battery is changed for one with a smaller e.m.f.		
	Stat	e what difference this makes to what is observed on G as S is closed.		
			[1]	

(d)	The battery is replaced by an a.c. power supply of frequency 50 cycles per seco. S is closed.	Camb.
	Describe what is seen on G.	Tage Con
		[1]
		[Total: 6]

Www.xtrapapers.com

11 The counter in Fig. 11.1 records the total number of times that a radiation is detection.

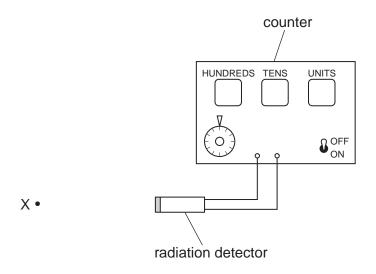


Fig. 11.1

(a) With no radioactive source present, the counter is set to zero and then switched on for 4 minutes.

After this time, the counter reads:

1 3 6

(i) What radiation is the apparatus detecting?

.....[1]

(ii) Calculate the average count rate of this radiation.

count rate = counts/min [2]

** * ** *				
ww	XIIZ	ıpar	ers.	.con
4		-11-		
4	xtra			

		<i>D</i> .
(b)	(i)	Point X is 25 cm from the radiation detector. A source that is known to be highly is placed at X. The counter is reset to zero, and the count again taken for 4 minutes.
		The counter is reset to zero, and the count again taken for 4 minutes.
		The counter now reads:
		1 3 2
		State what type of radiation is being emitted by the source.
		[1]
	The source is moved to a position 2cm from the detector. The counter is set to zero and restarted. The counter reading after counting for 4 minutes is:	
		8 7 6
		Estimate the count rate due to the radioactive source alone.
		count rate = counts/min [3]
		[Total: 7]

Question 12 is on the next page.

12 Fig. 12.1 represents a neutral lithium atom. All the particles in the atom are shown on

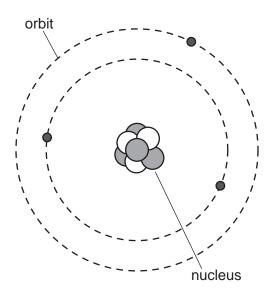



Fig. 12.1

(a) Use Fig. 12.1 to help you answer the following questions.

(i)	How many electrons does this atom have?	 [1]
(ii)	What is the value of the proton number of this atom?	 [1]
iii)	How many neutrons does the atom have?	 [1]
iv)	What is the value of the nucleon number of this atom?	 [1]

(b) Write the appropriate numbers in the boxes below, to represent this atom of Lithium in nuclide notation.



[1]

[Total: 5]

Permission to reproduce items where third-party owned material protected by copyright is included has been sought and cleared where possible. Every reasonable effort has been made by the publisher (UCLES) to trace copyright holders, but if any items requiring clearance have unwittingly been included, the publisher will be pleased to make amends at the earliest possible opportunity.