

## **Cambridge International Examinations**

Cambridge International General Certificate of Secondary Education

CANDIDATE NAME					
CENTRE NUMBER			CANDIDATE NUMBER		

PHYSICS 0625/42

Paper 4 Theory (Extended)

February/March 2017
1 hour 15 minutes

Candidates answer on the Question Paper.

No Additional Materials are required.

## **READ THESE INSTRUCTIONS FIRST**

Write your Centre number, candidate number and name on all the work you hand in.

Write in dark blue or black pen.

You may use an HB pencil for any diagrams or graphs.

Do not use staples, paper clips, glue or correction fluid.

DO NOT WRITE IN ANY BARCODES.

Answer **all** questions.

Electronic calculators may be used.

You may lose marks if you do not show your working or if you do not use appropriate units.

Take the weight of 1.0 kg to be 10 N (acceleration of free fall =  $10 \,\text{m/s}^2$ ).

At the end of the examination, fasten all your work securely together.

The number of marks is given in brackets [ ] at the end of each question or part question.

The syllabus is approved for use in England, Wales and Northern Ireland as a Cambridge International Level 1/Level 2 Certificate.



1 (a) Fig. 1.1 shows the axes used to plot distance-time graphs.



Fig. 1.1

On Fig. 1.1, draw graphs for an object that is

- (i) moving with constant speed, labelling the graph A,
- (ii) moving with decreasing speed, labelling the graph B.

**(b)** Fig. 1.2 shows the axes used to plot speed-time graphs.




Fig. 1.2

On Fig. 1.2, draw graphs for an object that is

- (i) moving with constant acceleration, labelling the graph S,
- (ii) moving with increasing acceleration, labelling the graph T.

[2]

[2]

www	.xtra	pape	rs.c	on
	.,,,,,,,,,,,,,,,,,,,,,,,,,,,,,,,,,,,,,,	Pape		•…

3

(c)	A plane is at rest on an airport runway. The brakes of the plane are released and the engine
	of the plane provides a constant accelerating force.

Using the following data, calculate the take-off speed of the plane. Ignore any resistive forces.

constant forward force =  $56000 \, \text{N}$ mass of plane =  $16000 \, \text{kg}$ time of travel along runway =  $16 \, \text{s}$ 

speed =[2	1	]	
-----------	---	---	--

[Total: 8]

_	(a)	Explain why momentum is a vector quantity.
		[1]
		·····[']

**(b)** The crumple zone at the front of a car is designed to collapse during a collision.




Fig. 2.1

In a laboratory test, a car of mass 1200 kg is driven into a concrete wall, as shown in Fig. 2.1.

A video recording of the test shows that the car is brought to rest in 0.36s when it collides with the wall. The speed of the car before the collision is 7.5 m/s.

## Calculate

(i) the change of momentum of the car,

change of momentum = .....[2]

(ii) the average force acting on the car.

average force = .....[2]

[Total: 8]

(c)	A different car has a mass of 1500 kg. It collides with the same wall and all of the ener transferred during the collision is absorbed by the crumple zone.					
	(i)	The energy absorbed by the crumple zone is $4.3\times10^5$ J. Show that the speed of the car before the collision is $24\text{m/s}$ .				
		[2]				
	(ii)	Suggest what would happen to the car if it is travelling faster than 24 m/s when it hits the wall.				

.....[1]

3	(a)	A stationary object is acted upon by a number of forces
---	-----	---

State the conditions which must be true if the object

(i) does not accelerate,

· ·	$\Gamma = 3$	1
	111	1
	F . 7	

(ii) does not rotate.

<u> </u>	<b>.</b> .	_
	11	1
		-

**(b)** Fig. 3.1 shows a boat that has been lifted out of a river. The boat is suspended by two ropes. It is stationary.

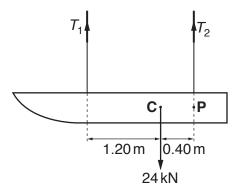


Fig. 3.1 (not to scale)

The weight of the boat, acting at the centre of mass, is 24kN. The tensions in the ropes are  $T_1$  and  $T_2$ .

Determine

(i) the moment of the weight of the boat about the point **P**,

(ii) the tension  $T_1$ ,

$$T_1 =$$
 .....[3]

(iii) the tension  $T_2$ .

[Total: 8]

4 Fig. 4.1 shows a Galilean thermometer. This thermometer is used to measure the approximate temperature of the surrounding air.

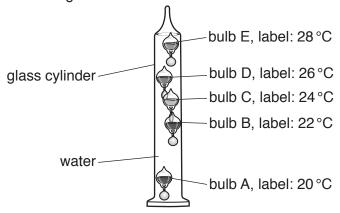


Fig. 4.1

The glass cylinder contains water. When the temperature of the water changes, so does its density.

Each bulb has a label printed with a temperature, as shown in Fig. 4.1. The bulbs have different densities. At 21 °C, only bulb A is at the bottom of the cylinder.

(a)	Exp float	lain, in terms of density, why bulb A is at the bottom of the cylinder and the other bulbs are ting.
		[2
(b)	The	temperature of the surrounding air increases to a temperature above 23 °C.
	(i)	Suggest $one$ reason why there is a delay before the temperature of the water increases to 23 °C.
		[1
	(ii)	Explain why, after this delay, bulb B sinks. Assume the bulbs do not expand.
		[3
(c)	Bulk	os A, B and C are now at the bottom of the cylinder. Bulbs D and E are floating.
	Stat	e the possible temperature range of the water in the cylinder.
		[1

[Total: 7]

			0
5	(a)	(i)	State <b>two</b> ways in which <i>evaporation</i> is different from <i>boiling</i> .
			1
			2
			[0]
		/ii\	[2]
		(ii)	Give <b>one</b> example of a change of state which does not involve boiling or evaporation.
			[1]
	(b)		graph in Fig. 5.1 shows the variation of temperature with time for a substance that is ally liquid.
			<b>A</b>
			Ţ
			temperature
			A × B
			time
			Fig. 5.1
		(i)	State what is taking place at points A, B and C. You should say what changes of state, if any, are taking place.
			point A
			point B
			point C
			[3]
		(ii)	Suggest why the graph is steeper at point C than at point A.

.....[1]

[Total: 7]

[Total: 5]

**6** Fig. 6.1 shows apparatus that is used to demonstrate some effects of the transfer of energy by radiation.

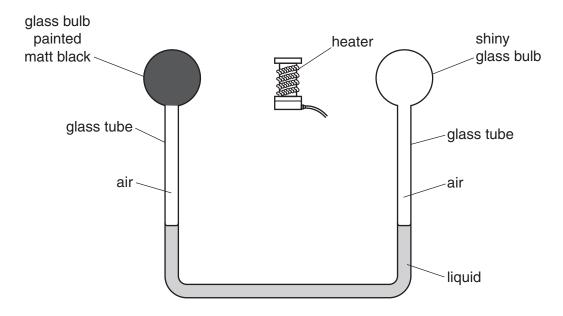


Fig. 6.1

The glass bulb painted matt black, the shiny glass bulb and the spaces above the liquid in the tube all contain air.

The heater glows red when switched on. The heater is the same distance from each bulb.

(a)	State the <b>two</b> types of radiation that are emitted by the heater.
	1
	2
	[1]
(b)	Before the heater is switched on, the liquid levels in the glass tube are the same.
	State and explain any changes in the liquid levels that take place when the heater is switched on.
	[4]

[1]

[Total: 5]

**7** Fig. 7.1 shows an object and its image formed by a converging lens. One ray from the tip of the object to the tip of the image is shown.

Fig. 7.1 is drawn full size.

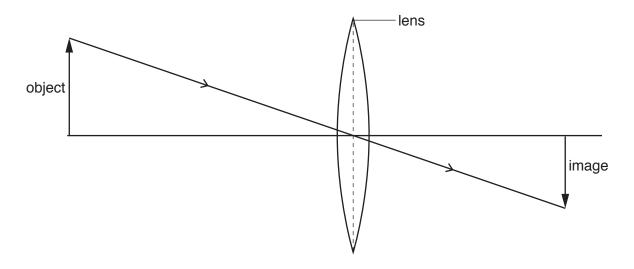


Fig. 7.1

(a)	Place a tick (✓) in	all boxes that correctly describe the image.
		diminished
		enlarged
		inverted
		upright
		real
		virtual [2]
(b)	•	a ray, passing through a principal focus of the lens, from the tip of the object age. Label the principal focus F. [1]
(c)	Use the ray you ha	ave drawn in (b) to determine the focal length of the lens.
		focal length =[1]

(d) Draw another ray, not passing through a principal focus of the lens, that passes from the tip

© UCLES 2017 0625/42/F/M/17

of the object to the tip of the image.

			11
8	(a)	A tr	ansformer consists of two coils of wire wound on a core.
		(i)	Suggest the material from which the two coils are made. State the reason for using this material.
			material
			reason[2]
		(ii)	Suggest the material from which the core is made. State the reason for using this material.
			material
			reason[2]
	(b)	_	8.1 represents the system of transmission of electrical energy from a power station to a ne that is a long distance away.
_		1 '	transformer X  transformer Y  transmission cables and pylons  transformer Y  home
			Fig. 8.1
		(i)	State the difference between transformer X and transformer Y.
			[1]
		(ii)	Explain why a very high voltage is used for transmission over large distances.

.....[1]

value.

(iii) Suggest why the voltage for use by a home consumer is 240 V, and not a much higher

**9** Fig. 9.1 shows a graph of current against potential difference (p.d.) for a filament lamp.

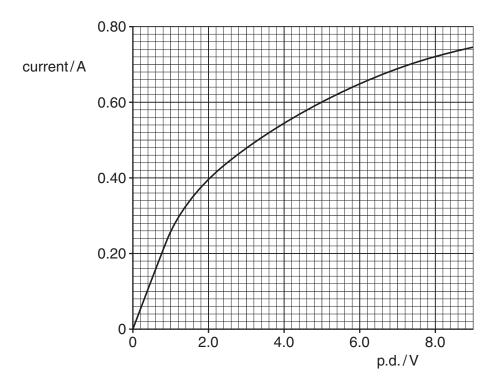


Fig. 9.1

(a) State what happens to the resistance of the filament of the lamp as the p.d. change
---

/i\	from	01/	+~ 1	$\cap V$
(1)	from	UV	lO I	.U V.

[1	
	[4]

(ii) from 1.0 V to 8.0 V.

(b) At normal brightness, the p.d. across the lamp is 8.0 V.

Calculate, for normal brightness,

(i) the resistance of the lamp,

(ii) the power of the lamp.

(c) Five of these lamps, operating at normal brightness, are connected in parallel to a power supply.

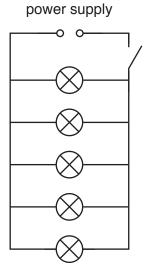


Fig. 9.2

Determine

(i) the electromotive force (e.m.f.) of the power supply,

e.m.f. = .....[1]

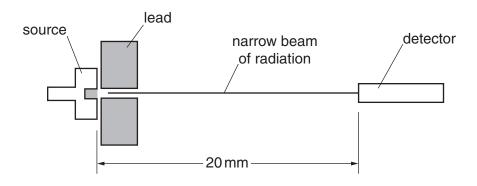
(ii) the current from the power supply.

current = .....[1]

[Total: 9]

10	(a)		scribe, in terms of particles and the terminals of the battery, the movement of charge in an etric circuit.
			[2]
	(b)	Fig.	10.1 shows a lightning flash between a cloud and the ground beneath.
			cloud
			H <sub>A</sub>
			lightning flash
			ground
			Fig. 10.1
		trar	e charge built up on the cloud before the lightning flash is 0.60 C. This charge is completely asferred to the ground by the lightning flash in $5.0 \times 10^{-5}$ s (0.000050 s).
		(i)	Calculate the current between the cloud and the ground.
			current =[2]
		(ii)	The potential difference (p.d.) between the cloud and the ground during the lightning flash is
		(,	$2.5 \times 10^8 \mathrm{V}$ .
			Calculate the energy transferred during the lightning flash.
			energy =[2]
		(iii)	Suggest what happens to the energy calculated in <b>(b)(ii)</b> .
		()	
			[11]
			[1]
			[Total: 7]

11 A radioactive source is placed 20 mm from a radiation detector, as shown in Fig. 11.1.



**Fig. 11.1** (not to scale)

The initial count rate recorded by the detector is 150 counts/s.

A sheet of paper is placed between the source and the detector. The count rate recorded by the detector falls to 60 counts/s.

With the paper still in place, a magnetic field is set up perpendicular to the direction of the radiation. The count rate recorded by the detector falls to 20 counts/s.

The count rates have not been corrected for background. The background count is measured as 20 counts/s.

(a) State the evidence that each type of radiation is present in, or absent from, the radiation

,	mitted by the source.	
	-particles	
	-particles	
	-rays	
	[!	5]

16

radiation.		
	$\alpha\text{-particles}$	 counts/s
	β-particles	 counts/s

(b) Determine how much of the original count rate of 150 counts/s, if any, is due to each type of

[Total: 7]

 $\gamma$ -rays ...... counts/s

Permission to reproduce items where third-party owned material protected by copyright is included has been sought and cleared where possible. Every reasonable effort has been made by the publisher (UCLES) to trace copyright holders, but if any items requiring clearance have unwittingly been included, the publisher will be pleased to make amends at the earliest possible opportunity.

To avoid the issue of disclosure of answer-related information to candidates, all copyright acknowledgements are reproduced online in the Cambridge International Examinations Copyright Acknowledgements Booklet. This is produced for each series of examinations and is freely available to download at www.cie.org.uk after the live examination series.

Cambridge International Examinations is part of the Cambridge Assessment Group. Cambridge Assessment is the brand name of University of Cambridge Local Examinations Syndicate (UCLES), which is itself a department of the University of Cambridge.

© UCLES 2017