

CANDIDATE

UNIVERSITY OF CAMBRIDGE INTERNATIONAL EXAMINATIONS International General Certificate of Secondary Education

Stage Com

COMPINE
CENTRE NUMBER
NAME

		1						

CANDIDATE NUMBER

COMBINED SCIENCE CO-ORDINATED SCIENCES

0653/06 0654/06

Paper 6 Alternative to Practical

May/June 2008

1 hour

Candidates answer on the Question paper

Additional Materials:

No Additional Materials are required.

READ THESE INSTRUCTIONS FIRST

Write your Centre number, candidate number and name on all the work you hand in.

Write in dark blue or black pen.

You may use a soft pencil for any diagrams, graphs, tables or rough working.

Do not use staples, paper clips, highlighters, glue or correction fluid.

DO NOT WRITE IN ANY BARCODES.

Answer all questions.

At the end of the examination, fasten all your work securely together.

The number of marks is given in brackets [] at the end of each question or part question.

For Examiner's Use					
1					
2					
3					
4					
5					
6					
Total					

This document consists of 17 printed pages and 3 blank pages.



1 (a) A student placed a piece of celery in some coloured water so that the dye we taken up by the stalk as shown in Fig. 1.1.

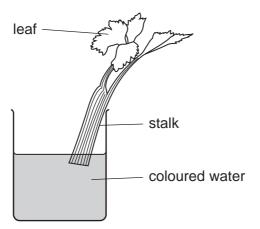


Fig. 1.1

After a few hours in a warm place he cut across the stalk to produce a thin slice that is shown in Fig. 1.2.



Fig. 1.2

(i) The areas where the student saw the dye are indicated on the diagram. What is the correct name for this tissue?

[1

(ii) Another student placed a piece of celery in a beaker like the one in Fig. 1.1 but did not put any water in the beaker.

Draw the appearance of the celery after a few hours in a warm place and explain why this has happened.

WWW. Papa Cambridge.com explanation (b) (i) The rate of transpiration is dependent on several environmental factors, including the temperature. State **one** other environmental factor. (ii) How would you investigate the transpiration rate in celery stalks at different temperatures? You may assume that a suitable coloured dye is available. [3]

2 The science class and their teacher carried out three experiments to investigate properties of transverse waves.

WWW. Papa Cambridge.com In the first experiment two students investigated the speed and frequency of waves on the sea. The two students stood 60 metres apart on a pier that projected a long way into the sea. This is shown is Fig. 2.1.

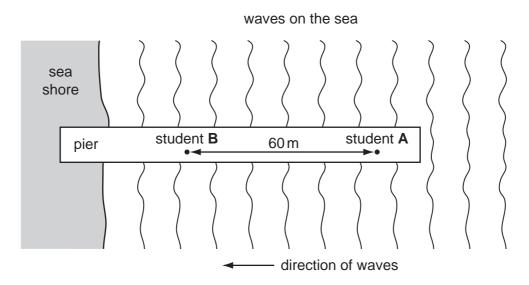


Fig. 2.1

Student A waved his hand when a wave passed him. At that moment, student B started a clock. He watched the wave as it moved towards him. When the wave reached him, he stopped the clock. The students repeated this procedure until they had four results.

(a) (i) Fig. 2.2 shows the clock dials for the four results. Read the dials and record the times in Fig. 2.3.




Fig. 2.2

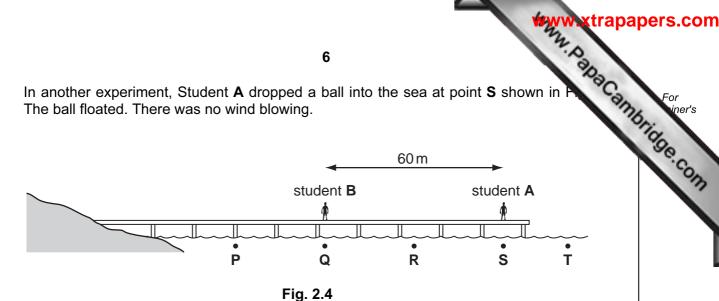
time for a wave to travel 60 metres/s							

Fig. 2.3

	V-4 10			000
W W W	AXU	apar	Jei S	.com
2				

(ii)	Find the average time ta	ken for the wave to travel 60	metres.	Can
	average time taken =		s	[1]
(iii)	Calculate the average sp	peed of the waves in m/s.		
	average anod =		m / o	[41]
The stu was 27	dents counted the numbe	er of waves that passed the		[1] s. It
(iv)	Calculate the frequency	of the waves in Hz (waves p	er second).	
	frequency =		Hz	[2]

In another experiment, Student A dropped a ball into the sea at point S shown in The ball floated. There was no wind blowing.



(v) What was the position of the ball after 60 seconds? Choose from points P, Q, R, S and **T**.

After 60 seconds the ball was at point [1]

(b) Finally the teacher gave a demonstration of waves using a long rope. A ribbon was tied about half-way along the rope. He held the rope at one end. He quickly moved his hand up and down. A wave moved along the rope. After every 1 second, he repeated this to make another wave move along the rope.

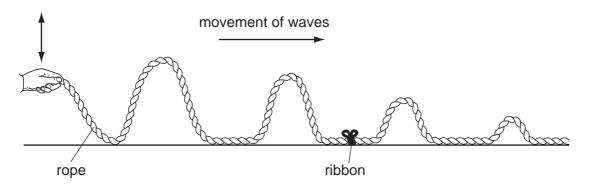


Fig. 2.5

(i) Draw an arrow on Fig. 2.5 to show the movement of the ribbon every time a wave passed along the rope.

[1]

(ii) Suggest two ways in which the teacher could increase the amount of energy that was transmitted along the rope.

[2]

7

BLANK PAGE

WWW. Papa Cambridge.com 3 The science class is preparing a display for the school's Open Day. They want to sh elements in the third Period of the Periodic Table. They have made cards with the sym of the elements. A sample of the element and its description will be placed next to ear card. This is shown in Fig. 3.1.

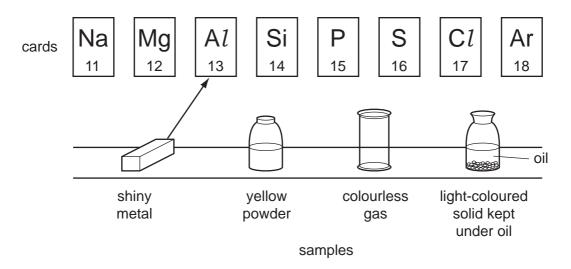


Fig. 3.1

(a) Draw a line from each of the samples to the correct symbol for the element. The first one has been done for you.

One of the students wants to set up a circuit to show if an element will conduct electricity. He has placed all the components on the bench, shown in Fig. 3.2, and he has started to connect up the circuit.

(b) Draw lines to connect all the components in Fig. 3.2, so that the circuit will show that the sample conducts electricity. [2]

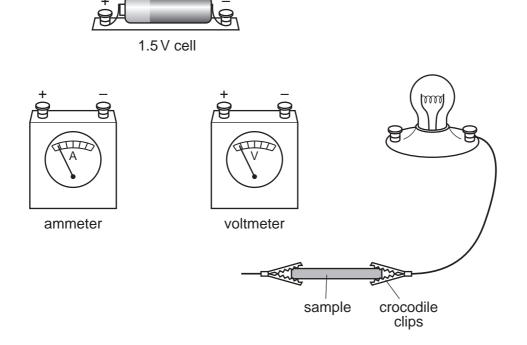


Fig. 3.2

As part of the display, another student will burn a sample of some of the elements in

WANN, PAPAC CAMBridge, COM (c) Choose, from the list of symbols in Fig. 3.1, a solid element that will burn when it is heated in air. Before choosing, make sure that you can answer parts (i) to (v) about this reaction and its products. (i) Name the element that you have chosen [1] (ii) State the colour of the flame when the element burns. If there is no colour, write "white". (iii) Write the name of the product of burning the element in air. Give its physical state at room temperature and pressure. name physical state [1] (iv) Litmus solution is added to the product you have named in (iii). What is the colour of the litmus solution now? [1] (v) The student will wear a laboratory coat and goggles. Suggest one other safety precaution that the student should observe when burning the element, with a reason. safety precaution reason

WWW. Papa Cambridge.com Yeast cells grow in a liquid medium using the sugar as an energy source. As they g yeast cells use enzymes to release energy from the sugar during respiration. Cal dioxide is produced as a waste product. The rate of production of this gas gives indication of the activity of the yeast.

A student did an experiment to investigate how the change of temperature affected the activity of yeast. The apparatus is shown in Fig. 4.1.

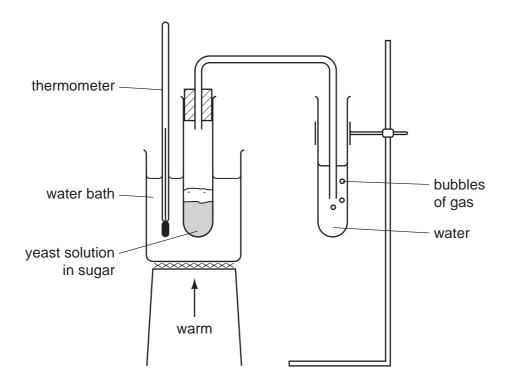


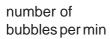
Fig. 4.1.

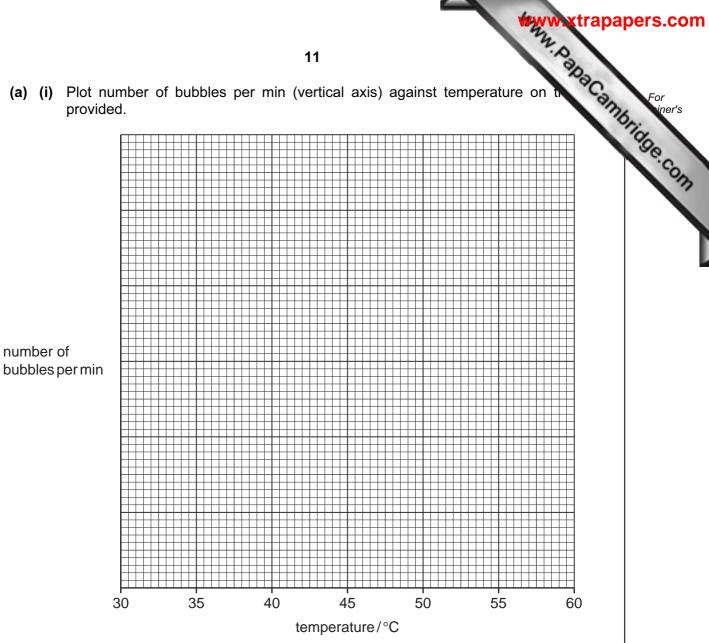
The student slowly warmed the water bath to the correct temperature, then counted the number of bubbles produced in one minute. The results are shown in Fig. 4.2.

temperature/°C	number of bubbles per minute
30	19
35	37
40	51
45	54
50	51
55	46
60	16

Fig. 4.2.







(ii)	Explain as fully as possible the change in activity of the yeast between 30 $^{\circ}\text{C}$ and 45 $^{\circ}\text{C},$
	above 45 °C.
	[4]

(b)	Draw and label a modification to the apparatus that would enable the voltages produced to be measured more accurately.	
	[2]	
(c)	Yeast cells can use different sugars as an energy source. Using the same apparatus, how could the student compare the activity of yeast using glucose with the activity of the yeast using sucrose used in the first experiment?	
	[3]	

BLANK PAGE

5 The teacher gives a student a steel spring. He wants the student to find out whether the extension of the spring is directly proportional to the applied force.

The student sets up the apparatus as shown in Fig. 5.1.

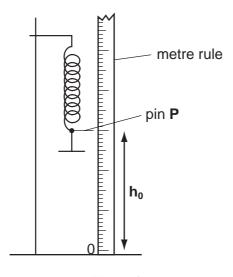


Fig. 5.1

The student sets up the apparatus as shown in Fig. 5.1.

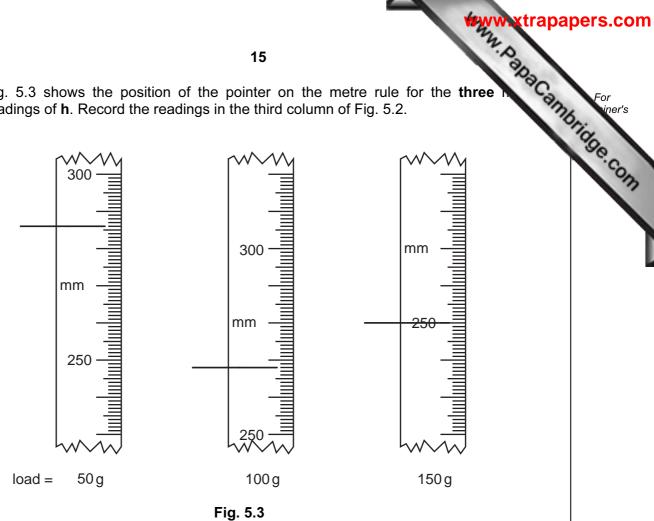
- He attaches a weight hanger to the spring.
- He fixes a pin, **P**, to the lower end of the spring so that the pin acts as a pointer.
- He fixes a metre rule next to the spring.
- He notes the position of pin **P** with no weight added.
- Then he adds weights to the spring, each time noting the reading of the pointer, pin **P**, in Fig. 5.2.

total mass added/g	force/N	pointer reading h /mm	total increase in length (extension) (h ₀ - h) /mm
0	0	$h_0 = 304$	0
50	0.5		
100			
150			
200		230	74


Fig. 5.2

(a) Convert the total mass added in grams to the force exerted in newtons and fill in the second column in Fig. 5.2. [1]

(b) Fig. 5.3 shows the position of the pointer on the metre rule for the three readings of **h**. Record the readings in the third column of Fig. 5.2.



(c) Calculate the total increase in length of the spring for each mass and complete the fourth column of Fig. 5.2. [1]



[3]

(e) Use your graph to find the extension produced by a force of 0.8 N. Show how you do this on the graph.

extension =

[1]

(f) The student suggested that if larger masses were used, the graph would no straight line because the spring might become over-stretched.

On the axes in Fig. 5.4, draw a line to show the result he can expect if larger masses are used.



Fig. 5.4

[1]

- The teacher gives each student three solutions labelled A, B and C. He tells them is solutions are calcium hydroxide, sodium carbonate and dilute sulphuric acid. students must test the solutions to identify A, B and C and give them their correct names.
 - (a) They add a small piece of magnesium ribbon to samples of each solution. Fig. 6.1 shows the results.

addition of magnesium ribbon to						
solution A	solution C					
no reaction	bubbles of gas	no reaction				

Fig. 6.1

(i)	Suggest the name of the gas given off by solution B .	
		[1]
(ii)	Name solution B .	
		[1]

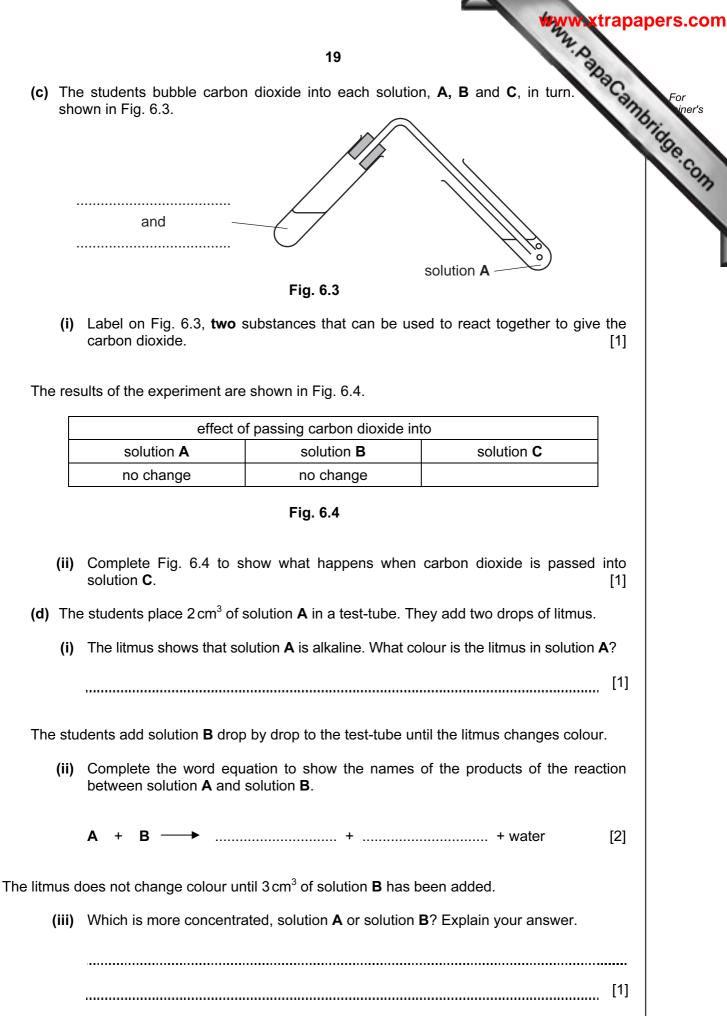
(b) The students place about 2 cm³ of solutions **A, B** and **C** in separate test-tubes. They add equal volumes of aqueous copper sulphate to each tube. Fig. 6.2 shows the results of two of the tests.

addition of aqueous copper sulphate to			
solution A	solution B	solution C	
blue precipitate formed		small amount of blue precipitate formed	

Fig. 6.2

(i)	Complete Fig. 6.2 to show what is observed when aqueous copper sulpha added to solution B .	te is [1]
(ii)	Suggest the name of the blue precipitate formed by solution A .	
		[1

For iner's



20

BLANK PAGE

Permission to reproduce items where third-party owned material protected by copyright is included has been sought and cleared where possible. Every reasonable effort has been made by the publisher (UCLES) to trace copyright holders, but if any items requiring clearance have unwittingly been included, the publisher will be pleased to make amends at the earliest possible opportunity.