
Cambridge IGCSE[™]

COMBINED SCIENCE 0653/52

Paper 5 Practical Test February/March 2021

CONFIDENTIAL INSTRUCTIONS



This document gives details of how to prepare for and administer the practical exam.

The information in this document and the identity of any materials supplied by Cambridge International are confidential and must NOT reach candidates either directly or indirectly.

The supervisor must complete the report at the end of this document and return it with the scripts.

INSTRUCTIONS

 If you have any queries regarding these confidential instructions, contact Cambridge International stating the centre number, the syllabus and component number and the nature of the query.
 email info@cambridgeinternational.org

phone +44 1223 553554

General information about practical exams

Centres must follow the guidance on science practical exams given in the Cambridge Handbook.

Safety

Supervisors must follow national and local regulations relating to safety and first aid.

Only those procedures described in the question paper should be attempted.

Supervisors must inform candidates that materials and apparatus used in the exam should be treated with caution. Suitable eye protection should be used where necessary.

The following hazard codes are used in these confidential instructions, where relevant:

C corrosive
 HH health hazard
 F flammable
 MH moderate hazard
 T acutely toxic
 O oxidising

N hazardous to the aquatic environment

Hazard data sheets relating to substances used in this exam should be available from your chemical supplier.

Before the exam

- The packets containing the question papers must **not** be opened before the exam.
- It is assumed that standard school laboratory facilities, as indicated in the *Guide to Planning Practical Science*, will be available.
- Spare materials and apparatus for the tasks set must be available for candidates, if required.

During the exam

- It must be made clear to candidates at the start of the exam that they may request spare materials and apparatus for the tasks set.
- Where specified, the supervisor must perform the experiments and record the results as instructed.
 This must be done out of sight of the candidates, using the same materials and apparatus as the candidates.
- Any assistance provided to candidates must be recorded in the supervisor's report.
- If any materials or apparatus need to be replaced, for example, in the event of breakage or loss, this must be recorded in the supervisor's report.

After the exam

- The supervisor must complete a report for each practical session held and each laboratory used.
- Each packet of scripts returned to Cambridge International must contain the following items:
 - the scripts of the candidates specified on the bar code label provided
 - the supervisor's results relevant to these candidates
 - the supervisor's reports relevant to these candidates
 - seating plans for each practical session, referring to each candidate by candidate number
 - the attendance register.

Specific information for this practical exam

During the exam, the supervisor (**NOT** the invigilator) must do the experiments in Questions 1, 2 and 4 and record the results on a spare copy of the question paper, clearly labelled 'supervisor's results'.

Apparatus and chemicals for Question 1

Each candidate will require the following materials and apparatus.

- 100 cm³ of 10% yeast suspension in a beaker labelled **Y** (see note 1)
- 50 cm³ of boiled 10% yeast suspension in a beaker labelled **Z** (see note 2)
- 10 cm³ of 5% glucose solution labelled 5% glucose solution
- 10 cm³ of distilled water in a small beaker labelled **distilled water**
- three test-tubes, approximately 125 mm x 16 mm and a means to support them
- three large test-tubes (boiling tubes), approximately 150 mm × 25 mm and a means to support them (see note 3)
- two 5 cm³ syringes
- 250 cm³ beaker labelled water-bath
- access to hot and cold water sufficient to maintain a temperature of 40°C in the water-bath
- thermometer, -10°C to 110°C with 1°C graduations
- glass (stirring) rod
- means of labelling test-tubes, e.g. permanent marker pen
- stop-clock
- a ruler for measuring the height of the liquid

Notes

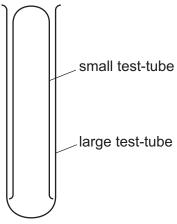
Yeast suspension Y.

To make up a yeast suspension add 10g dried baker's yeast to 100 cm³ distilled water at approximately 35 °C to 40 °C. Mix well. This should be prepared shortly before the exam.

2. Boiled yeast suspension Z.

To make the boiled yeast suspension, place a 10% yeast suspension in a beaker and bring to the boil. Stir well and cool to room temperature.

3. The small test-tube should be able to fit upside down inside the large test-tube as shown:



Apparatus and chemicals for Question 2

Each candidate will require the following materials and apparatus.

- two test-tubes (approximately 125 mm × 16 mm) and a means to support them
- 100 cm³ glass or plastic beaker
- two dropping pipettes (see note 1)
- filter funnel
- filter paper
- glass (stirring) rod
- 100 or 250 cm³ conical flask
- two 10 cm³ measuring cylinders

[C][N]

- 20 cm³ of 0.5 mol dm⁻³ copper(II) sulfate labelled aqueous copper(II) sulfate
- 10 cm³ of 0.5 mol dm⁻³ barium nitrate labelled **aqueous barium nitrate**

[MH][N]

- 10 cm³ of 1.0 mol dm⁻³ ammonia labelled **aqueous ammonia**
- 5 cm³ of 0.1 mol dm⁻³ potassium iodide labelled aqueous potassium iodide
- 10 cm³ of 1.0 mol dm⁻³ sodium thiosulfate labelled aqueous sodium thiosulfate
- access to distilled water or deionised water
- paper towels

Notes

1. There should be a dropping pipette available for the aqueous ammonia and another dropping pipette for the aqueous sodium thiosulfate.

0653/52/CI/F/M/21

Apparatus and chemicals for Question 3

No apparatus or chemicals are required for this question.

Apparatus and chemicals for Question 4

Each candidate will require the following materials and apparatus.

- large test-tube (boiling tube) approximately 150 mm × 25 mm
- 500 cm³ beaker (see note 1)
- two retort stands, each with a clamp and boss (see note 1)
- two stirring thermometers, -10 to 110 °C with 1.0 °C graduations (see note 1)
- supply of hot water (see notes 2 and 3)
- approximately 300 cm³ of water at room temperature
- stop-watch or sight of a clock which reads to the nearest whole second
- glass (stirring) rod

Notes

1. One thermometer should be fitted vertically in one of the clamps, ensuring that the scale is visible. The large test-tube should be clamped in the other clamp and placed in the beaker as shown in Fig. 4.1.

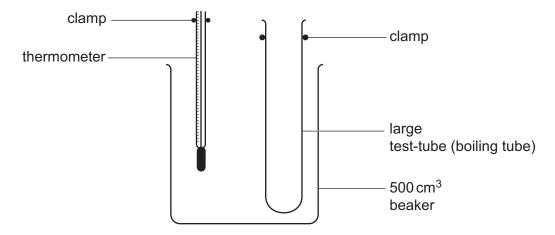


Fig. 4.1

- 2. Each candidate will require approximately 50 cm³ of hot water. The hot water should be supplied and maintained at a temperature of approximately 80 °C.
- 3. Candidates should be warned of the dangers of burns or scalds when using very hot water.

6

BLANK PAGE

Permission to reproduce items where third-party owned material protected by copyright is included has been sought and cleared where possible. Every reasonable effort has been made by the publisher (UCLES) to trace copyright holders, but if any items requiring clearance have unwittingly been included, the publisher will be pleased to make amends at the earliest possible opportunity.

To avoid the issue of disclosure of answer-related information to candidates, all copyright acknowledgements are reproduced online in the Cambridge Assessment International Education Copyright Acknowledgements Booklet. This is produced for each series of examinations and is freely available to download at www.cambridgeinternational.org after the live examination series.

Cambridge Assessment International Education is part of the Cambridge Assessment Group. Cambridge Assessment is the brand name of the University of Cambridge Local Examinations Syndicate (UCLES), which itself is a department of the University of Cambridge.

© UCLES 2021

7

Supervisor's report

| Syllabus and component number | | | / | | | | |
|-------------------------------|------|------|---|------|------|------|--|
| Centre number | | | | | | | |
| Centre name | | | | | | | |
| Time of the practical session | | | | | | | |
| Laboratory name/number | | | | | | | |

Give details of any difficulties experienced by the centre or by candidates (include the relevant candidate names and candidate numbers).

You must include:

- any difficulties experienced by the centre in the preparation of materials
- any difficulties experienced by candidates, e.g. due to faulty materials or apparatus
- any specific assistance given to candidates.

Declaration

- 1 Each packet that I am returning to Cambridge International contains all of the following items:
 - the scripts of the candidates specified on the bar code label provided
 - the supervisor's results relevant to these candidates
 - the supervisor's reports relevant to these candidates
 - seating plans for each practical session, referring to each candidate by candidate number
 - the attendance register.
- 2 Where the practical exam has taken place in more than one practical session, I have clearly labelled the supervisor's results, supervisor's reports and seating plans with the time and laboratory name/number for each practical session.
- 3 I have included details of difficulties relating to each practical session experienced by the centre or by candidates.
- 4 I have reported any other adverse circumstances affecting candidates, e.g. illness, bereavement or temporary injury, directly to Cambridge International on a *special consideration form*.

| Signed | (su) | pervisor) |
|--------------------------|------|-----------|
| Name (in block capitals) | | |

© UCLES 2021 0653/52/CI/F/M/21